



Custom Parts for Metric Motorcycles

24HR Order Desk Toll Free Phone: 800 498 4711 **24HR Order Desk Toll Free Fax**: 800 498 4712

SIZE Does Matter

Introducing Britt Signature Series METRIC Fenders


- All Steel Construction
- Simple Bolt-On Installation
- Allows For Total Custom Styling
- Made To Fit 240 Rear Tires And Up
- Available Exclusively From KUSTOMWERKS & BRITT MOTORSPORTS















Custom Parts For The Metric Market

To Place An Order, Or To Become An Approved Kustomwerks Dealer, Call 1.800.498.47711 or Fax 1.800.498.4712

www.kustomwerks.com



Table of Contents

A Word From The President	Page 2 - 3
Terms & Conditions	Page 4 - 5
A-Z Index	Page 6 - 7
Custom Metric Parts	Page 8 - 127
Honda Goldwing Parts	Page 128 - 136
Part # / Page # Reference	Page 137 - 142
Conversion Chart	Page 143











Hours: Monday thru Friday 8:30 A.M. to 6:30 P.M. E.S.T.

24 Hour Order Desk Toll Free Phone: **800 498 4711** 24 Hour Order Desk Toll Free Fax: **800 498 4712**

Email Address: sales@kustomwerks.com

General Inquires Phone: 336 996 8690

General Fax: 336 996 8691

Kustomwerks Inc. 1200 South Park Drive Kernersville

NC 27284



A Word from the President

This catalog marks the 2nd annual KUSTOMWERKS METRIC CATALOG.

We have continued to add new products to this catalog, and we have additional new products in the pipeline that will be introduced in the coming year.

2007 has proven to be a challenging year for the entire industry. The Dealers that seem to be doing the best are Dealers that are doing something exciting or different to keep their customers interested in what's going on. METRIC CUSTOMS are continuing to gain acceptance and are a good way of generating interest at your shop.

KUSTOMWERKS is proud to introduce the SCOTT BRITT SIGNATURE SERIES of custom fenders with this catalog. These are the same parts used in the construction of the BRITT SIGNATURE SERIES Motorcycles. These parts can dramatically change the appearance of the Yamaha and Kawasaki models that they are designed to fit. We are providing parts that anyone with hand tools can use to modify the look of their bike. Our roll of providing Dealers with bolt-on custom pieces is unique in that up until now, these parts would normally have to be custom pieces – hand made. These parts will help open up this market to consumers that previously were not able to get the custom parts made.

The Metric Custom business is growing. Dealers that are looking for something new and different need to get on board to help build the size of this market and to add a new profit center to your business.

If you haven't tried KUSTOMWERKS yet, fill out your DEALER Application, get signed up and find out what KUSTOMWERKS has to offer your Dealership.

President

Kustomwerks, INC.

Don Hannon





New modern office and warehouse facilities. Conveniently located in the Piedmont Triad area of NC close to several LTL carrier hubs.



Twelve dock high doors for rapid loading and unloading of parts.





Substantial inventory with all the right tools to process your order on a "shipped the same day" basis. The latest packing equipment is used to insure safe delivery of your parts.

Terms & Conditions



WARNING

Serious injury could occur from the improper installation, the alteration of a part, or improper maintenance to a motorcycle. The installer must exercise good judgment in the installation, alteration, part fitment, and maintenance of a motorcycle. *Kustomwerks* has no control over the judgment of installers and assumes no liability for the failure of others to use good judgment.

IMPORTANT NOTICE

We are not affiliated with any Motorcycle Manufacturing Company. *No products in our catalog are made by, or with the permission of any Motorcycle Manufacturing Company.* All words used in this catalog referring to any motorcycle manufacturer, models or motorcycle, or part numbers are intended for use as reference only. Although our parts are not original equipment, our intention is to provide quality parts that meet or exceed O.E.M. specifications. Model names of motorcycles are used as a reference only. We provide parts that can be used on a Metric motorcycle.

PRICING

The Dealer must determine their selling price. We list suggested retail pricing but it is intended to be used as a guide only. Dealer pricing is subject to change without written notification. All prices in our price list are current at time of publication but are subject to change as we incur price increases from our Vendors. We will quote current prices to telephone inquiries whenever requested. All Dealer prices indicated are F.O.B. Kernersville, NC.

TERMS OF BUSINESS

Standard terms are C.O.D. - cash, money order or certified check. C.O.D - Company Check is a credit privilege. We will accept checks from dealers whose financial histories justify this credit privilege. Once you submit a credit application we will check with your credit references and your bank, and advise you of our decision if we are able to accept your company checks. If a C.O.D. shipment is not accepted, the customer is liable for transportation costs and a 25% restocking charge will be added to a future order. A 50% deposit may be required on all future orders. If your bank returns a check to us unpaid / N.S.F. your account will revert to CASH ONLY. We sell only to licensed motorcycle businesses, WE DO NOT SELL RETAIL.

OPEN ACCOUNT TERMS

Open Account terms will be extended as a courtesy to select well-rated companies. *Open account terms are NET 10 Days Receipt of Invoice. Your account will be delinquent 30 days from Invoice date.* Delinquent accounts will have their orders held until the account is current and may revert to C.O.D. - Company check or CASH.

CREDIT CARD PAYMENT

KUSTOMWERKS accepts MASTERCARD, DISCOVER, VISA, and AMERICAN EXPRESS. If your credit card is declined, we will ship the order according to your normal payment terms.

HOURS OF BUSINESS

The order desk is open to receive telephone orders Monday thru Friday 9:00 A.M. to 6:00 P.M. E.S.T. We have an answering machine to take orders during the hours our order desk is closed. We have a toll-free order FAX number that is available Nationwide in the U.S.A. Please have part numbers, descriptions, and quantities ready when you call.



WARRANTY

KUSTOMWERKS, INC. makes no warranty of the parts that are distributed by us, expressed or implied, including, without limitation, any warranties of merchantability and fitness for a particular purpose. If the manufacturer has a warranty, it will be included with the product. Warranty's on Killer Watts Batteries are limited to 6 months from the dealers invoiced purchase date. Batteries accepted for warranty will be on a replacement basis only, no credit will be issued for a defective battery.

BACK ORDERS

Items not in stock when ordered will be back ordered and marked B.O. on your invoice. We **DO NOT** ship back ordered items automatically, but will notify you when they come in up to 30 days after date of invoice. After 30 days, if the item is still needed, please reorder.

SHIPPING OF ORDERS

Dealer orders will be shipped by United Parcel Service or FedEx ground. Items too large for UPS or FedEx will be sent by motor freight. Any refused shipment will be restocked with a 25% restocking charge plus all outbound and inbound freight costs.

PREPAID FREIGHT

Orders over \$395.00 shipped, not including C.O.D. fees, transportation costs, and insurance fees, will be shipped on a prepaid basis within the continental United States. We do not pay C.O.D. or insurance fees.

FREIGHT DAMAGED MERCHANDISE

All merchandise is packed and in good condition at the time of shipment. Title to the merchandise passes to the customer on delivery to the common carrier. Any damage claim must be filed with the carrier at the time of delivery, not with Kustomwerks. Parcels must be signed for as "damaged" at the time of accepting the shipment.

RETURNS

After 30 days there will be a restocking fee, there are no returns after 90 days.

A"Return Merchandise Authorization Number" must be obtained prior to returning merchandise to Kustomwerks. The RMA number must appear on the box of your return. Merchandise returned for credit must be in "NEW" condition. Returns must be sent prepaid. All returns are subject to inspection to receive credit. Items, which are not in the condition indicated on the RMA, will be returned at the dealer's expense. Any serialized part that has a Manufacturer's Statement of Origin (MSO) issued for the part must be returned with the MSO or credit will not be issued. Reimbursement for approved returns will be in the form of merchandise credit only. Cash or checks will not be issued. Items returned on an RMA will not be eligible for reimbursement of labor or paint costs. Electrical parts that have been installed and run will not be accepted for return unless it is covered by the manufacturer.

MANUFACTURER'S STATEMENTS OF ORIGIN

For items in shipments requiring an MSO, the MSO document is sent via Parcel Post / Certified Mail following the shipment and full payment of the item(s). The MSO document will be shipped in an envelope stating "MSO ENCLOSED". A \$50.00 processing fee is charged for all replacement or duplicate MSO's.

CATALOG LISTINGS

We have tried to confirm where possible the contents and specifications of this catalog. We assume no liability for any errors in specifications, part numbers or model applications. We reserve the right to change specifications, product descriptions, model applications and pricing at any time without notice or further obligation. ©Copyright 2003-2008 by Kustomwerks Inc. All rights reserved. No part of this catalog may be reproduced, transmitted, or stored by any electronic or mechanical means without express prior written permission from Kustomwerks Inc.

Index Page



Α	Page #
Air Cleaner Covers	14
Air Cleaner Kits	12 & 13
Air Filters	14 & 19
Assembly Lubricant	11
Axle Caps	24 & 25

В	Page #
Banjo Bolt Covers	25
Banjo Bolts & Seals	89
Batteries	118 thru 120
Battery LED Gauge	121
Battery Straps	120
Belts	33
Brake Bleeder Screw Cover	85
Brake Caliper Covers	85
Brake Component Dress Up Kit	85
Brake Fluid	86
Brake Hose	86 & 88
Brake Hose Clamp	86 & 89
Brake Hose Fittings	87 & 88
Brake Line Accent Covers	85
Brake Pedal Pad	93, 94 & 132
Brake Pulsating Light Controler	134
Brake Rotor Covers	129
Brake Tee's	86
Bungee Cords	127

C	Page #
Cable Clamps	75
Cable Guides	50
Chain Lubricant	11
Chains	32
Choke Knob Cover	21
Clutch Housing Cover	21
Clutch Perch Cover	75
Coil Brackets	122
Coils	122
Cruisepeg Mounts	94 & 95

E	Page #
Engine Case Covers	21
Engine Covers	20
Engine Cylinder Base Covers	21
Engine Oil	8 thru 10
Engine Valve Covers	131
Exhaust Baffles	15
Exhaust Clamps	17
Exhaust Flexible Cover	17
Exhaust Heat Shields	17
Exhaust Insulating Wrap	16
Exhaust Insulating Wrap Coating	17
Exhaust Trims	136
Exhausts Pipes & Mufflers	15

F	Page #
Fairing Trims	130
Fender Braces	69
Fender Mountings	70
Fender Spacers	54 & 70
Fender Trims	130
Fenders	54 thru 69
Floor Board Mounts	96
Floor Boards & Covers	90, 91 & 132
Foot Peg Mountings	95 & 96
Foot Peg Rubbers	93
Foot Pegs	91 thru 95 & 132
Fork Oil	10
Fork Seals	31
Fork Tube Assemblies	27 thru 30
Fork Tubes	30& 31
Forward Controls	89
Frame Covers	22, 23 & 131
Frame Neck Covers	24
Front Axles	27 & 28
Front Pulley Cover	20
Fuel Filters	14 & 44
Fuel Hose & Ends	44

G	Page #
Gas Caps	41 & 42
Gas Tank Bungs	44
Gas Tank Rear Trim	44
Gas Tank Repair Kit	45
Gas Tank Tab Cover	24
Gas Tanks	34 thru 41
Gear Oil	10
Goggles	127
Goldwing Parts	128 thru 136
Grease	11
Grips	71 thru 73 & 133

	Page #
Handlebar Grips	71 thru 73 & 133
Handlebar Levers	133
Handlebar Risers	133
Harness Controller	46
Headlight Buckets	98, 99 & 102
Headlight lens	101
Headlight Mountings	97 thru 99
Headlight Visors	99
Headlights	97 & 100
Horns	116
Hub Covers	116
Hypercharger Butterflies	18 & 19
Hypercharger Trap Door	18 & 19
Hyperchargers	18 & 19

Index Page



П	
Long Control on	Page #
Ignition Switches Ignition Leads	115 121
Inspection Sticker Plate	31
moposion ottoker riate	01
K	Page #
Kickstands	raye # 25
Kickstand Springs	25
	Page #
LED Bulbs	47
License Plate Backing Plates	108
License Plate Holders with Tail lights	108 thru 114
Light Bulbs	106
Lubricants	8 thru 10
Luggage Rack	136
N/A	
IVI	Page #
Marker Light Mounting Kit	105
Marker Lights	104 & 105
Master Cylinder Covers	74 & 75
Mirror Clamps & Extensions	83 & 84
Mirrors	76 thru 84
U	Page #
Oil Filler Cane	Page #
Oil Filler Caps	51
Oil Fittings	51 52 & 53
•	51 52 & 53 53
Oil Fittings Oil Lines & Ends	51 52 & 53
Oil Fittings Oil Lines & Ends Oil Tank Rubber Mounts	51 52 & 53 53 51
Oil Fittings Oil Lines & Ends Oil Tank Rubber Mounts	51 52 & 53 53 51 51
Oil Fittings Oil Lines & Ends Oil Tank Rubber Mounts Oil Tanks	51 52 & 53 53 51 51 Page #
Oil Fittings Oil Lines & Ends Oil Tank Rubber Mounts Oil Tanks Petcocks	51 52 & 53 53 51 51 7
Oil Fittings Oil Lines & Ends Oil Tank Rubber Mounts Oil Tanks Petcocks Pivot Covers	51 52 & 53 53 51 51 51 Page # 43 132
Oil Fittings Oil Lines & Ends Oil Tank Rubber Mounts Oil Tanks Petcocks	51 52 & 53 53 51 51 7
Oil Fittings Oil Lines & Ends Oil Tank Rubber Mounts Oil Tanks Petcocks Pivot Covers	51 52 & 53 53 51 51 51 Page # 43 132 20
Oil Fittings Oil Lines & Ends Oil Tank Rubber Mounts Oil Tanks Petcocks Pivot Covers Push Rod Covers	51 52 & 53 53 51 51 51 Page #
Oil Fittings Oil Lines & Ends Oil Tank Rubber Mounts Oil Tanks Petcocks Pivot Covers	51 52 & 53 53 51 51 51 Page # 43 132 20
Oil Fittings Oil Lines & Ends Oil Tank Rubber Mounts Oil Tanks Petcocks Pivot Covers Push Rod Covers Radiator Trims	51 52 & 53 53 51 51 51 Page # 43 132 20 Page #
Oil Fittings Oil Lines & Ends Oil Tank Rubber Mounts Oil Tanks Petcocks Pivot Covers Push Rod Covers Radiator Trims Reflector Covers	51 52 & 53 53 51 51 51 Page # 43 132 20 Page #
Oil Fittings Oil Lines & Ends Oil Tank Rubber Mounts Oil Tanks Petcocks Pivot Covers Push Rod Covers Radiator Trims Reflector Covers Regulator Cover	51 52 & 53 53 51 51 51 Page # 43 132 20 Page #
Oil Fittings Oil Lines & Ends Oil Tank Rubber Mounts Oil Tanks Petcocks Pivot Covers Push Rod Covers Radiator Trims Reflector Covers Regulator Cover	51 52 & 53 53 51 51 51 Page # 43 132 20 Page # 22 22 116
Oil Fittings Oil Lines & Ends Oil Tank Rubber Mounts Oil Tanks Petcocks Pivot Covers Push Rod Covers Radiator Trims Reflector Covers Regulator Cover	51 52 & 53 53 51 51 51 Page # 43 132 20 Page # 22 22 116 105
Oil Fittings Oil Lines & Ends Oil Tank Rubber Mounts Oil Tanks Petcocks Pivot Covers Push Rod Covers Radiator Trims Reflector Covers Regulator Cover Run Turn Brake Controllers	51 52 & 53 53 51 51 51 Page # 43 132 20 Page # 22 22 116 105
Oil Fittings Oil Lines & Ends Oil Tank Rubber Mounts Oil Tanks Petcocks Pivot Covers Push Rod Covers Radiator Trims Reflector Covers Regulator Cover Run Turn Brake Controllers Saddlebag Trims Seat Brackets Seat Mounting Kit	51 52 & 53 53 51 51 51 Page # 43 132 20 Page # 22 22 116 105 Page # 134 & 135 126 125
Oil Fittings Oil Lines & Ends Oil Tank Rubber Mounts Oil Tanks Petcocks Pivot Covers Push Rod Covers Radiator Trims Reflector Covers Regulator Cover Run Turn Brake Controllers Saddlebag Trims Seat Brackets Seat Mounting Kit Seat Pillion Pads	51 52 & 53 53 51 51 51 Page # 43 132 20 Page # 22 22 116 105 Page # 134 & 135 126 125 124 & 125
Oil Fittings Oil Lines & Ends Oil Tank Rubber Mounts Oil Tanks Petcocks Pivot Covers Push Rod Covers Radiator Trims Reflector Covers Regulator Cover Run Turn Brake Controllers Saddlebag Trims Seat Brackets Seat Mounting Kit	51 52 & 53 53 51 51 51 Page # 43 132 20 Page # 22 22 116 105 Page # 134 & 135 126 125

Seats	124 & 125
Shaft Drive Cover	23
Shift Peg Covers	92 thru 94
Shifter Pivot Cover	23
Shock Top Cover - Rear	23
Sissy Bars	69
Spark Plug Covers	20
Spark Plugs	123
Speedo Cable Ferrule Cover	25
Speedo Mounting Kits	46 & 47
Speedo Pickups	46
Speedos	50
Spotlight Lens	103
Spotlight Mounting Brackets	102
Spotlights	102
Swingarm Covers	23
Switch Housings	74
Switch Housings	75
Switches	115

Т	Page #
Tachometers	48 thru 50
Tail Light Brackets	108
Tail Light Grills	106
Tail Lights	107 & 108
Tappet Block Covers	20
Throttle Boss	73
Tie Downs	127
Timing Chain Cover Sets	131
Trailer Hitch	136
Transmission Covers	22
Triple Tree Covers	31
Turn Signals	104

W	Page #
Wheel Alignment Tool	127
Wheel Bearing Grease	11
Wheel Hub Covers	24
Wheel Spoke Covers	129
Wiring Harness Controller	46
•	120





Spectro oil the choice of champions!

When you're running at these speeds, you only use the best.

John Flood Orient Express 60" Hayabusa Pro Sportbike Englishtown Raceway Park - 8.014 at 180 mph



Spectro oil a proud sponser of the Orient Express racing team and John Flood

Spectro Platinum 4 Full Synthetic Engine Lubricant



32006 SOLD IN CASE OF 12 x 1 LITER BOTTLES

15w 50 for all four-stroke motorcycles where a full synthetic, high performance oil is desired.

Spectro Platinum 4 Premium full synthetic motorcycle engine lubricant is a blend of PAO Group IV synthetic base oils made with our new Spectra-Syn technology using the very latest technology A.P.I. SL & CG additive package fortified with additional anti-wear and anti-foam additives to provide smooth shifting characteristics in motorcycles with transmissions that share the engine lubricant. Since Spectro Platinum Full Synthetic uses no V.I. improvers, there is virtually no viscosity breakdown in a motorcycle gearbox environment.

Spectro Platinum 4 Full Synthetic is the ideal choice for all four-stroke motorcycles where a full synthetic, high performance oil is desired for touring, competition, and off-road use. Observe manufacturers' recommendations for viscosity and change intervals. Recommended for use wherever an A.P.I., SF, SG, SH, SL or JASO MA oil is specified.

- Exceeds all known motorcycle manufacturers' warranty requirements including the JASO MA standard as well as petroleum industry standards A.P.I SF, SG, SH, SL (A.P.I. SG approved)
- Highest shear stability index
- For all four-stroke motorcycles

Spectro Platinum 4 Full Synthetic Engine Lubricant



32003

SOLD IN CASE OF 12 x 1 LITER BOTTLES

10w 50 for all four-stroke motorcycles where a full synthetic, high performance oil is desired.

Spectro Platinum 4 Premium full synthetic motorcycle engine lubricant is a blend of PAO Group IV synthetic base oils made with our new Spectra-Syn technology using the very latest technology A.P.I. SL & CG additive package fortified with additional anti-wear and anti-foam additives to provide smooth shifting characteristics in motorcycles with transmissions that share the engine lubricant. Since Spectro Platinum Full Synthetic uses no V.I. improvers, there is virtually no viscosity breakdown in a motorcycle gearbox environment.

Spectro Platinum 4 Full Synthetic is the ideal choice for all four-stroke motorcycles where a full synthetic, high performance oil is desired for touring, competition, and off-road use. Observe manufacturers' recommendations for viscosity and change intervals. Recommended for use wherever an A.P.I., SF, SG, SH, SL or JASO MA oil is specified.

- Exceeds all known motorcycle manufacturers' warranty requirements including the JASO MA standard as well as petroleum industry standards A.P.I SF, SG, SH, SL (A.P.I. SG approved)
- ♦ Highest shear stability index
- ◆ For all four-stroke motorcycles

Spectro Platinum 4 Full Synthetic Engine Lubricant



32023

SOLD IN CASE OF 12 x 1 LITER BOTTLES

5w 40 for all four-stroke motorcycles where a full synthetic, high performance oil is desired.

Spectro Platinum 4 Premium full synthetic motorcycle engine lubricant is a blend of PAO Group IV synthetic base oils made with our new Spectra-Syn technology using the very latest technology A.P.I. SL & CG additive package fortified with additional anti-wear and anti-foam additives to provide smooth shifting characteristics in motorcycles with transmissions that share the engine lubricant. Since Spectro Platinum Full Synthetic uses no V.I. improvers, there is virtually no viscosity breakdown in a motorcycle gearbox environment.

Spectro Platinum 4 Full Synthetic is the ideal choice for all four-stroke motorcycles where a full synthetic, high performance oil is desired for touring, competition, and off-road use. Observe manufacturers' recommendations for viscosity and change intervals. Recommended for use wherever an A.P.I., SF, SG, SH, SL or JASO MA oil is specified.

- Exceeds all known motorcycle manufacturers' warranty requirements including the JASO MA standard as well as petroleum industry standards A.P.I SF, SG, SH, SL (A.P.I. SG approved)
- Highest shear stability index
- For all four-stroke motorcycles



Spectro Golden 4 Premium Synthetic Engine Lubricant



32022

SOLD IN CASE OF 12 x 1 LITER BOTTLES

10w 40 for all four-stroke motorcycles for touring, competition or off-road use. In touring conditions where extra loads from sidecar, trailer or luggage exist.

Spectro Golden 4 is a premium synthetic / petroleum blend motor oil that incorporates the very latest A.P.I SL additive technology: then, is further fortified with additional anti-wear, antishear, anti-rust and anti-foam additives to provide smooth shifting and reduced wear in motorcycle engines with transmissions that share the engine lubricant. Spectro Golden 4 is a blend of the highest quality petroleum base oils and complex Group IV PAO synthetics made with Spectra-Syn technology that achieves the best characteristics of both compounds.

Spectro Golden 4 is the ideal choice for all four-stroke motorcycles for touring, competition or off-road use. In touring conditions where extra loads from sidecar, trailer or luggage exist, Spectro Golden will help reduce consumption and noise. Added benefits are increased protection for touring motorcycles where higher mileage service intervals are recommended.

- Exceeds all known motorcycle manufacturers' warranty requirements including the JASO MA standard as well as petroleum industry standards A.P.I SF, SG, SH, SL
- High shear stability index
- ♦ For all four-stroke motorcycles

Spectro Golden 4 Premium Synthetic Honda Engine Lubricant



32026

SOLD IN CASE OF 12 x 1 LITER BOTTLES

10w 30 made for all 2007 Honda four-stroke motorcycles for touring, competition or off-road use. In touring conditions where extra loads from sidecar, trailer or luggage exist.

Spectro Golden 4 is a premium synthetic / petroleum blend motor oil that incorporates the very latest A.P.I SL additive technology: then, is further fortified with additional anti-wear, anti-shear, anti-rust and anti-foam additives to provide smooth shifting and reduced wear in motorcycle engines with transmissions that share the engine lubricant. Spectro Golden 4 is a blend of the highest quality petroleum base oils and complex Group IV PAO synthetics made with Spectra-Syn technology that achieves the best characteristics of both compounds.

Spectro Golden 4 is the ideal choice for all four-stroke motorcycles for touring, competition or off-road use. In touring conditions where extra loads from sidecar, trailer or luggage exist, Spectro Golden will help reduce consumption and noise. Added benefits are increased protection for touring motorcycles where higher mileage service intervals are recommended.

- Exceeds all known motorcycle manufacturers' warranty requirements including the JASO MA standard as well as petroleum industry standards A.P.I SF, SG, SH, SL
- ♦ High shear stability index
- ◆ For all four-stroke motorcycles

Spectro 4 Engine Lubricant



32024

SOLD IN CASE OF 12 x 1 LITER BOTTLES

10w 40 for all four-stroke motorcycles for touring, competition or off-road use. In touring conditions where extra loads from sidecar, trailer or luggage exist.

Spectro 4 is a blend of highly refined, paraffin base oils with the very latest A.P.I. SL technology additive package fortified with additional anti-wear additives to provide smooth shifting characteristics in motorcycles with transmissions that share the engine lubricant. Spectro 4 uses a shear-stable olefin co-polymer viscosity index improver to resist viscosity breakdown in a motorcycle gearbox environment.

Spectro 4 is the ideal choice for all four-stroke motorcycles where an economical, high performance oil is desired for touring, competition, and off-road use. Spectro 4 can be used in any four-stroke gasoline engine, but is manufactured specifically to meet the unique demands of motorcycle engines. Observe manufacturers' recommendations for viscosity and change intervals. Recommended for use wherever an A.P.I., SF, SG, SH, SJ, SL and JASO MA oil is specified.

- Exceeds all known motorcycle manufacturers' warranty requirements including the JASO MA standard as well as petroleum industry standards A.P.I SG, SH, SJ, and SL
- High shear stability index
- For all four-stroke motorcycles





Spectro 4 Honda Engine Lubricant



32025 SOLD IN CASE OF 12 x 1 LITER BOTTLES

10w 30 made for all 2007 Honda four-stroke motorcycles for touring, competition or off-road use. In touring conditions where extra loads from sidecar, trailer or luggage exist.

Spectro 4 is a blend of highly refined, paraffin base oils with the very latest A.P.I. SL technology additive package fortified with additional anti-wear additives to provide smooth shifting characteristics in motorcycles with transmissions that share the engine lubricant. Spectro 4 uses a shear-stable olefin co-polymer viscosity index improver to resist viscosity breakdown in a motorcycle gearbox environment.

Spectro 4 is the ideal choice for all four-stroke motorcycles where an economical, high performance oil is desired for touring, competition, and off-road use. Spectro 4 can be used in any four-stroke gasoline engine, but is manufactured specifically to meet the unique demands of motorcycle engines. Observe manufacturers' recommendations for viscosity and change intervals. Recommended for use wherever an A.P.I., SF, SG, SH, SJ, SL and JASO MA oil is specified.

- Exceeds all known motorcycle manufacturers' warranty requirements including the JASO MA standard as well as petroleum industry standards A.P.I SG, SH, SJ, and SL
- High shear stability index
- ◆ For all four-stroke motorcycles



Spectro Hypoid Gear Lubricant



32013 SOLD IN CASE OF 12 x 1
LITER BOTTLES
80w 90 Hypoid gear lubricant.

Spectro hypoid gear lubricant is formulated with the highest density and highest V.I. petroleum base stocks available. Special EP additives are included to reduce pinion gear wear. This fine product may be used in the final drives and transmissions of all shaft drive motorcycles that do not have a wet clutch.

- Reduces drag, friction losses, wear and extends component life
- Highest lubricity and shear stability
- ♦ A.P.I. GL-5 rated

Spectro Fork Oil



32014 SOLD IN CASE OF 12 x 12 OZ BOTTLES

15w fork oil using Showa, Kayaba and Marzocchi forks.

Spectro fork oils are formulated specifically for both conventional and inverted cartridge style forks. Blended high V.I. petroleum base oils combine with anti-foaming additives and an anti-wear additive system to fight fade and wear due to both heat and aeration.

- "Zero stiction" additive package
- Anti-foaming system

Spectro Heavy Duty Fork Oil



32016 SOLD IN CASE OF 12 x 1
QUART BOTTLES

40w heavy duty fork oil.

32015 SOLD IN CASE OF 12 x 1
QUART BOTTLES

20w type E fork oil.

Spectro heavy duty fork oils deliver superior damping and long lasting lubrication tanks to superior base product combined with anti-foaming, anti-rust and anti-corrosion additives.

- Provides exceptional temperature stability, minimizes fluid leakage, resists fading
- Preserves and conditions your fork seals
- Heavy formula limits front end dive during braking
- Available in : heavy duty and type E



Spectro Waterproof #2 Grease



32012 SOLD EACH - 1lb TUB Spectro special performance lubricant (SPL) EP waterproof #2 grease.

A multi-grade, extreme pressure grease that does not thin out at high temperatures, Spectro SPL provides superior protection in all critical applications. Ideal for use in wheel bearings, steering head bearings, and swingarm pivots.

Spectro Assembly Lubricant



32010 SOLD EACH - 4oz BOTTLE Spectro assembly lubricant.

Recommended for initial scuff and wear protection in re-assembly and repair of two and four cycle engines, as well as motorcycle transmissions. A heavy weight lubricant fortified with anti-scuff polymers. Spectro assembly lubricant can be applied to rings, cam lobes, gear and bearings, it coats and plates them completely, assuring total starting protection. Compatible with all Spectro lubricants and other petroleum based products, assembly lubricant provides anti-rust properties for prolonged storage of engine and transmission parts.

Golden Spectro Total Tac Chain Lubricant



32017 SOLD IN CASE OF 12 x 20 OZ CANS

Total tac chain lubricant.

Golden Spectro total tac chain lube is formulated to provide superior lubrication and protection in the most extreme riding conditions. It utilizes the highest quality polyisbutylene synthetic base oils in combination with tackiness additives to resist wear and protect the chain long after other lubes have disappeared. O-ring safe. Contains Hexane, do not use near an open flame and do not store above 150°F. Does not contain CFC's.

- Provides smoother, quieter operation
- Exceptional resistance to water washout
- ♦ Non-drip, foaming, clear formula
- O-ring safe





Forcewinder Tilt Forward Air Cleaner Kits for Yamaha Roadstar





Yamaha's love to use Force...... Force Motor Products that is. Forcewinder by far the nicest addition in air intake systems available for the Yamaha Roadstar today. Easy to install kit comes complete with billet aluminum intake elbow, mounting hardware, billet show polished carb adapter, hi performance K&N air filter and a black outerwear Dry Charger weather resistant filter sock. Forcewinder claims that the airflow can be increased to such a degree that they strongly recommend the use of the appropriate jet-kit to compensate and recalibrate the carburetor to maximum performance. Available with polished aluminum elbow, black powder coated aluminum elbow, wrinkle black powder coated aluminum elbow.

131109 SOLD AS KIT

Fits Yamaha Roadstar

Forcewinder kit with **polished** billet aluminum intake elbow, carb support bracket, spacers, filter, black dry charger sock, gasket and screws.

131110 SOLD AS KIT

Fits Yamaha Roadstar

Forcewinder kit with **black powder coated** billet aluminum intake elbow, carb support bracket, spacers, filter, black dry charger sock, gasket and screws.

131111 SOLD AS KIT

Fits Yamaha Roadstar

Forcewinder kit with **wrinkle black powder coated** billet aluminum intake elbow, carb support bracket, spacers, filter, black dry charger sock, gasket and screws.

Replacement Parts:

131115 SOLD EACH

Replacement Forcewinder pro billet series filter.

Forcewinder Tilt Forward Air Cleaner Kits for Yamaha Warrior



It's here... the baddest intake for the Yamaha Warrior ever created. Force Motor Products NEW intake for the very awesome Yamaha Warrior features the NEW square port Predator intake for optimum air flow. Cool lookin hot performing the Forcewinder has plenty of options and upgrades to personalize this intake to YOUR machine. Easy to install kit comes complete with a show polished billet aluminum intake box, mounting hardware, hi performance K&N air filter and a black outerwear Dry Charger weather resistant filter sock.

131107 SOLD AS KIT

Fits Yamaha Warrior models from 2002 thru 2007. Forcewinder kit with **polished** billet aluminum Predator intake box, mounting hardware, hi performance K&N air filter and a black outerwear Dry Charger weather resistant filter sock.

Replacement Parts:

131115 SOLD EACH

Replacement Forcewinder pro billet series filter.

Increased leg room, cool lookin and great performing set up's





Forcewinder Tilt Forward Air Cleaner Kits for Honda VTX 1800 FI

Forcewinder Tilt Forward Air Cleaner Kits for Kawasaki 1500 & 1600 Fl Meanstreaks





One of our slickest kits this Forcewinder features our exclusive Predator rectangular intake casting for optimum flow made especially for the dual port EFI's so prevalent on the modern Metric rides. The all billet aluminum Forcewinder intake base features fittings for temp sensors and crankcase venting on the back side. Comes standard with premium K&N air filter that accepts all the very cool and popular Show Off covers. Easy to install kit comes complete with mounting hardware and a black outerwear Dry Charger weather resistant filter sock.

Get one on and get it on !!!

131105 SOLD AS KIT

Fits Honda VTX 1800 fuel injected models. Forcewinder kit with billet aluminum intake base, mounting hardware, premium K&N air filter and a black outerwear Dry Charger weather resistant filter sock.

Replacement Parts:

131115 SOLD EACH

Replacement Forcewinder pro billet series filter.

Forcewinder by far the nicest addition in air intake systems available for the Kawasaki Meanstreak models. Easy to install kit comes complete with billet aluminum intake elbow, mounting hardware, hi performance K&N air filter and a black outerwear Dry Charger weather resistant filter sock.

131106 SOLD AS KIT

Fits Kawasaki 1500 & 1600 fuel injected Meanstreak models from 2002 thru 2007. Forcewinder kit with **polished** billet aluminum support bracket and air intake, mounting hardware, hi performance K&N air filter and a black outerwear Dry Charger weather resistant filter sock.

Replacement Parts:

131115 SOLD EACH

Replacement Forcewinder pro billet series filter.

Increased leg room, cool lookin and great performing set up's

Forcewinder Dress Up Kit



Yamaha's Roadstar Forcewinder dress up kit. Easy to install kit comes complete with billet aluminum idle speed holder, breather pipe holder, crankcase filter and cable ties.

131112 SOLD AS KIT Forcewinder dress up kit.





Forcewinder Show Off Cover



Dress up your Forcewinder air filter with our Bad to the Bone Design chrome horizontal skull with cross bones

131113 SOLD EACH

Chrome horizontal skull with cross bones cover for **K&N filters**.

131114 SOLD EACH

Chrome horizontal skull with cross bones cover for **Force filters**.

Forcewinder Pro Billet Series Filter



Forcewinder owners Old and New check this out ... its here, the Forcewinder Pro Billet Series Fllter. Sculpted from solid aluminum, this utra High-Flo Forcewinder will elevate your boss ride to nothing short of the Discovery Channel status. Lightly twisted, it is patterned after the one that started the forward mounted air cleaner revolution, The Original Forcewinder. This filter will retrofit existing Forcewinders and a Forcewinder / Outerwears Dry Charger sock is available just for this model. Comes pre-oiled ready for installation.

131115 SOLD EACH

Pro Billet Series Air Filter with O-ring and set screws.



Custom Billet Fuel Filter



17021 SOLD EACH Show Chrome billet fuel filter for 5/16" fuel lines.

Fuel Filter



17008 SOLD EACH Fits 5/16" Fuel line.

17009 SOLD EACH Fits 1/4" Fuel line.

Show chromed in line fuel filter. Comes with clear housing and washable filter element.

Stainless Fuel Filter



17022 SOLD EACH

USA made show chrome plated fuel filter with easy clean element for reuse. 0.875" long with 5-1/16" hose barbs and a 10 micron 304 stainless filter element. It won't restrict fuel flow to big carbs and is just what you need to keep fuel contamination out of your engine.



Universal Muffler



48001 SOLD EACH

Fits all 1-3/4" exhaust pipes, will also fit 1-1/2" exhaust pipes if a reducer sleeve is used.

Show chromed "Tapered" style muffler 16-1/2" long.

Universal Muffler



48002 SOLD EACH

Fits all 1-3/4" exhaust pipes, will also fit 1-1/2" exhaust pipes if a reducer sleeve is used.

Show chromed "Shorty" style muffler 12" long.



47005 SOLD EACH

4" long all steel construction baffle fits 1-3/4" diameter drag pipes.

47006 SOLD EACH

4" long all steel construction baffle fits 2" diameter drag pipes.

Fish Tail Torpedo Muffler



48005 SOLD EACH

Fits all 1-3/4" exhaust pipes, will also fit 1-1/2" exhaust pipes if a reducer sleeve is used.

Beautifully chromed deluxe fish tail muffler.

Universal Muffler



48003 SOLD EACH

Fits all 1-3/4" exhaust pipes, will also fit 1-1/2" exhaust pipes if a reducer sleeve is used.

Show chromed "Slash cut" style muffler 16" long.



Cool it® by Thermo Tec - Often copied, never equaled.

The saying goes that Imitation is the sincerest form of flattery. If that's true, then Thermo-Tec has been receiving compliments for years. Since the introduction of their Original Exhaust Insulating Wrap in 1986, many products have tried to copy its success. None have come close. Thermo-Tec is the industry leader in exhaust insulating and heat protection products. For almost twenty years, Thermo-Tec's dedication to R&D and extensive testing both on and off the track has set the standard for managing the destructive nature of exhaust heat.



Reduces temperatures up to 70% Increases horsepower and fuel efficiency Withstands continuous heat up to 2000°F Increases life of the engine and electronic system components



The Original Exhaust Insulating Wrap™ was developed almost 20 years ago by ThermoTec™. Exhaust Insulating Wrap is an innovative way to create more horsepower and reduce exhaust temperatures. Wrapping headers with Exhaust Insulating Wrap maintains hotter exhaust gases that exit the system faster through decreased density. This produces increased exhaust scavenging, as well as lower intake temperatures. Exhaust Insulating Wrap withstands continuous heat up to 2000°F; it contains no asbestos. ThermoTec's Exhaust Wrap will not over-insulate a system when properly installed, due to its proprietary coating - Thermo-Conductive-Technology (T-C-T™), specially developed by Thermo-Tec, that conducts heat across the wrap's surface. This unique coating controls heat buildup and dissipation. Exhaust Insulating Wrap, available in natural and graphite black colors, is sold in 2" wide x 50 ft. rolls. All Exhaust Wrap has a low profile 1/16 inch thickness.

48065 SOLD IN 50ft ROLLS Fits Custom applications Natural color Thermo Tec exhaust wrap. **48066** SOLD IN 50ft ROLLS Fits Custom applications Graphite black color Thermo Tec exhaust wrap.

Generation II Copper™ Exhaust Insulating Wrap

Revolutionary! The best just got better!

Generation II COPPER Header Wrap improves heat resistance up to 30% more than current insulating technology, by utilizing a new proprietary coating developed by Thermo-Tec-improved Thermal-Conductive-Technology (T-C-T). Available in 2" x 50' lengths. HI-HEAT COPPER COATING Part of Thermo-Tec's Tri-coating system, it enhances the performance of all Thermo-Tec Exhaust Wraps. Advanced T-C-T is proprietary and only available through Thermo-Tec's world-wide distribution network.

48067 SOLD IN 50ft ROLLS Fits Custom applications Copper color Generation II Thermo Tec exhaust wrap.







Thermo Tec Hi-Heat Coating Finish



Use the Hi-Heat Coating to finish off a clean and well-protected Exhaust Insulating Wrap installation. The coating will protect the wrap from abrasion and harmful liquid spills. Extra resins and binders toughen the surface and help extend the life of the wrap by protecting it from friction. They also seal the pores to minimize the penetration of harmful liquids. The 11oz. spray coating now comes in three colors black, aluminum and new copper.

48070 SOLD EACH

Thermo Tec Black color hi-heat exhaust wrap coating.

48071 SOLD EACH

Thermo Tec Aluminum color hi-heat exhaust wrap coating.

48072 SOLD EACH

Thermo Tec Copper color hi-heat exhaust wrap coating.

Thermo Tec Snap Strap™



48069 PACK OF 6

18" Thermo Tec Snap Straps.

New and improved! Same quality stainless steel straps with a dependable multi-lock system, now in standard lengths. No more cutting to length, then attaching the lock. Narrow width straps come in precut lengths with the multi-lock already attached - just insert the end and pull to tighten.

Flexible Chrome Exhaust Cover



47009 SOLD EACH Fits 1-3/4" two piece exhaust pipes.

12" Chrome cover.

Chrome Exhaust Heat Shield



47008 SOLD EACH Fits 1-3/4" exhaust pipes.

Beautifully chromed shield 7" long recommended when using a custom exhaust to protect boots & pants from the heat.

Exhaust Clamps



47003 SOLD EACH Fits 1-3/4" diameter exhaust pipes.

47004 SOLD EACH Fits 1-7/8" diameter exhaust pipes.

Chrome plated exhaust pipe & muffler clamps.



Hypercharger



Since their introduction in 1992, The Hypercharger has been widely recognized as one of the most cost effective performance modifications available. When the demand arose for adaptation to the Metric Cruisers we expected performance increases, but never expected to see the gain common on these engines. The performance increase comes from simply letting the engine breathe. No decrease in longevity or drivability should be expected after normal, careful installation and proper jetting. Aside from the desirable gains in performance, the Hypercharger is one of the most striking enhancements you can make to your bike. The cases are beautifully chromed with trap doors and butterflies available separately in a wide array of colors.

Honda Models

131026 SOLD AS KIT

Fits VTX 1300 models from 2003 thru 2006

Yamaha Models

131024 SOLD AS KIT

Fits V Star 650 models from 1998 thru 2006*

131025 SOLD AS KIT

Fits V Star 1100 models from 1999 thru 2006

131022 SOLD AS KIT

Fits Road Star 1600 / 1700 (ex. Warriors) models from 1999 thru 2006

Note: *We recommend that Hypercharger installation and jetting on the 650 V Star be performed by a Yamaha Dealer or other qualified technician.

Kawasaki Models

131020 SOLD AS KIT

Fits Vulcan 800 models from 1995 thru 2006

131015 SOLD AS KIT

Fits Vulcan 1500 (single carb) models from 1995 thru 2004

131017 SOLD AS KIT

Fits fuel injected Vulcan 1500 / 1600 models including Mean Streak

Replacement Component:

131011 SOLD AS KIT

Replacement filter for Hypercharger

Standard Trap Doors & Butterflies



Trap Doors

131006 SOLD EACH

Chrome plated trap door for Hypercharger.

131003 SOLD EACH **Black** trap door for Hypercharger.

131004 SOLD EACH

Candy Red trap door for Hypercharger.

131005 SOLD EACH

Candy Blue trap door for Hypercharger.

Butterflies

131010 SOLD IN PAIRS

Chrome plated butterflies for Hypercharger.

131007 SOLD IN PAIRS

Black plated butterflies for Hypercharger.

131008 SOLD IN PAIRS

Candy Red plated butterflies for Hypercharger.

131009 SOLD IN PAIRS

Candy Blue plated butterflies for Hypercharger.

Create a new looking in minutes. Choose from the variety of plated or powder coated colors to give your Hypercharger the exact look you've been searching for.

Note: These butterflies are not compatible with the Pro series Hypercharger.



Pro Series Hypercharger Kits



Honda Models

131018 SOLD AS KIT

Fits VTX 1300 models from 2003 thru 2006

131021 SOLD AS KIT

Fits VTX 1800 models from 2002 thru 2006

Yamaha Models

131023 SOLD AS KIT

Fits Road Star 1600 / 1700 (ex. Warrior) models from 1999 thru 2006

Kawasaki Models

131016 SOLD AS KIT

Fits Vulcan 1500 (single carb) models from 1995 thru 2004

131019 SOLD AS KIT

Fits all fuel injected Vulcan 1500 / 1600 models including Mean Streak.

The Pro Series Hypercharger was designed for massive air hungry V-Twin mills that like lots of RPMs. If your motor needs air, here's the place to start. The inlet is cavernous. The filter area has been increased by a full 50%. Internal shapes have been tweaked to allow increased flow and velocity. The "Pro" has a look all its own. All edges are radiused for a more streamlined appearance and a completely new cover with speed lines completes this picture of performance.

Note: These kits contain an all-chrome pro series Hypercharger, mounting kit and carburetor jetting where necessary for a complete, sanitary installation.

Replacement Component:

131012 SOLD AS KIT

Replacement K&N filter for Pro-Series Hypercharger

Blood Groove Trap Doors for Hypercharger



131002 SOLD EACH **Chrome** blood groove trap door for Hypercharger.

131001 SOLD EACH Black blood groove trap door for Hypercharger.

Create a new looking in minutes. Choose from either chrome plated or black powder coated colors to give your Hypercharger a different look.

Air Filter for Twin Velocity Air Cleaners



131013 SOLD EACH Main air filter element for the original Twin Velocity air cleaner.

131014 SOLD EACH Small air filter element for the original Twin Velocity air cleaner.





Push Rod Top Covers



150019 SOLD IN PAIRS Fits Road Star 1600 models.

150020 SOLD AS PAIRS Fits Road Star 1700 models (excluding Warrior) .

Connect the chrome between your valve covers and push rod tubes on the right side of your motor and cover that large black void. These little accents will really class up your ride.

Tappet Block Covers



150017 SOLD AS SET
Fits Road Star 1600 and 1700 models (excluding Warrior).

Add some sparkle to the right side of your motor with these stylized chrome Tappet Block Covers and trim piece. These metal covers bolt directly over the bottom of your pushrod tubes and finish off by installing the bottom trim piece. Stand back and look at the chrome flowing from your pushrod tubes all the way down your bike. Add the Cylinder Base Covers PT# 150018 to complete the new chromed base of your motor.



Finned Spark Plug Covers



150021 SOLD IN PAIRS Fits Road Star 1700 models (excluding Warrior).

Fill the gaping hole around your spark plugs and amaze your friends with the clean full look of your motor. These little beauties simply install into the spark plug area and are a must have.

Engine Cover Inserts



150010 SOLD IN SET OF 3 Fits VTX 1800 models from 2002 thru 2006.

150011 SOLD IN SET OF 3 Fits VTX 1300 models from 2003 thru 2006.

Dress up your plain chrome engine covers with these racy, speed-lined engine cover inserts. Sold in sets of 3, our molded ABS chrome plated inserts stick to the smooth clutch, timing, and left crankcase covers adding depth and a "machined from billet" look. Easily installed without tools.

Front Drive Pulley Cover



150023 SOLD EACH Fits Road Star 1600 and 1700 models (excluding Warrior).

Customize your Road Star and add that little extra class with the look of motion to your front drive pulley cover. Simple installation will take you seconds and you will be amazed at the difference this little beauty will do for your ride.

Spark Plug Covers





150014 SOLD IN SET OF 4 Fits VTX 1800 models from 2002 thru 2006. **Red / Blue LED Backlit**

150015 SOLD IN SET OF 4 Fits VTX 1800 models from 2002 thru 2006. **Red LED Backlit**

150016 SOLD IN SET OF 4 Fits VTX 1800 models from 2002 thru 2006. **Blue LED Backlit**

These are hot! Replace your plain stock spark plug covers with these trick new custom covers with colored LED backlighting. This slotted design is accented by a colored LED glow. Pure high tech! installation is a snap.

Intake Runner -Spark Plug Cover



150008 SOLD IN PAIRS
Fits Valkyrie and Valkyrie Tourer models

150009 SOLD IN PAIRS Fits Valkyrie Interstate models

These exciting new covers place and extra dollop of chrome on an already deliciously sparkling engine. Once installed, almost all of the cast surface is replaced with a beautiful show-chromed finish.



Engine Cylinder Base Covers



150018 SOLD AS SET
Fits Road Star 1600 and 1700 models (excluding Warrior).

Chrome the left side of your motor and top of your transmission with these chromed metal covers. With simple installation, flow chrome over your motor and get that expensive chromed motor look in minutes. Add the Tappet Block Covers PT# 150017 and add that chrome sparkle to the base of the right side. You will be amazed at the difference these make.

Note: fully dress your motor with additional Yamaha OEM chrome motor covers.

Marquis Choke Knob Cover



167000 SOLD EACH

Fits:

Honda VTX 1300 models.

Yamaha Road Star 1600, Road Star Venture, V Star 1100 and V Star 650 models.

Kawasaki 800 and 1500 Vulcan models.

Our attractive chrome choke knob cover installs easily without removing or modifying the stock choke knob.

Motor Mount Accents





150002 SOLD EACH Fits VTX 1800 models from 2002 thru 2006.

Precision-cut from steel, polished to a mirror-like finish, then chrome-plated, these Motor Mount Accents pull double duty for you. They cover the plain, black motor mount while filling in some of the "dead space" around the engine. Three of the mounts are slotted, adding style and allowing you to backlight them for a spectacular, vibrant look. Our engine case covers for VTX, PT# 150007, take care of the front motor mounts, but leave the rear mounts exposed. We've added a kit with just the rear mount covers for that application.

Engine Case Covers





150007 SOLD EACH Fits VTX 1800 models from 2002 thru 2006.

Complete the creamy, luscious appearance of your VTX 1800 with these new Engine Case Covers that fit snugly along the base of the engine below the fins on both sides. They look like expensive, chromed-engine cases, but they bolt on in minutes and cost a heck of a lot less.

Clutch Housing Shroud



150012 SOLD EACH Fits VTX 1800 models from 2002 thru 2006.

We Designed this part to finish off the job started by our Engine Case Covers. Stamped steel, chrome plated construction installs quickly and easily with industrial strength adhesive tape to cover the exposed upper surface of the clutch housing. Intended only for use with our Engine Case Covers, PT# 150007.





Transmission Cover Set



150013 SOLD IN PAIRS Fits all Valkyrie models (except Rune).

You'd best keep your shades handy, 'cause once you mount this new Transmission Cover set, the shine from your Valkyrie will be blinding! These covers put the finishing touch on the otherwise dull looking cast transmission case and nicely complement existing chrome engine components.

All hardware is included for an easy, classy looking installation.

Mid-Frame Covers



161007 SOLD IN PAIRS Fits V Star 1100 models from 1999 thru 2006.

Turn that drab black tube under your seat into a real eye catcher. It looks so real that you can hardly tell it's just a cover. When added to our Boomerang frame cover, it a looks like you've chromed the whole frame! Quick and simple to install.

Radiator Top Trim



150005 SOLD EACH Fits Metric custom applications.

A great dress-up item for your radiator! A beautiful chrome finish, beveled edges and an array of LED's will really add a touch of class. Measuring 1" x 6-7/8" for use on a variety of makes and models. Installs with ease!

Reflector Covers



176010 SOLD IN PAIRS
Fits **Front**, all VTX 1800, 1100 Spirit
(front and rear), 750 Spirit, Shadow VLX
600 models. will also fit other motorcycles
with reflectors that are 3-5/16" x 1-1/4"
or smaller with 1/4" of clearance
around the reflector. **Small reflector covers**

176011 SOLD IN PAIRS

Fits **Front**, all Yamaha Road Star, V Star, 1100, Royal Star and Royal Star Venture models. **Large reflector covers Rear**, All Honda VTX 1800 (excluding C) models and 1300 Retro / S models. Will also fit other motorcycles with reflectors that are 3-1/2" x 1-3/8" or smaller with 1/4" of clearance around the reflector.

Stylize those unsightly front and rear reflectors on your bike with our louvered chrome covers. Leaves them on your bike for heightened visibility but adds a stylized louvered cover in traditional Kuryakyn shiny chrome.

Radiator Side Trim



150004 SOLD IN PAIRS Fits VTX 1800 C and Retro models from 2002 thru 2003.

Instant pizzazz! Add this classy chrome and LED trim to the sides of your VTX 1800 Radiator and watch it come alive. Sturdy, gleaming chrome inserts attach easily and really dress up a part of the bike the factory tries to camouflage. An array of LED's provide a stock detail and increase visibility by functioning as additional running lights and turn signals.

Boomerang Frame Covers



161005 SOLD IN PAIRS Fits V Star 650 models

161006 SOLD IN PAIRS

Fits V Star 1100 models

This dazzling chrome accent will really make your bike stand out from the rest. Easily installed, these show-chromed, die-cast frame covers make artwork out of a part of your bike that would otherwise fade into the background. The kit for the V Star 1100 includes a pair of upper frame covers that smooth the transition from the Boomerang Frame Cover to the fender. These really "pop" when combined with our new "Phantom" axle / hub covers PT#161004





Frame Trim



161008 SOLD AS SET Fits VTX 1800 models.

161009 SOLD AS SET Fits VTX 1300 models.

Transform that rough black frame forging into a sleek, stylish, attention getter. This two-piece kit attaches with high-strength, high temp adhesive for a quick and easy install.

Shaft Drive Cover



150022 SOLD EACH Fits V Star 1100 models from 1999 thru 2006 and V Star 650 models from 1998 thru 2006.

Give the rear differential the effect of a chromed housing at a fraction of the cost. Our new shaft drive cover integrates nicely with the design of our Phantom Covers for the V Star. Easy add-on with a two-bolt installation.

Phantom Covers



161004 SOLD IN PAIRS Fits all Road Star models (excluding Warrior).

Add the finishing touches to the tail end of your swingarm and smooth out those lines. These little beauties cover up the axle, adjustment bolts, and rough casting in one easy step.

Rear Shock Top Cover



163003 SOLD IN PAIRS
Fits all Honda VTX 1800 (excluding N), all VTX 1300, Shadow 1100 Sabre and Spirit, 750 Ace, Aero - Spirit, VLX 600 models. will also fit other models with 3-1/8" dia rear shocks that have 3/4" between the top of the shock cover and the center of the top mount hole.

Chrome shocks with a dull chrome top mount, not good. Now finish the chrome all the way to the top with our Rear Shock Top Cover and notice the difference. With Kuryakyn style Blood Grooves, these covers finish the shock top out right.



Phantom Covers





161003 s


3 SOLD IN PAIRS

Fits V Star 650 models from 1998 thru 2005 and V Star 1100 models from 1993 thru 2005. On 2006 V Star 650 and 1100 models left side installs fine. Right side requires an aftermarket exhaust that allows 3/4" clearance from exhaust mount bracket and exhaust.

These awesome rear axle/hub covers work wonders on the back wheels of V Star 1100s and 650s alike. They turn a hodge-podge of fasteners, frame tubes, axles, hubs etc. into one smooth-sculpted chrome cover. The kit also includes covers to hide the bolt heads that secure the drive housing to the swing arm. Combine these with our new Boomerang Frame Covers and you'll have one seriously hot looking scooter on your hands!

Note: When checking for appropriate clearance on '06 models please remember swingarms move separate from your exhaust mounts. Compress and uncompress suspension for proper clearance.

Shifter Pivot Cover



150006 SOLD EACH Fits VTX 1800 Retro, S or N models from 2002 thru 2006.

On a finely finished bike like the VTX you don't want an ugly weld showing on an otherwise decent shift lever. In a heartbeat you can cure this with our creamy smooth chrome cover.



Neck Cover



123002 SOLD AS SET Fits all V Star 1100 models from 1999 thru 2006.

Kuryakyn's chrome neck cover for the V Star 1100 is a stunning replacement for the dull, stock, black components. The cover is not simply a chrome replica of the stock parts. The contours on both sides have been smoothed and molded to provide a flowing appearance. The right side cover has a stylized teardrop shaped boss that surrounds the ignition switch and leaves just its outer surface exposed. Installation of this chrome plated two-part composite piece is a simple affair and can be accomplished with common hand tools.

Stiletto Axle Nut Caps



160002 SOLD IN PAIRS Fits VTX 1300 and VTX 1800 models.

For those with Stiletto ISO-Grip End Caps, here's an opportunity to make a stronger statement. Stiletto Axle Nut Caps fit up closely to the sliders with no unsightly gaps.

Neck Cover



123001 SOLD EACH Fits Valkyrie (excluding Rune) models from 1997 thru 2004.

This beautifully chromed delta-shaped cover neatly hides the front tank tab and neck top. Stainless steel mounting hardware is included to complete this easy installation.

Axle Caps



160001 SOLD IN PAIRS Fits Vulcan 1500 models from 1995 thru 2004.

It's amazing what a difference adding a small detail like this will do for a front end. In minimal time, rusted, corroded, or chewed up axle ends and hardware are replaced with a pristine chrome finish!

Tank Tab Cover



120001 SOLD EACH Fits 1100 Sabre models.

Simple yet effective, tasteful not gaudy, our new Tank Tab Cover conceals the front tank mounting tab and tidies up the area behind the top triple tree.

Hub Covers



160003 SOLD IN PAIRS Fits VTX 1300 models.

Bring some flash to the spun aluminum hubs on your VTX 1300. Our chrome plated die cast, directional hub covers fit perfectly, giving you the benefit of custom wheels without the expense. Installation is quite simple, but does require removing the front wheel (not compatible with cast wheels).





Banjo Bolt Cover



143006 SOLD EACH Fits most Cruisers with banjo fittings requiring a 12mm wrench.

This trick little cover "erases" nasty looking zinc or cad plated brake line fittings that are very prone to corrosion. They also add finishing detail to master cylinders and calipers.

Axle Nut / Fork Covers



163004 SOLD IN PAIRS Axle nut / fork covers.

Conceal that unsightly front axle in a stylish new way while improving the looks of your front forks. Covers silde over the bottom of your fork legs and compression set screws tighten them in place.

Model Fitment:

Honda

Shadow Ace / Aero / Spirit, VLX, VTX 1300, VTX 1300 retro and VTX 1800R

Kawasaki

VN 800A / Classic / Drifter, VN 900 Classic, VN 900 LT, VN 1500 Classic / Drifter / Nomad

Suzuki

Intruder 1400, Intruder LC 1500 and Volusia.

Yamaha

Road Star (1999 thru 2007), Royal Star (1996 thru 2001), Royal Star Tour Deluxe (2005 thru 2007), V-Star 1100 Classic, V-Star 1100 Custom and Venture (1999 thru 2007).



Speedo Cable Ferrule Cover



161001 SOLD EACH Fits V Star models.

Here's a little flash of chrome for V Star speedo cables. Just slip into place and tighten the set screw - it's that easy!



10019 SOLD EACH Fits custom applications.

Custom bolt on kickstand with hidden internal spring. Comes with set screw to allow adjustment of desired position for clearance between the frame and primary covers when in the up position. Made from high quality steel with a show chromed finish.

Note: Frame mounted kickstand, not to be used on forward control mount. Frame requires drilling and tapping. Installer must verify that the kickstand clears all other parts on the motorcycle and that the kickstand can rotate its full range to allow the ball stop to work correctly.

Custom Kickstand

10020 SOLD EACH
Custom lowered kickstand made from

high quality steel with a show chromed finish. Includes hardware.

Note: Frame mounted kickstand, not to be used on forward control mount. Frame requires drilling and tapping. Installer must verify that the kickstand clears all other parts on the motorcycle and that the kickstand can rotate its full range.

Adjustable Height Kickstand



10040 SOLD EACH
Chrome adjustable height **front mounted** kickstand with hidden internal spring.

Beautifully show chromed kickstands machined flat on 2 sides for a Hi-tech look. Kickstands can be adjusted to suit custom frame applications or as OEM replacements.

The hidden heavy duty internal return spring mechanism gives these kickstands a smooth trouble free operation. Mounting brackets are made from stainless steel and are mirror polished, mounting hardware is also included.

Heavy Duty Kickstand Spring



10036 SOLD EACH Nicely chromed heavy duty kickstand spring, 3-7/8" long.



10010 SOLD EACH Chrome plated kickstand spring.



Front Fork Assemblies


Beautifully chromed, smooth and Ball milled Billet front fork assemblies. Made from 6061-T6 aluminum with flush axles. Available for single and dual disc applications.



The following front ends will fit custom applications on Metric motorcycles. They were originally designed for use on Harley Davidson Custom bikes but metric custom builders can utilize the following front ends on any triple tree applications that will accept 41mm front forks. We list the Harley applications to simplify the installation of other components ie HD wheel applications, HD brake rotors and calipers, triple trees, axles and spacers etc.



Front Fork Assemblies



Single Disc Fork Assemblies

62042 SOLD AS ASSEMBLY Fits custom applications and Softail models from 1984 to 1999.

22-1/2" long complete front fork assembly with smooth legs for **single discs**.

62046 SOLD AS ASSEMBLY Fits custom applications and Softail models from 1984 to 1999.

24-1/2" long complete front fork assembly with smooth legs for **single discs**.

62050 SOLD AS ASSEMBLY Fits custom applications and Softail models from 1984 to 1999.

26-1/2" long complete front fork assembly with smooth legs for **single discs**.

63038 SOLD AS ASSEMBLY Fits custom applications and FXDWG models 1993 to Present.

32-1/4" long complete front fork assembly with smooth legs for **single discs.**

62145 SOLD AS ASSEMBLY Fits custom applications and FXDWG models 1993 to Present

34-1/4" long complete front fork assembly with smooth legs for **single discs**.

62146 SOLD AS ASSEMBLY Fits custom applications and FXDWG models 1993 to Present

36-1/4" long complete front fork assembly with smooth legs for **single discs**.

62043 SOLD AS ASSEMBLY Fits custom applications and Softail models from 1984 to 1999.

22-1/2" long complete front fork assembly with **ball milled** legs for **single discs**.

62047 SOLD AS ASSEMBLY Fits custom applications and Softail models from 1984 to 1999.

24-1/2" long complete front fork assembly with **ball milled** legs for **single discs**.

62051 SOLD AS ASSEMBLY Fits custom applications and Softail models from 1984 to 1999.

26-1/2" long complete front fork assembly with **ball milled** legs for **single discs**.

Dual Disc Fork Assemblies

62044 SOLD AS ASSEMBLY Fits custom applications and Softail models from 1984 to 1999.

24-1/2" long complete front fork assembly with smooth legs for **dual discs**.

62041 SOLD AS ASSEMBLY Fits custom applications and Softail models from 1984 to 1999.

22-1/2" long complete front fork assembly with **ball milled** legs for **dual discs**.

62045 SOLD AS ASSEMBLY Fits custom applications and Softail models from 1984 to 1999.

24-1/2" long complete front fork assembly with **ball milled** legs for **dual discs**.

62049 SOLD AS ASSEMBLY Fits custom applications and Softail models from 1984 to 1999.

26-1/2" long complete front fork assembly with **ball milled** legs for **dual discs**.

Front Axle

60021 SOLD EACH Fits front forks with flush mounts.

Front axle for flush mount billet front forks.



Softail Front Fork Assemblies with Inside Fender mounts

Beautifully chromed, smooth and Ball milled Billet front fork assemblies. Made from 6061-T6 aluminum with **inside fender mounts** and flush axles. Available for single and dual disc applications.



Single Disc Fork Assemblies

62054 SOLD AS ASSEMBLY Fits custom applications and Softail models from 1984 to 1999, uses Deuce style fender KWPT# 11380.

22-1/2" long complete front fork assembly with smooth legs for **single discs**.

62058 SOLD AS ASSEMBLY Fits custom applications and Softail models from 1984 to 1999, uses Deuce style fender KWPT# 11380.

24-1/2" long complete front fork assembly with smooth legs for **single discs**.

62062 SOLD AS ASSEMBLY Fits custom applications and Softail models from 1984 to 1999, uses Deuce style fender KWPT# 11380.

26-1/2" long complete front fork assembly with smooth legs for **single discs**.

62055 SOLD AS ASSEMBLY Fits custom applications and Softail models from 1984 to 1999, uses Deuce style fender KWPT# 11380.

22-1/2" long complete front fork assembly with **ball milled** legs for **single discs**.

62059 SOLD AS ASSEMBLY Fits custom applications and Softail models from 1984 to 1999, uses Deuce style fender KWPT# 11380.

24-1/2" long complete front fork assembly with **ball milled** legs for **single discs**.

62063 SOLD AS ASSEMBLY

Fits custom applications and Softail models from 1984 to 1999, uses Deuce style fender KWPT# 11380.

26-1/2" long complete front fork assembly with **ball milled** legs for **single discs**.

Dual Disc Fork Assemblies

62052 SOLD AS ASSEMBLY Fits custom applications and Softail models from 1984 to 1999, uses Deuce style fender KWPT# 11380.

22-1/2" long complete front fork assembly with smooth legs for **dual discs**.

62056 SOLD AS ASSEMBLY Fits custom applications and Softail models from 1984 to 1999, uses Deuce style fender KWPT# 11380.

24-1/2" long complete front fork assembly with smooth legs for **dual discs**.

62060 SOLD AS ASSEMBLY Fits custom applications and Softail models from 1984 to 1999, uses Deuce style fender KWPT# 11380.

26-1/2" long complete front fork assembly with smooth legs for **dual discs**.

62053 SOLD AS ASSEMBLY Fits custom applications and Softail models from 1984 to 1999, uses Deuce style fender KWPT# 11380.

22-1/2" long complete front fork assembly with **ball milled** legs for **dual discs**.

62057 SOLD AS ASSEMBLY Fits custom applications and Softail models from 1984 to 1999, uses Deuce style fender KWPT# 11380.

24-1/2" long complete front fork assembly with **ball milled** legs for **dual discs**.

62061 SOLD AS ASSEMBLY Fits custom applications and Softail models from 1984 to 1999, uses Deuce style fender KWPT# 11380.

26-1/2" long complete front fork assembly with **ball milled** legs for **dual discs**.

60021 SOLD EACH Fits front forks with flush mounts.

Front axle for flush mount billet front forks.



"Tear Drop" Complete Front Fork Tube Assemblies



63031 SOLD AS ASSEMBLY Fits custom applications and single or dual disc FXST models 1984 to 1999, FXWG models 1985 to 1986 and FXDWG models 1993 to 1999.

Stock length nicely chrome plated "Tear Drop" front end. Assembly includes patented clamp lock to secure the triple tree with the fork tubes, a smooth top triple tree without visible hardware, hidden fork stop, removable brake caliper mounts, height adjustable fender mounts, hidden axle and all necessary hardware including headlight mount.

Note: Does not accept stock brake caliper, use with 2000 & later 3/4" axle with sealed bearing wheels. Cannot be used with tapered wheel bearings.

"Tear Drop" Complete Front Springer Style Front Ends



62181 SOLD EACH 2" under stock length **chrome plated** Springer front end.

62176 SOLD EACH
Stock length **chrome plated** Springer front end.

62177 SOLD EACH 2" over stock length **chrome plated** Springer front end.

62178 SOLD EACH
4" over stock length **chrome plated**Springer front end.

62179 SOLD EACH 6" over stock length **chrome plated** Springer front end.

62180 SOLD EACH 8" over stock length **chrome plated** Springer front end.

These Springers can be used on H-D and Aftermarket frames. This complete assembly includes a custom axle and spacers. The front end can be used with internal fork stops and a left or right side brake set up can be used. These front ends don't provide any fender mounts.

Note: These front ends don't provide any fender mounts. Fender mounting Tabs available separately PT#11515

Springer Style Front Ends



62086 SOLD EACH 2" under stock lengthblack Springer front end.

62083 SOLD EACH Stock length black Springer front end.

62084 SOLD EACH 2" over stock length black Springer front end.

62085 SOLD EACH 4" over stock length black Springer front end.

These Springers can be used on H-D and Aftermarket frames. This complete assembly includes a custom axle and spacers. The front end can be used with internal fork stops and a left or right side brake set up can be used.

Note: These front ends don't provide any fender mounts. Fender mounting Tabs available separately PT#11515

Springer Fender Mountings



11515 SOLD AS SET Fits 3/4" and 1" Front legs of Springer Front Ends.

Nicely chrome plated Springer front fender mounting tabs.



Front Fork Tube Assemblies



62070 SOLD AS ASSEMBLY

Fits custom applications and single disc FXSTD models 2000 to Present.

22-1/4" long nicely chrome plated 41mm OD fork tube assemblies, including all internal parts.

62071 SOLD AS ASSEMBLY

Fits custom applications and single disc FXSTD models 2000 to Present.

24-1/4" long nicely chrome plated 41mm OD fork tube assemblies, including all internal parts.

62072 SOLD AS ASSEMBLY

Fits custom applications and single disc FXSTD models 2000 to Present.

26-1/4" long nicely chrome plated 41mm OD fork tube assemblies, including all internal parts.

Billet Smooth 41mm Lower Fork Legs



62171 SOLD AS SET

Fits custom applications and FXDWG models from 1993 thru 1999, FXWG models from 1984 thru 1986, FXST and FLST models from 1993 thru 1999.

Beautifuly chrome plated smooth 41mm lower fork legs precision machined from billet aluminum. Uses stock or custom brake calipers with 11.5" brake rotors, for single caliper applications.

Billet Ball Milled 41mm Lower Fork Legs



62172 SOLD AS SET

Fits custom applications and FXDWG models from 1993 thru 1999, FXWG models from 1984 thru 1986, FXST and FLST models from 1993 thru 1999.

Beautifuly chrome plated ball milled 41mm lower fork legs precision machined from billet aluminum. Uses stock or custom brake calipers with 11.5" brake rotors, for single caliper applications.



41mm Fork Tube Assemblies



62173 SOLD AS SET 41mm hard chrome fork tube assembly. **22-1/4" - 2" under stock**

62174 SOLD AS SET 41mm hard chrome fork tube assembly. **24-1/4" - stock length**

62175 SOLD AS SET 41mm hard chrome fork tube assembly. **26-1/4" - 2" over stock**

62168 SOLD AS SET 41mm hard chrome fork tube assembly. **28-1/4" - 4" over stock**

62169 SOLD AS SET 41mm hard chrome fork tube assembly. **30-1/4" - 6" over stock**

Hard chrome fork tube assemblies from 2" under to 6" over stock.

Lower Leg Bushes & Seals



62170 SOLD AS KIT
Bushing and seals kit for 41mm fork legs
PT# 62171 and 62172.

Triple Tree Cover Sets



163002 SOLD AS SET
Fits VTX 1300 R/S models from 2003
thru 2006 and VTX 1300 C models from 2004 thru 2006.

A 3-piece set that includes a one-piece cover for the top triple clamp and a pair of die cast fork tube caps.

These are the ultimate front end dress-up kits for the VTX. They provide the look of a custom chrome replacement triple tree set, at a fraction of the cost, and with significantly less work!

Note: Requires removal of handlebar riser assembly and headlight mount during installation.

Triple Tree Cover Sets



163001 SOLD AS SET Fits VTX 1800 C/F models from 2002 thru 2006.

A 5-piece set that includes a one-piece cover for the top triple clamp, chrome fork tube caps, and covers for the lower triple clamp.

These are the ultimate front end dress-up kits for the VTX. They provide the look of a custom chrome replacement triple tree set, at a fraction of the cost, and with significantly less work!

Note: Requires removal of handlebar riser assembly and headlight mount during installation.

Inspection Sticker Plate



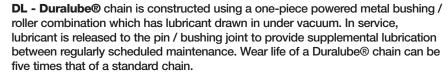
28008 SOLD EACH Fits custom applications.

Nicely chrome plated inspection sticker plate, use for most state inspection stickers. Measures 3" x 3" with a 1/2" mounting hole.













MS Standard Performance - "Multi-Service" chains for street, track or trail. MS chains offer Diamond's superior parts processing technology, which includes : material selection, precise component fabrication, exacting heat treatment and assembly techniques.

XLO O-Ring - Ring Leader® Diamond's top of the line roller chain. The O-Ring lubrication system keeps the chain properly lubrication and prevents premature elongation by sealing lubricant in and contaminant's out of the pin / bushing joint. Depending upon the specific conditions, a Ring leader® chain can provide up to ten times the wear life of a standard chain.

Diamond Chains		
PT#	type	
12000	530 MS Standard	100
12001	530 MS Standard	102
12002	530 MS Standard	104
12003	530 MS Standard	106
12004	530 MS Standard	110
12005	530 MS Standard	112
12006	530 MS Standard Connecting Link	
12007	530 MS Standard	120
12008	530 MS Standard - 25' Roll	

Diamond Chains		
PT#	type	links
12027	530 MS ENP Nickel Plated	100
12028	530 MS ENP Nickel Plated	102
12029	530 MS ENP Nickel Plated	104
12030	530 MS ENP Nickel Plated	106
12031	530 MS ENP Nickel Plated	110
12032	530 MS ENP Nickel Plated	112
12033	530 MS ENP Nickel Plated Conne	cting Link
12034	530 MS ENP Nickel Plated	120
12035	530 MS ENP Nickel Plated - 2	5' Roll

Diamond	Diamond Chains		
PT#	type	links	
12009	530 XLO O-Ring Standard	100	
12010	530 XLO O-Ring Standard	102	
12011	530 XLO O-Ring Standard	104	
12012	530 XLO O-Ring Standard	106	
12013	530 XLO O-Ring Standard	110	
12014	530 XLO O-Ring Standard	112	
12015	530 XLO O-Ring Standard Connecting Link		
12016	530 XLO O-Ring Standard	120	
12017	530 XLO O-Ring Standard - 2	5' Roll	

Diamond Chains		
PT#	type	links
12018	530 XDL Duralube®	100
12019	530 XDL Duralube®	102
12020	530 XDL Duralube®	104
12021	530 XDL Duralube®	106
12022	530 XDL Duralube®	110
12023	530 XDL Duralube®	112
12024	530 XDL Duralube® Connecting Link	
12025	530 XDL Duralube®	120
12026	530 XDL Duralube® - 25' Roll	











Gates 14mm Poly Belts		
Belt PT#	Size	Teeth
13176	14mm 1-1/8"	125
13175	14mm 1-1/2"	125
13179	14mm 1-1/8"	126
13177	14mm 1-1/2"	126
13180	14mm 1-1/2"	127
13182	14mm 1-1/8"	128
13181	14mm 1-1/2"	128
13185	14mm 1-1/8"	130
13183	14mm 1-1/2"	130
13188	14mm 1-1/8"	132
13186	14mm 1-1/2"	132
13189	14mm 1-1/8"	133
13190	14mm 1-1/8"	135
13191	14mm 1-1/8"	136
13192	14mm 1-1/8"	139

Note: 1-1/8" wide belts are designed for custom show only. They are not intended to be used in Lieu of a 1-1/2"		
wide belt. Use of a	1-1/8" wide belt is a	t the user's
	warranty claims are m	
the manufacturers	of the belts or Distrib	outors of this belt.

We use and supply belts from the major belt manufacturers. THERE IS NO WARRANTY ON ANY BELTS.

Dayco Panther 14mm Belts		
Belt PT#	Size	Teeth
13084	14mm 1-1/2"	125
13085	14mm 1-1/8"	125
13086	14mm 1-1/2"	126
13088	14mm 1-1/2"	127
13089	14mm 1-1/2"	128
13090	14mm 1-1/8"	128
13091	14mm 1-1/2"	130
13093	14mm 1-1/8"	130
13094	14mm 1-1/2"	132
13096	14mm 1-1/8"	132
13097	14mm 1-1/2"	133
13099	14mm 1-1/8"	133
13171	14mm 1-1/2"	135
13172	14mm 1-1/2"	136
13174	14mm 1-1/8"	136



One Piece Chopper Square Cut Gas Tank





One piece chopper custom gas tank with **square cut rear**. Fits custom application, uses screw in gas cap - not included (style A & F) holds approx 4 gallons.

20192 SOLD EACH

One piece chopper custom gas tank with **square cut rear**. Fits custom application, uses pop up style gas cap - not included (style E) holds approx 4 gallons.

No expense was spared in the construction and finish quality of these gas tanks. All visible welds (when mounted on bike) have been finished and polished to give a nice smooth seamless appearance and then phosphate etched to help prevent corrosion and to give a good surface for primers to adhere.

The tank is mounted to the frame using the supplied weld on brackets. When the brackets have been installed they mount to the gas tank using a recessed rubber mounting system which isolates it from vibration and gives a nice flush look.

Comes with weld to frame brackets, rubbers and mounting hardware, stainless filler bung, stainless 13/16" (22mm) petcock outlet and stainless breather tube.

Overall length: 23.25"
Tunnel length: 23.25"
Tunnel width: 2.00"
Overall width: 13.50"
Height: 8.86"

WILD

Note: Before painting these steel gas tanks, we recommend that you mount the tank and check all frame and fork clearances. Gas tanks come with custom mountings including weld on mounting brackets. We recommend a qualified welder mounts the brackets to the frame.











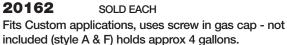


All gas tanks must be pressure tested, cleaned with tank cleaner and sealer before painting to protect the final finish and prevent internal rusting during winter storage. Always install the gas tank before painting to check fork, triple tree and handlebar control clearances.



One Piece 3" Stretched "Smoothie" Custom Gas Tank







Fits Custom applications, uses pop-up style gas cap - not included (style E) holds approx 4 gallons.

No expense was spared in the construction and finish quality of these gas tanks. Instead of the usual butt welded construction they incorporate joggle lap and lap joints through out. This results in a much stronger gas tank without the worry of compromising the structural strength while providing a smooth surface finish. The joggle lap joints also allow the tunnel plate to be sunken below the bottom surface of the tank making grinding of the welds unnecessary.

The tank is mounted to the frame using the supplied weld on brackets. When the brackets have been installed they mount to the gas tank using a recessed rubber mounting system which isolates it from vibration and gives a nice flush look. The gas tank has a grey phosphate etched finish to help prevent corrosion and to give a good surface for primers to adhere.

Comes with weld to frame brackets, rubbers and mounting hardware, stainless filler bung, stainless 13/16" (22mm) petcock outlet, stainless breather tube and stainless rear mounted gas crossovers tapped for 1/8" - 27 NPT unions.

Overall length: Tunnel length: 19.21" Seat pocket length: 3.03" Tunnel width: 3.48" Overall width: 14.00" 9.3" Height:



Note: Before painting these steel gas tanks, we recommend that you mount the tank and check all frame and fork clearances. Gas tanks come with custom mountings including weld on mounting brackets. We recommend a qualified welder mounts the brackets to the frame.











All gas tanks must be pressure tested, cleaned with tank cleaner and sealer before painting to protect the final finish and prevent internal rusting during winter storage. Always install the gas tank before painting to check fork, triple tree and handlebar control clearances.



One Piece 2" Stretched Softail Style Custom Gas Tank



20184 SOLD EACH

Fits custom applications, uses screw in gas cap - not included (style A & F) holds approx 4 gallons.

20185 SOLD EACH

Fits custom applications, uses pop up style gas cap - not included (style E) holds approx 4 gallons.

No expense was spared in the construction and finish quality of these gas tanks. All visible welds (when mounted on bike) have been finished and polished to give a nice smooth seamless appearance and then phosphate etched to help prevent corrosion and to give a good surface for primers to adhere.

The tank is mounted to the frame using either the supplied weld on front and rear brackets, or one of the weld on front brackets and the supplied Softail horse shoe style rear bracket. When the brackets have been installed they mount to the gas tank using a recessed rubber mounting system which isolates it from vibration and gives a nice flush look.

Comes with weld to frame brackets, Softail horse shoe style rear bracket, rubbers and mounting hardware, stainless filler bung, stainless 13/16" (22mm) petcock outlet and stainless breather tube.

Overall length: 23.28"
Tunnel length: 19.70"
Seat Pocket: 3.58"
Tunnel width: 2.00"
Overall width: 16.18"
Height: 8.19"



Note: Before painting these steel gas tanks, we recommend that you mount the tank and check all frame and fork clearances. Gas tanks come with custom mountings including weld on mounting brackets. We recommend a qualified welder mounts the brackets to the frame.















One Piece Custom Gas Tank





Fits custom application, uses screw in gas cap - not included (style A & F) holds approx 3.5 gallons.



Fits custom application, uses pop-up style gas cap - not included (style E) holds approx 3.5 gallons.

No expense was spared in the construction and finish quality of these gas tanks. All visable welds (when mounted on bike) have been finished and polished to give a nice smooth seamless appearance and then phosphate etched to help prevent corrosion and to give a good surface for primers to adhere.

The tank is mounted to the frame using the supplied weld on brackets. When the brackets have been installed they mount to the gas tank using a recessed rubber mounting system which isloates it from vibration and gives a nice flush look.

Comes with weld to frame brackets, rubbers and mounting hardware, stainless filler bung, stainless 13/16" (22mm) petcock outlet and stainless breather tube.

Overall length: 21.25"
Tunnel length: 21.25"
Tunnel width: 3.25"
Overall width: 14.00"
Height: 9.00"

Note: Before painting these steel gas tanks, we recommend that you mount the tank and check all frame and fork clearances. Gas tanks come with custom mountings including weld on mounting brackets. We recommend a qualified welder mounts the brackets to the frame.

















Stretched Pro Image I Gas Tank





Fits custom application, uses late 96 thru 05 screw in gas cap - not included (style A & F) holds approx 4.7 gallons.



Fits custom application, comes with chrome **flush mount** pop-up gas cap (style E as shown) holds approx 4.7 gallons.

Smooth looking stretched chopper tanks to enhance the looks of any high neck chopper frame. Also looks good on any frame with 4" stretched down tubes and 3" or more stretch in the back bone. The rear of these tanks are tapped 1/8" - 27 NPT to take a fuel crossover line, and must be used wit a 13/16" (22 mm) petcock.

The tank is mounted to the frame using the supplied weld on brackets. When the brackets have been installed they mount to the gas tank using a recessed rubber mounting system which isolates it from vibration and gives a nice flush look. Comes with weld to frame brackets, rubbers and mounting hardware.

Overall length: 23.00"
Tunnel length: 23.00"
Tunnel width: 2.04"
Overall width: 12.50"
Height: 9.00"

Note: Before painting these steel gas tanks, we recommend that you mount the tank and check all frame and fork clearances. Gas tanks come with custom mountings including weld on mounting brackets. We recommend a qualified welder mounts the brackets to the frame.















Stretched Pro Image II Gas Tank





Fits custom application, comes with chrome **flush mount** pop-up gas cap (style E) holds approx 4.1 gallons.

20177 SOLD EACH

Fits custom application, uses late 96 thru 05 screw in gas cap - not included (style A & F) holds approx 4.1 gallons.

Smooth looking stretched chopper tanks to enhance the looks of any high neck chopper frame. Also looks good on any frame with 4" stretched down tubes and 3" or more stretch in the back bone. The rear of these tanks are tapped 1/8" - 27 NPT to take a fuel crossover line, and must be used wit a 13/16" (22 mm) petcock.

The tank is mounted to the frame using the supplied weld on brackets. When the brackets have been installed they mount to the gas tank using a recessed rubber mounting system which isolates it from vibration and gives a nice flush look. Comes with weld to frame brackets, rubbers and mounting hardware.

Overall length: 22.00"
Tunnel length: 22.00"
Tunnel width: 2.04"
Overall width: 12.50"
Height: 9.00"

Note: Before painting these steel gas tanks, we recommend that you mount the tank and check all frame and fork clearances. Gas tanks come with custom mountings including weld on mounting brackets. We recommend a qualified welder mounts the brackets to the frame.















Stretched Pro Image II Gas Tank



20176 SOLD EACH

Fits custom application, comes with chrome **raised mount** pop-up gas cap (style E) holds approx 4.1 gallons.


Smooth looking stretched chopper tanks to enhance the looks of any high neck chopper frame. Also looks good on any frame with 4" stretched down tubes and 3" or more stretch in the back bone. The rear of these tanks are tapped 1/8" - 27 NPT to take a fuel crossover line, and must be used with a 13/16" (22 mm) petcock.

The tank is mounted to the frame using the supplied weld on brackets. When the brackets have been installed they mount to the gas tank using a recessed rubber mounting system which isolates it from vibration and gives a nice flush look. Comes with weld to frame brackets, rubbers and mounting hardware.

Overall length: 22.00"
Tunnel length: 22.00"
Tunnel width: 2.04"
Overall width: 12.50"
Height: 9.00"

Note: Before painting these steel gas tanks, we recommend that you mount the tank and check all frame and fork clearances. Gas tanks come with custom mountings including weld on mounting brackets. We recommend a qualified welder mounts the brackets to the frame.











Custom Gas Tank with Universal mounting



20080 SOLD EACH Fits custom applications, comes with paintable pop up gas cap (style E).

20081 SOLD EACH Fits custom applications, comes with chrome plated pop up gas cap (style E).

These gas tanks are made from heavy gauge steel and feature two sizes of petcock connecting thread to take early style petcocks with 3/8" NPT or 1/2" NPT custom petcocks. Gas tanks have a universal mount and have a capacity of approx 2.4 gallons.

20086 SOLD EACH Fits custom application, comes with paintable pop up gas cap (style E).

20087 SOLD EACH Fits custom application, comes with chrome plated pop up gas cap (style E).

These gas tanks are a bigger version of our custom gas tanks. They are also made from heavy gauge steel and feature two sizes of petcock connecting thread to take early style petcocks with 3/8" NPT or 1/2" NPT custom petcocks. Gas tanks have a universal mount and have a larger capacity of **approx 3.1** gallons.

Universal Bobber Style Tank



20181 SOLD EACH
Fits custom applications uses spinner gas cap (style G) holds approx 2.4 gallons.

Bobber style gas tank with indented sides to add a touch of style. Tanks come with weld-on mounting brackets, which are recessed in the bottom of the tank for that smooth hidden look.

Note: Before painting these steel gas tanks, we recommend that you mount the tank and check all frame and fork clearances



Chrome Plated Aluminum Aero Style Gas Cap



20009 SOLD EACH Fits gas tanks with Midi (3.74") Aero style **non vented** gas caps.

20008 SOLD EACH Fits gas tanks with Midi (3.74") Aero style **vented** gas caps.

Chrome plated racing style gas caps can be used as a replacement for existing Aero style gas caps or to customize your stock tank.





Pop Up Custom Gas Caps



20120 SOLD EACH Fits custom applications.

Raw paintable pop up gas cap with weld in 2-5/16" OD steel bung.

20121 SOLD EACH Fits custom applications.

Raw paintable pop up gas cap with weld in 2-5/16" OD aluminum bung.

20122 SOLD EACH Fits custom applications.

Chrome pop up gas cap with weld in 2-5/16" OD steel bung.

20123 SOLD EACH Fits custom applications.

Chrome pop up gas cap with weld in 2-5/16" OD aluminum bung.

These pop up gas caps give your tank that smooth custom look. Just push in the cap, twist and the cap will pop up.

Replacement Caps Only

20182 SOLD EACH Raw finish pop up gas cap only.

20183 SOLD EACH Chrome finish pop up gas cap only.



Chrome Pop Up Gas Caps



20124 SOLD EACH Fits our screw in type gas tanks.

Chrome screw in type vented pop up gas cap.

20125 SOLD EACH Fits our screw in type gas tanks.

Chrome screw in type non vented pop up gas cap.

20126 SOLD AS SET Fits our screw in type gas tanks.

Chrome screw in type vented and non vented pop up gas caps.

These are very cool looking pop up caps. Just push in the cap, twist and the cap will pop up.

Black Pop Up Gas Cap



20187 SOLD EACH Fits our screw in type gas tanks.

Black screw in type vented pop up gas cap.

Black versions of our very cool looking pop up caps. Just push in the cap, twist and the cap will pop up.

Spinner Black Gas Cap



20188 SOLD EACH Fits our screw in type gas tanks.

Black screw in type vented spinner gas cap.



High Flow Petcock Left Side High Flow Petcock Right **Spigot**



20159 SOLD EACH Fits custom applications using 22mm internal thread, comes with nylon filter.

1 Litre per minute high flow Petcock with left side spigot. Comes with a new design of viton seal to solve the swelling problems associated with different types of fuel, including the lead free Ethanol type gas.

Side Spigot



20160 SOLD EACH Fits custom applications using 22mm internal thread, comes with nylon filter.

1 Litre per minute high flow Petcock with right side spigot. Comes with a new design of viton seal to solve the swelling problems associated with different types of fuel, including the lead free Ethanol type gas.

High Flow Petcock with Downward Facing Spigot



20161 SOLD EACH Fits custom applications using 22mm internal thread, comes with nylon filter.

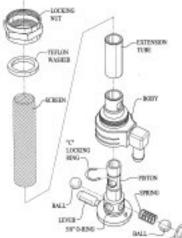
1 Litre per minute high flow Petcock with downward facing spigot. Comes with a new design of viton seal to solve the swelling problems associated with different types of fuel, including the lead free Ethanol type gas.

Petcocks









SWINGSW

20172 SOLD EACH Ball petcocks with backward facing hose barb.

SOLD EACH

Ball petcocks with downward facing hose barb.

20174 SOLD EACH

Ball petcocks with side facing hose barb.

Golan Products "NEW TECHNOLOGY" petcock. Made out of show chrome plated 360 brass with stainless steel ball bearings and components.

The ball bearing mechanism prevents a frozen valve, providing a secure seal in the "OFF" position, and our O-Ring seat secures any leaks from the petcock to the carburator, while giving you the feeling of a firm and positive action movement.

This new petcock can easily be modified for use in low and shallow tanks, without any problem, the petcock can be mounted on the very end of the tank or any other desired location on the tank.



Stainless Fuel Filter



17022 SOLD EACH
USA made show chrome plated fuel filter
with easy clean element for reuse.
0.875" long with 5-1/16" hose barbs
and a 10 micron 304 stainless filter element.
It won't restrict fuel flow to big carbs
and is just what you need to keep fuel

Vented Gas Tank Filler Bung

contamination out of your engine.



20157 SOLD EACH Fits custom applications.

Weld in **vented** gas tank filler bung, can be used when building your own custom made gas tank. Takes our screw in style vented gas caps.

Rear Tank Trim



161002 SOLD EACH Fits VTX 1300 models.

Add some shine and fill the void between the gas tank and your seat with this stylish chrome accent. With quick installation, keep the lines of your bike flowing and cover up those crude welds on the back of your tank.

Fuel Filter



17008 SOLD EACH Fits 5/16" Fuel line.

17009 SOLD EACH Fits 1/4" Fuel line.

Show chromed in line fuel filter. Comes with clear housing and washable filter element.

Gas Tank Filler Bung



20158 SOLD EACH Fits custom applications.

Weld in **non-vented** gas tank filler bung, can be used when building your own custom made gas tank. Takes our screw in style gas caps.

Round Hose Ends



83003 SOLD PACK OF 6 Chrome billet round hose ends for 1/4" and 5/16" ID hose.

83004 SOLD PACK OF 6 Chrome billet round hose ends for 3/8" ID hose.

Custom Billet Fuel Filter



17021 SOLD EACH Show Chrome billet fuel filter for 5/16" fuel lines.

Gas Tank Filler Bung



20156 SOLD EACH Fits custom applications.

Weld in gas tank filler bung, can be used when building your own custom made gas tank. Takes most Harley vented cam lock style gas caps.

Steel Braided Hose



83000 SOLD IN 10' ROLL 1/4" ID oil and braided neoprene hose (use 1/4" - 5/16" PT# 83003 hose ends).

83001 SOLD IN 10' ROLL 5/16" ID oil and braided neoprene hose (use 1/4 - 5/16" PT# 83003 hose ends).

83002 SOLD IN 10' ROLL 3/8" ID oil and braided neoprene hose (use 3/8" PT# 83004 hose ends).

These gas resistant hoses are seamless neoprene inside with a steel braided outside. Available in 3 different internal diameters and come in 10' rolls.



Cycle Tank Repair Kit





32001 SOLD AS KIT Standard gas tank repair kit.

Cycle fuel tank repair kits have been designed for the special needs of bikes and other small fuel tanks such as recreational vehicles, snowmobiles, outboards, generators, etc. Order a cycle fuel tank repair kit today, and experience its quality and durability for yourself. Each kit contains:

Marine Clean: to remove gum, sludge, varnish

Metal Ready: to remove rust & prepare tank for sealer

U.S. Standard Tank Sealer : creates a permanently sealed tank

Cloth Patch: for sealing large holes or reinforcing weak areas

Brush: for applying patching system to exterior of tank

Detailed Instructions: to take you easily through each step of tank restoration

The U.S. Standard Fuel Tank Sealer was formulated and developed due to the demand for a high-tech sealer impervious to all fuels, including the new stage II fuels which have a high alcohol content. It has superior strength and fuel resistance, and does not contain Methyl Ethyl Ketone, a highly flammable and deadly carcinogen (cancer-causing). U.S. Standard Fuel Tank Sealer is non-flammable and is environmentally safe.

Note: Must be shipped via ground transportation (FEDEX or UPS) - cannot be shipped air.



Heavy Duty Cycle Tank Repair Kit



32000 SOLD AS KIT Heavy duty gas tank repair kit.

These heavy duty Cycle fuel tank repair kits have been designed for those unfortunate customers who have had bad results from other inferior fuel tank sealers, we have developed these all new "Heavy Duty Cycle Tank Repair Kits ". They feature everything found in our regular Cycle Tank Repair Kits, plus a quart bottle of our famous Tank Strip to first remove that inferior coating that failed you. Each kit contains:

Tank Strip: to first remove poor quality coatings

Marine Clean: to remove gum, sludge, varnish

Metal Ready: to remove rust & prepare tank for sealer

U.S. Standard Tank Sealer : creates a permanently sealed tank

Cloth Patch: for sealing large holes or reinforcing weak areas

Brush: for applying patching system to exterior of tank

Detailed Instructions : to take you easily through each step of tank restoration

The U.S. Standard Fuel Tank Sealer was formulated and developed due to the demand for a high-tech sealer impervious to all fuels, including the new stage II fuels which have a high alcohol content. It has superior strength and fuel resistance, and does not contain Methyl Ethyl Ketone, a highly flammable and deadly carcinogen (cancer-causing). U.S. Standard Fuel Tank Sealer is non-flammable and is environmentally safe.

Note: Must be shipped via ground transportation (FEDEX or UPS) - cannot be shipped air.



Handlebar Programmable Speedo Kit



19023 SOLD AS KIT Fits custom applications.

This Thunder Heart 3-5/8" speedo is fully programmable for different wheel sizes. Speedo kit comes with a polished housing bracket for handlebar mounting, LED indicators for the turn signals, oil, high beam and neutral lights. The VDO gauge has a weatherproof and UV protective coating for a long service life.

Note: Use with our electronic wiring harness PT# 75073 and our rear wheel pick up PT# 19021.

Rear Wheel Speedo Pick up



19021 SOLD AS KIT Fits custom applications.

Polished billet Speedo Sensor / Rear wheel Inductive Pick up assembly for use with Programmable VDO Electric Speedo's. This pick up works by counting the bolt heads on your pulley or sprocket and allows you to use any size rear wheel.

Thunder Heart Electronic Wiring Harness with Controller



75073 SOLD AS KIT

Fits custom applications. Typically mounts under the gas tank, but can be mounted anywhere on the motorcycle.

Performs all fuse, relay and flasher functions in one small module. Electronic module uses surface mount technology and microprocessors which eliminate cumbersome relays and flashers. High-tech circuit interrupters are used to replace circuit breakers for a more compact and less complicated wiring harness. Industry standard AMP and Molex connecters reduce harness clutter and improve serviceability. Unit has a water resisant case and connectors for trouble free operation in all conditions. Diagnostic LED's indicate problems for easy trouble shooting. Controller has conventional brake light activation (soild "on", without flashing the turn signals). It also allows a dual filament bulb to be used three ways: tail, brake and turn light which excludes the need for a center brake light. Kit includes full harness, connectors. terminals, heat-shrink tubing and wiring diagram.

Note: Used with our handlebar speedo kit PT# 19023, and / or our plug in LED indicator unit PT# 19018.



LED Kit for use with Thunder Heart Wiring Harness



19018 SOLD AS KIT Fits custom applications with dash openings of 2-7/8" long x 7/8" wide.

Polished billet LED light strip, lets you keep all of your indicator lights with style. Light colors included 2 amber, 1 blue, 1 red and 1 green. Plugs into Thunder Hearts electronic wiring harness controller PT# 75073.

Handlebar BrackeTree[™]



Cycle Performance Products have made it easy for the **Metric Crusier Rider**! Take your pick of just about any tach or speedo and mount them to your handlebar or riser combination with their polished aluminum BrackeTree™ and ease on down the road. That's right, their brackets now fit most gauges with the advent of Pro-Loc™rubber isolators in different sizes.

19053 SOLD EACH Rubber isolator for all HD 2.5" mini

tach gauges.

Pro-Loc Rubber Isolators

Discription	Single BrackeTree 2-5/8" 3-3/8"	
Kawasaki Vulcan with HD style Stretch Risers	19029	19030
Kawasaki Vulcan with HD style P/B Risers	19033	19034
Kawasaki Vulcan with HD style 1" T-Bars	19039	19040
Kawasaki Vulcan with HD style 1-1/4" T-Bars	19043	19044
Kawasaki Vulcan with HD style 1-1/2" T-Bars	19047	19048
Kawasaki Vulcan with Standard Straight Risers	19074	19075
Yamaha Roadstar with Standard Straight Risers	19076	19077
Suzuki Boulevard with Standard Straight Risers	19078	19079
Honda VTX with Standard T-Bars	19080	19081
Honda VTX with Standard Pull Back Risers	19082	19083
Honda VTX with Standard Straight Risers	19084	19085

Note: All VDO 2.4" gauges require Pro-Loc rubber isolator PT# 19051 supplied each, must be ordered separately. 2.5" mini tach gauges require Pro-Loc rubber isolator PT# 19053 supplied each, must be ordered separately.



Electronic Mini Tachometer



19011 SOLD EACH Fits all 12V models.

Tachometer is 2-1/8" high and 2-3/8" in diameter with a chrome plated case and a polished bezel.

76119 SOLD PACK OF 10 Replacement bulbs.

Bullet Tachometer with White Face



119010 SOLD EACH
Bullet Tachometer - Black face with

1" handlebar clamp

119008 SOLD EACH
Bullet Tachometer - Black face with **1-1/4" handlebar clamp**

Our chromed, snub-nosed bullet design provides a sleek, yet compact housing for our 0 - 8000 rpm electronic tachometer, delivering accurate engine data to the rider. Our unique, universal design allows for nearly limitless mounting positions on most handlebars, and works with most windshields. The 3" diameter tachometer face is backlit for night riding. Tachometers come preassembled in housings ready to install with easy to follow detailed instructions. All necessary hardware is included.

Model Fitment:

Honda

Magna, Shadow Ace / Aero / Sabre / Spirit, VLX, VTX 1300, VTX 1300 retro and VTX 1800C / F / N / R / S

Kawasaki

1500/1600 Mean Streak, VN 800A / Classic / Drifter, VN 1500 Classic / Drifter, VN 1500 / 1600 Nomad, VN 1600 Classic, VN 2000 (2004 thru 2007), VN 900 Classic and VN 900 Custom.

Suzuki

Boulevard M109R, VL 800 Boulevard C50 / C52T, VL 1500 Boulevard C90 / C90T, Intruder 800, Intruder 1400, Intruder LC 1500, Marauder and Volusia.

Yamaha

Road Star (1999 thru 2007), Roadliner (2006 thru 2007), Royal Star (1996 thru 2001), Royal Star Tour Deluxe (2005 thru 2007), Stratoliner (2006 thru 2007), V-Star 650 Classic, V-Star 650 Custom, V-Star 1100 Classic, V-Star 1100 Custom, Venture (1999 thru 2007) and Warrior.

Bullet Tachometer with Black Face



119011 SOLD EACH
Bullet Tachometer - Black face with

1" handlebar clamp

119009 SOLD EACH
Bullet Tachometer - Black face with **1-1/4" handlebar clamp**

Our chromed, snub-nosed bullet design provides a sleek, yet compact housing for our 0 - 8000 rpm electronic tachometer, delivering accurate engine data to the rider. Our unique, universal design allows for nearly limitless mounting positions on most handlebars, and works with most windshields. The 3" diameter tachometer face is backlit for night riding. Tachometers come preassembled in housings ready to install with easy to follow detailed instructions. All necessary hardware is included.

Model Fitment:

Honda

Magna, Shadow Ace / Aero / Sabre / Spirit, VLX, VTX 1300, VTX 1300 retro and VTX 1800C / F / N / R / S

Kawasaki

1500/1600 Mean Streak, VN 800A / Classic / Drifter, VN 1500 Classic / Drifter, VN 1500 / 1600 Nomad, VN 1600 Classic, VN 2000 (2004 thru 2007), VN 900 Classic and VN 900 Custom.

Suzuki

Boulevard M109R, VL 800 Boulevard C50 / C52T, VL 1500 Boulevard C90 / C90T, Intruder 800, Intruder 1400, Intruder LC 1500, Marauder and Volusia.

Yamaha

Road Star (1999 thru 2007), Roadliner (2006 thru 2007), Royal Star (1996 thru 2001), Royal Star Tour Deluxe (2005 thru 2007), Stratoliner (2006 thru 2007), V-Star 650 Classic, V-Star 650 Custom, V-Star 1100 Classic, V-Star 1100 Custom, Venture (1999 thru 2007) and Warrior.





Sub-Sonic Mini Tach with 7 Color Display



NEW

119007 SOLD EACH

Sleek and compact our redesigned Sub-Sonic Mini Tach comes with a universal 1" handlebar clamp and choice of 7-color LED backlight. Beautifully chrome plated billet aluminum housing provides a stylish home for our accurate 0-8000 rpm electronic tachometer. A simple push of the button allows you to personalize your tachometer with the backlight of your choice (yellow, violet, red, green, blue, light blue and pale blue) or it can be set to rotate between all colors. Our unique tachometer attaches to any 1" handlebar and our special integrated handlebar clamp allows the electrical wires to exit through the clamp for a truly custom look. Tachometers come preassembled in housings ready to install with easy to follow detailed instructions. All necessary hardware is included. Measures 2.25" OD x 3.35" long.

Model Fitment:

Honda

Magna, Shadow Ace / Aero / Sabre / Spirit, VLX, VTX 1300, VTX 1300 retro and VTX 1800C / F / N / R / S

Kawasaki

1500/1600 Mean Streak, VN 800A / Classic / Drifter, VN 1500 Classic / Drifter, VN 1500 / 1600 Nomad, VN 1600 Classic, VN 2000 (2004 thru 2007), VN 900 Classic and VN 900 Custom.

Suzuki

Boulevard M109R, VL 800 Boulevard C50 / C52T, VL 1500 Boulevard C90 / C90T, Intruder 800, Intruder 1400, Intruder LC 1500, Marauder and Volusia.

Yamaha

Road Star (1999 thru 2007), Roadliner (2006 thru 2007), Royal Star (1996 thru 2001), Royal Star Tour Deluxe (2005 thru 2007), Stratoliner (2006 thru 2007), V-Star 650 Classic, V-Star 650 Custom, V-Star 1100 Classic, V-Star 1100 Custom, Venture (1999 thru 2007) and Warrior.

Bullet Tachometer with 7 Color Display - 1" clamp



119006 SOLD EACH

Our chromed, snub-nosed bullet design provides a sleek, yet compact housing for our 0 - 8000 rpm electronic tachometer, delivering accurate engine data to the rider. Our unique, universal design allows for nearly limitless mounting positions on most 1" handlebars, and works with most windshields. The 3" diameter tachometer face comes with a choice of 7-color LED backlight. A simple push of the button allows you to personalize your tachometer with the backlight of your choice (yellow, violet, red, green, blue, light blue and pale blue) or it can be set to rotate between all colors. Tachometers come preassembled in housings ready to install with easy to follow detailed instructions. All necessary hardware is included.

Model Fitment:

Honda

Magna, Shadow Ace / Aero / Sabre / Spirit, VLX, VTX 1300, VTX 1300 retro and VTX 1800C / F / N / R / S

Kawasaki

1500/1600 Mean Streak, VN 800A / Classic / Drifter, VN 1500 Classic / Drifter, VN 1500 / 1600 Nomad, VN 1600 Classic, VN 2000 (2004 thru 2007), VN 900 Classic and VN 900 Custom.

Suzuk

Boulevard M109R, VL 800 Boulevard C50 / C52T, VL 1500 Boulevard C90 / C90T, Intruder 800, Intruder 1400, Intruder LC 1500, Marauder and Volusia.

Yamaha

Road Star (1999 thru 2007), Roadliner (2006 thru 2007), Royal Star (1996 thru 2001), Royal Star Tour Deluxe (2005 thru 2007), Stratoliner (2006 thru 2007), V-Star 650 Classic, V-Star 650 Custom, V-Star 1100 Classic, V-Star 1100 Custom, Venture (1999 thru 2007) and Warrior.





Auto Meter® Pro-Cycle™ Electric Tachometers







19065 SOLD EACH

Fits custom applications. 2-5/8" (66.7mm) electric tachometer with 8,000 RPM range, works with all one or two pulse ignitions. These gauges are water and vibration resistant with beautifully chrome plated bezels and cases, they come with a black dial face, fluorescent red pointer and cobalt blue LED through the dial lighting. Matches our Auto Meter® Speedometer PT# 19062, use with our bracket trees on page 47 of our catalog.

19066 SOLD EACH

Fits custom applications.
2-5/8" (66.7mm) electric tachometer with 8,000 RPM range, works with all one or two pulse ignitions. These gauges are water and vibration resistant with beautifully chrome plated bezels and cases, they come with a white dial face, fluorescent red pointer and cobalt blue LED through the dial lighting. Matches our Auto Meter® Speedometer PT# 19063, use with our bracket trees on page 47 of our catalog.

Black Face Mini Electronic Speedometer



19067 SOLD EACH Will work with all transmissions with electronic sender units.

Beautifully chromed 1.889" diameter 140mph black face mini electronic speedometer with LED light, digital trip meter, easy push button recalibration & re-settable trip meter.

With years of racing experience behind them, Auto Meter $\!\!\! @$ style puts these units ahead of the pack.

Auto Meter® Pro-Cycle™ Electric Speedometers







SOLD EACH

19062 SOLD EACH

Fits custom applications.
2-5/8" (66.7mm) electric Speedometer.
120mph configuration with easy push button recalibration and million mile LCD odometer with resettable trip meter. Works with any electronic speed sensor. These gauges are water and vibration resistant with beautifully chrome plated bezels and cases, they come with a black dial face, fluorescent red pointer and cobalt blue LED through the dial lighting. Matches our Auto Meter® Tachometer PT# 19065, use with our bracket trees on page 47 of our catalog.

19063

Fits custom applications.
2-5/8" (66.7mm) electric Speedometer.
120mph configuration with easy push button recalibration and million mile LCD odometer with resettable trip meter. Works with any electronic speed sensor. These gauges are water and vibration resistant with beautifully chrome plated bezels and cases, they come with a white dial face, fluorescent red pointer and cobalt blue LED through the dial lighting. Matches our Auto Meter® Tachometer PT# 19066, use with our bracket trees on page 47 of our catalog.

With years of racing experience behind them, Auto Meter® style puts these units ahead of the pack.

PRO-CYCLE .

Cable Guide



67056 SOLD EACH
Chrome plated speedo drive bracket for routing clutch or speedo cables.



Custom Universal Round Oil Tank



21034 SOLD EACH

Fits custom applications. Raw steel finish.

21033 SOLD EACH

Fits custom applications. Chrome plated finish.

These oil tanks hold just over 4 quarts and have been specially made for custom applications. They measure 5-1/2" in diameter and 11-3/4" long. Just like our other made in the USA oil tanks they are TIG welded and pressure tested before being either beautifully chrome plated or left with a raw steel finish. These oil tanks require custom mounting brackets to be fabricated and use 1/8" NPT fittings for the oil line connections.

Heavy Duty Anti-Vibration Mountings



28003 SOLD PACK OF 5 Anti-vibration mounts with two 1/4" - 20 x 1/2" UNC studs. Perfect for mounting gas tanks, oil tanks, battery boxes, all kinds of electronics & many other custom applications to insulate them from vibration.

28004 SOLD PACK OF 10
Stronger than stock heavy duty antivibration mounts with two 1/4" - 20 x 1/2"
UNC studs and an internal wound spring that is welded to each stud plate and then heat sealed inside of the bonded rubber housing. These heavy duty rubber mounts with outlast any other mount available today.

Anti Vibration Mounts



28002 SOLD PACK OF 3 Fits custom applications. Anti Vibration Mounts with 5/16" UNF studs.

28001 SOLD PACK OF 3 Fits custom applications. Anti Vibration Mounts with 5/16" UNC studs.

Anti vibration mounts perfect for mounting gas tanks, oil tanks, battery boxes and all kinds of electronic parts to insulate them from vehicle vibrations.

Oil Tank Cap



21052 SOLD EACH Fits custom applications and bikes using side fill HD style oil tanks from 1965 to present.

Beautifully chrome plated side fill oil tank cap.

Oil Tank Mount Stud Cover



28006 SOLD EACH

Chrome aluminum oil tank rubber mount stud cover. Fits over the black rubber mount, adds a nice touch especially where the mounts are visible on wide tire frames.



Hose Barb Fitting



05211 SOLD EACH Chrome 1/4" x 5/16" hose barb fitting.

Hose Barb Fitting



05209 SOLD EACH Chrome 1/8" x 1/4" hose barb fitting.

Hose Barb Fitting



05208 SOLD EACH Chrome 1/8" x 5/16" hose barb fitting.

Hose Barb Fitting



05210 SOLD EACH Chrome 1/8" x 3/8" hose barb fitting.

Hose Barb Fitting



05201 SOLD EACH Chrome 1/8" NPT thread hose barb fitting use with 3/8" hose.

90 Degree Hose Barb



05217 SOLD EACH Chrome 1/8" x 1/4" 90 degree hose barb.

90 Degree Hose Barb



05213 SOLD EACH Chrome 1/8" x 3/8" 90 degree hose barb.

90 Degree Hose Barb



05214 SOLD EACH Chrome 1/4" x 5/16" 90 degree hose barb.

90 Degree Hose Barb



05212 SOLD EACH Chrome 1/8" x 5/16" 90 degree hose barb.

90 Degree Male to Female Oil Fitting Adapter



05205 SOLD EACH
Chrome oil pump adapter 1/8" x 1/8"
NPT 90 degree male to female oil fitting adapter.

90 Degree Female Oil Fitting Adapter



05204 SOLD EACH Chrome 1/8" x 1/8" NPT 90 degree female oil fitting adapter.

45 Degree Oil Fitting



05202 SOLD EACH Chrome 1/8" x 1/8" NPT 45 degree oil fitting.



1/8" Oil Pipe Extension



05206 SOLD EACH Chrome 1.50" long 1/8" oil pipe extension.

Steel Braided Hose



83000 SOLD IN 10' ROLL 1/4" ID oil and braided neoprene hose (use 1/4" - 5/16" PT# 83003 hose ends).

83001 SOLD IN 10' ROLL 5/16" ID oil and braided neoprene hose (use 1/4" - 5/16" PT# 83003 hose ends).

83002 SOLD IN 10' ROLL 3/8" ID oil and braided neoprene hose (use 3/8" PT# 83004 hose ends).

These gas resistant hoses are seamless neoprene inside with a steel braided outside. Available in 3 different internal diameters and come in 10' rolls.

1/8" Oil Pipe Extension



05207 SOLD EACH Chrome 3.00" long 1/8" oil pipe extension.

Round Hose Ends



83003 SOLD PACK OF 6 Chrome billet round hose ends for 1/4" and 5/16" ID hose.

83004 SOLD PACK OF 6 Chrome billet round hose ends for 3/8" ID hose.

Straight Oil Fitting Adapter



05203 SOLD EACH Chrome 1/8" x 1/8" NPT straight oil fitting adapter.

Pipe Plug



05215 SOLD EACH Chrome 1/8" pipe plug.

05216 SOLD EACH Chrome 1/4" pipe plug.



Kawasaki VN 900 Fender Spacers



111707 SOLD IN PAIRS
Fits Kawasaki VN 900 models using our 6.25" Nomad style fender PT# 11032, 11050 and Vulcan 2000 models using Britt fender PT# 111706.

These machined finish billet aluminum fender spacers are 98mm long, 11.75mm deep, 12.75mm wide and 85mm between center to center mounting holes.

Kawasaki VN 2000 Fender Spacers



111708 SOLD IN PAIRS
Fits Kawasaki VN 2000 models using using our 6.25" Nomad style fender
PT# 11032 and 11050.

These machined finish billet aluminum fender spacers are 98mm long, 27.30mm deep, 12.75mm wide and 85mm between center to center mounting holes.

Britt Signature Series Front Fenders

Kustomwerks and Scott Britt of Britt Motorsports have teamed up to offer a Signature Series of fenders. Scott Britt is nationally known for producing some of the most cutting edge metric custom bikes in the country. Late in 2006, the two companies collaborated in developing several new sheet metal offerings for V-star 1300 model, Vulcan 900 and 2000 models. Scott will be offering these same sheet metal products on several "Britt Signature Series" motorcycles that will be introduced to the market later this year. Whether you want to change the look of your current bike, or you want to be one of the lucky few to own one of Britt's limited production signature series motorcycles, we've got you covered.

Ridge Line & Smooth Nomad Front Fender



11032 SOLD EACH Steel Smooth Nomad 6.25" wide, 31.4" long front fender.

11050 SOLD EACH Steel Ridge Line Nomad 6.25" wide, 31.4" long front fender.

BIONATURE SEGRES



111706 SOLD EACH

Fits Kawasaki VN 2000 models from 2004 to present, Yamaha VS 1300 models from 2007 to present and custom applications.

What about a custom front fender to match that custom rear fender? This 6.75" wide front fender is made from 14 gauge steel and is phosphate etched so there is minimal preparation before painting. This fender is perfectly matched to be used with either 16" front wheels using 130/90/16 tires or 18" front wheels using 130/70/18 tires.

Note: Kawasaki models require fender spacers. **Ordered separately.**

111708 SOLD IN PAIRS Fits Kawasaki VN 2000 models.

Front and Rear Fender Fitment					
Make	Model	Part#	Description	Max Tire Size	
Kawasaki	Vulcan 2000	111706	Front Fender	130/70/18	
Kawasaki	Vulcan 900	111704 & 111712	Rear Fender	210/50/17	
Kawasaki	Vulcan 2000	111705 & 111715	Rear Fender	250/40/18	
Yamaha	Roadliner	111710	Front Fender	130/70/18	
Yamaha	Stratoliner	111710	Front Fender	130/70/18	
Yamaha	Roadliner	111717 & 111720	Rear Fender	250/40/18	
Yamaha	Stratoliner	111717 & 111720	Rear Fender	250/40/18	
Yamaha	V-Star 1300	111706	Front Fender	130/70/18	
Yamaha	V-Star 1300	111709 & 111721	Strutless Rear Fender	250/40/18	



Britt Signature Series Rear Fenders



Kustomwerks and Scott Britt of Britt Motorsports have teamed up to offer a Signature Series of fenders. Scott Britt is nationally known for producing some of the most cutting edge metric custom bikes in the country. Late in 2006, the two companies collaborated in developing several new sheet metal offerings for V-star 1300 model, Vulcan 900 and 2000 models. Scott will be offering these same sheet metal products on several "Britt Signature Series" motorcycles that will be introduced to the market later this year. Whether you want to change the look of your current bike, or you want to be one of the lucky few to own one of Britt's limited production signature series motorcycles, we've got you covered.

Vulcan 900 "Bolt On" Custom Rear Fender Vulcan 2000 "Bolt On" Custom Rear Fender



111704 SOLD EACH

Fits Kawasaki VN 900 models from 2006 to present.

Scott Britt, one of the biggest names in Metric Custom motorcycles, has come up with a way of visually changing your 2006 and later Vulcan 900.

This 10.25" wide fender is designed to allow the use of wide tires up to 210/50/17 while utilizing your stock fender struts - no modification required, bolt's right up. The fender features a custom tail light bucket that really cleans up the appearance of the fender and gives a fresh custom appearance to this model. This one piece 14 gauge steel wide rear fender is phosphate etched so there is a minimal amount of paint preparation.



111705 SOLD EACH

Fits Kawasaki VN 2000 models from 2004 to present.

Another quality Scott Britt custom fender. Pure custom at a budget price.

This 11.00" wide fender is designed to allow the use of wide tires up to 250/40/18 while utilizing your stock fender struts - **no modification required, bolt's right up**. The fender features a custom tail light bucket that really cleans up the appearance of the fender and gives a fresh custom appearance to this model. This one piece 14 gauge steel wide rear fender is phosphate etched so there is a minimal amount of paint preparation.



111709 SOLD EACH

Fits Yamaha V-Star 1300 models from 2007 to present.

Scott Britt got his start in custom metric's turning out some of the wildest Roadstars in the country. Scott has scored another home run by creating this Strutless fender.

This 11.00" one piece fender is designed to pick-up the stock strut mounting holes and will accommodate tires up to 250/40/18. The welded struts on this fender are blended to give a really clean appearance and a custom tail light bucket completes the look. Bolt this beauty on and presto - you've completely changed the look of your V-Star.

These 14 gauge steel rear fenders are phosphate etched so there is a minimal amount of paint preparation.

Note: minor cutting and drilling required.



Britt Signature Series Rear Fenders



Kustomwerks and Scott Britt of Britt Motorsports have teamed up to offer a Signature Series of fenders. Scott Britt is nationally known for producing some of the most cutting edge metric custom bikes in the country. Late in 2006, the two companies collaborated in developing several new sheet metal offerings for V-star 1300 model, Vulcan 900 and 2000 models. Scott will be offering these same sheet metal products on several "Britt Signature Series" motorcycles that will be introduced to the market later this year. Whether you want to change the look of your current bike, or you want to be one of the lucky few to own one of Britt's limited production signature series motorcycles, we've got you covered.

Vulcan 900 "Bolt On" Custom Rear Fender Vulcan 2000 "Bolt On" Custom Rear Fender



111712 SOLD EACH

Fits Kawasaki VN 900 models from 2006 to present. 10.25" wide rear fender **without** license plate box.

Scott Britt, one of the biggest names in Metric Custom motorcycles, has come up with a way of visually changing your 2006 and later Vulcan 900.

This 10.25" wide fender is designed to allow the use of wide tires up to 210/50/17 while utilizing your stock fender struts - **no modification required, bolt's right up** and gives a fresh custom appearance to this model. This one piece 14 gauge steel wide rear fender is phosphate etched so there is a minimal amount of paint preparation.



111715 SOLD EACH

Fits Kawasaki VN 2000 models from 2004 to present. 11.00" wide rear fender **without** license plate box.

Another quality Scott Britt custom fender. Pure custom at a budget price.

This 11.00" wide fender is designed to allow the use of wide tires up to 250/40/18 while utilizing your stock fender struts - **no modification required, bolt's right up** and gives a fresh custom appearance to this model. This one piece 14 gauge steel wide rear fender is phosphate etched so there is a minimal amount of paint preparation.

Yamaha V-Star 1300 Strutless Rear Fender



111721 SOLD EACH

Fits Yamaha V-Star 1300 models from 2007 to present. 11.00" wide rear fender without license plate box.

Scott Britt got his start in custom metric's turning out some of the wildest Roadstars in the country. Scott has scored another home run by creating this Strutless fender.

This 11.00" one piece fender is designed to pick-up the stock strut mounting holes and will accommodate tires up to 250/40/18. The welded struts on this fender are blended to give a really clean appearance. Bolt this beauty on and presto - you've completely changed the look of your V-Star.

These 14 gauge steel rear fenders are phosphate etched so there is a minimal amount of paint preparation.

Note: minor cutting and drilling required.



Britt Signature Series Front and Rear Fenders



Kustomwerks and Scott Britt of Britt Motorsports have teamed up to offer a Signature Series of fenders. Scott Britt is nationally known for producing some of the most cutting edge metric custom bikes in the country. Late in 2007, the two companies collaborated in developing several new sheet metal offerings for Roadliner and Stratoliner models. Scott will be offering these same sheet metal products on several "Britt Signature Series" motorcycles that will be introduced to the market later this year. Whether you want to change the look of your current bike, or you want to be one of the lucky few to own one of Britt's limited production signature series motorcycles, we've got you covered.

Roadliner and Stratoliner "Bolt On"
Custom Rear Fender



Roadliner and Stratoliner "Bolt On"
Custom Rear Fender



111720 SOLD EACH

Fits Yamaha Roadliner and Stratoliner models from 2006 to present. 11.00" custom rear fender **without** license plate box.

Another quality Scott Britt custom fender. Pure custom at a budget price.

This 11.00" wide fender is designed to allow the use of wide tires up to 250/40/18 while utilizing your stock fender struts - **no modification required, bolt's right up.** Gives a fresh custom appearance to this model. This one piece 14 gauge steel wide rear fender is phosphate etched so there is a minimal amount of paint preparation.

111717 SOLD EACH

Fits Yamaha Roadliner and Stratoliner models from 2006 to present. 11.00" custom rear fender with license plate box.

Another quality Scott Britt custom fender. Pure custom at a budget price.

This 11.00" wide fender is designed to allow the use of wide tires up to 250/40/18 while utilizing your stock fender struts - no modification required, bolt's right up. Comes with a welded license plate box (uses our license plate frame with DOT approved Half Moon LED stop and tail light PT#76192, order seperatley). Gives a fresh custom appearance to this model. This one piece 14 gauge steel wide rear fender is phosphate etched so there is a minimal amount of paint preparation.

Roadliner and Stratoliner Yamaha Front Fender



111710 SOLD FACH

Fits Yamaha Roadliner and Stratoliner XV 1900 models from 2006 to present and custom applications.

What about a custom front fender to match that custom rear fender? This 6.25" wide front fender is made from 14 gauge steel and is phosphate etched so there is minimal preparation before painting. This fender is perfectly matched to be used with either 16" front wheels using 130/90/16 tires or with the stock 18" front wheel and 130/70/18 tires.



These heavy duty fenders are made from 0.080" (14 gauge) steel. They are formed in one piece for added strength. Unlike the normal two piece welded fenders these won't split or crack down the middle. The fenders have been phosphate etched to help prevent corrosion and to give a good surface for primers to adhere. They are available in two widths and several different styles. All front fenders are supplied raw and un-drilled for custom applications.

Note: 4.75" fenders are used on Narrow Glide front ends with 19" or 21" wheels, will fit Wide Glide front ends if fender spacers are used. 6.25" fenders are for Wide Glide front ends using 16" wheels. Always check fender fit and installation before painting.

Ridge Line & Smooth Spur Front Fenders

Ridge Line & Smooth Savage Front Fenders



11041 SOLD EACH

Steel Smooth Spur 4.75" wide, 26.5" long front fender.

11042 SOLD EACH

Steel Smooth Spur 6.25" wide, 26.5" long front fender.

11059 SOLD EACH

Steel Ridge Line Spur 4.75" wide, 26.5" long front fender.

11060 SOLD EACH

Steel Ridge Line Spur 6.25" wide, 26.5" long front fender.



11037 SOLD EACH

Steel Smooth Savage 4.75" wide, 26.5" long front fender.

11055 SOLD EACH

Steel Ridge Line Savage 4.75" wide, 26.5" long front fender.

Ridge Line & Smooth Cafe Front Fenders



11035 SOLD EACH

Steel Smooth Cafe 4.75" wide, 28" long front fender.

11036 SOLD EACH

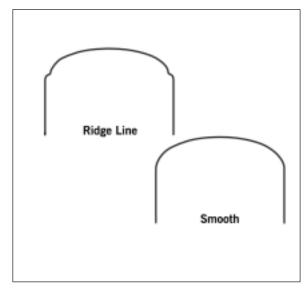
Steel Smooth Cafe 6.25" wide, 28" long front fender.

11053 SOLD EACH

Steel Ridge Line Cafe 4.75" wide, 28" long front fender.

11054 SOLD EACH

Steel Ridge Line Cafe 6.25" wide, 28" long front fender.





These heavy duty fenders are made from either 0.080" (14 gauge) steel or 0.12" aluminum. They are formed in one piece for added strength. Unlike the normal two piece welded fenders these won't split or crack down the middle. The steel fenders have been phosphate etched to help prevent corrosion and to give a good surface for primers to adhere. They are available in two widths and several different styles. All front fenders are supplied raw and un-drilled for custom applications.

Note: 4.75" fenders are used on Narrow Glide front ends with 19" or 21" wheels, will fit Wide Glide front ends if fender spacers are used. 6.25" fenders are for Wide Glide front ends using 16" wheels. Always check fender fit and installation before painting.

Ridge Line & Smooth Custom Front Fender



11001 SOLD EACH

Aluminum Smooth Custom 4.75" wide, 36.6" long front fender.

11029 SOLD EACH

Steel Smooth Custom 4.75" wide, 36.6" long front fender.

11030 SOLD EACH

Steel Smooth Custom 6.25" wide, 36.6" long front fender.

11047 SOLD EACH

Steel Ridge Line Custom 4.75" wide, 36.6" long front fender.

11048 SOLD EACH

Steel Ridge Line Custom 6.25" wide, 36.6" long front fender.

Ridge Line & Smooth Spartan Front Fender



11005 SOLD EACH

Aluminum Smooth Spartan 4.75" wide, 31.6" long front fender.

11033 SOLD EACH

Steel Smooth Spartan 4.75" wide, 31.6" long front fender.

11034 SOLD EACH

Steel Smooth Spartan 6.25" wide, 31.6" long front fender.

11051 SOLD EACH

Steel Ridge Line Spartan 4.75" wide, 31.6" long front fender.

11052 SOLD EACH

Steel Ridge Line Spartan 6.25" wide, 31.6" long front fender.

Ridge Line & Smooth Nomad Front Fender



11003 SOLD EACH

Aluminum Smooth Nomad 4.75" wide, 31.4" long front fender.

11031 SOLD EACH

Steel Smooth Nomad 4.75" wide, 31.4" long front fender.

11032 SOLD EACH

Steel Smooth Nomad 6.25" wide, 31.4" long front fender.

11049 SOLD EACH

Steel Ridge Line Nomad 4.75" wide, 31.4" long front fender.

11050 SOLD EACH

Steel Ridge Line Nomad 6.25" wide, 31.4" long front fender.

Ridge Line & Smooth Mako Front Fender



11039 SOLD EACH

Steel Smooth Mako 4.75" wide, 28.5" long front fender.

11040 SOLD EACH

Steel Smooth Mako 6.25" wide, 28.5" long front fender.

11057 SOLD EACH

Steel Ridge Line Mako 4.75" wide, 28.5" long front fender.

11058 SOLD EACH

Steel Ridge Line Mako 6.25" wide, 28.5" long front fender.



These fenders are made from 0.060" (16 guage) steel and are formed in one piece for added strength. Unlike the normal two piece welded fenders these won't split or crack down the middle. The fenders have been phosphate etched to help prevent corrosion and to give a good surface for primers to adhere. All front fenders are supplied raw and un-drilled for custom applications.

Note: Always check fender fit and installation before painting.

Stretched Ridge Line and Smooth Custom Front Fenders



11043 SOLD EACH

Steel Stretched Smooth Custom 4.90" wide, 38.55" long front fender.

11061 SOLD EACH

Steel Ridge Line Smooth Custom 4.90" wide, 38.55" long front fender.

Fenders give approx 168 degree wheel coverage and fit up to 19" wheel rims using a maximum tire size of 90x90x19

Stretched Ridge Line Rebel Front Fender



11063 SOLD EACH

Steel Ridge Line Smooth Rebel 4.90" wide, 38.4" long front fender.

Fenders give approx 168 degree wheel coverage and fit up to 19" wheel rims using a maximum tire size of 90 x 90 x 19

Stretched Ridge Line and Smooth Liberator Front Fenders



11044 SOLD EACH

Steel Stretched Smooth Liberator 4.90" wide, 38.4" long front fender.

11062 SOLD EACH

Steel Ridge Line Smooth Liberator 4.90" wide, 38.4" long front fender.

Fenders give approx 168 degree wheel coverage and fit up to 19" wheel rims using a maximum tire size of 90x90x19

Stretched Ridge Line and Smooth Drifter Front Fenders



11046 SOLD EACH

Steel Stretched Smooth Drifter 4.90" wide, 38.4" long front fender.

11064 SOLD EACH

Steel Ridge Line Smooth Drifter 4.90" wide, 38.4" long front fender.

Fenders give approx 168 degree wheel coverage and fit up to 19" wheel rims using a maximum tire size of 90x90x19



Saracen Front Fender

11393 SOLD EACH

Fits 19" or 21" wheels on Narrow Glide front end, can also be used on Wide Glide front ends if fender spacers are used. Fender is **4.25" wide and 34" long.**

11402 SOLD EACH

Fits 19" or 21" wheels on Narrow Glide front end, can also be used on Wide Glide front ends if fender spacers are used. Fender is **5.50" wide and 34" long.**

Heavy duty front fender made from 0.080" (14 gauge) steel and formed in one piece for added strength. Unlike the two piece welded fenders these won't split or crack down the middle. The fenders have been phosphate etched to help prevent corrosion and to give a good surface for primers to adhere. They are supplied raw and un-drilled for custom applications.





11398 SOLD EACH

Fits custom applications, fender is **4.25" wide, 6.48" wide** between the left and right side mounting points and **32.2" long.**

11368 SOLD EACH

Fits custom applications, fender is **4.75" wide, 6.48" wide** between the left and right side mounting points and **32.2" long.**

11403 SOLD EACH

Fits custom applications, fender is **5.50" wide, 6.48" wide** between the left and right side mounting points and **32.2" long.**

Heavy duty shorty front fender for 21" rims, made from 0.080" (14 gauge) steel and formed in one piece for added strength. Unlike the two piece welded fenders these won't split or crack down the middle. The fenders have been phosphate etched to help prevent corrosion and to give a good surface for primers to adhere. They are supplied raw and un-drilled for custom applications.





Long Boy Front Fender



11392

SOLD EACH

Fits 19" or 21" wheels on Narrow Glide front end, can also be used on Wide Glide front ends if fender spacers are used. Fender is **4.25" wide and 43.5"** long.

11370 SOLD EACH

Fits 19" or 21" wheels on Narrow Glide front end, can also be used on Wide Glide front ends if fender spacers are used. Fender is **4.75" wide and 43.5"** long.

11399 SOLD EACH

Fits 19" or 21" wheels on Narrow Glide front end, can also be used on Wide Glide front ends if fender spacers are used. Fender is **5.50" wide and 43.5" long.**

Heavy duty front fenders made from 0.080" (14 gauge) steel and formed in one piece for added strength. Unlike the two piece welded fenders these won't split or crack down the middle. The fenders have been phosphate etched to help prevent corrosion and to give a good surface for primers to adhere. They are supplied raw and un-drilled for custom applications.



Note: Always check fender fit and installation before painting.



Custom 21" Front Fenders



11391 SOLD EACH

Custom 4.25" front fender ready to be trimmed to your own individual taste. Fits 19" or 21" wheels on Narrow Glide front end, can also be used on Wide Glide front ends if fender spacers are used. Fender is 4.25" wide and 47.74" long.

11400 SOLD EACH

Custom 4.75" front fender ready to be trimmed to your own individual taste. Fits 19" or 21" wheels on Narrow Glide front end, can also be used on Wide Glide front ends if fender spacers are used. Fender is 4.75" wide and 47.74" long.

11401 SOLD EACH

Custom 5.50" front fender ready to be trimmed to your own individual taste. Fits 19" or 21" wheels on Narrow Glide front end, can also be used on Wide Glide front ends if fender spacers are used. Fender is 5.50" wide and 47.74" long.

Heavy duty front fenders made from 0.080" (14 gauge) steel and formed in one piece for added strength. Unlike the two piece welded fenders these won't split or crack down the middle. The fenders have been phosphate etched to help prevent corrosion and to give a good surface for primers to adhere. They are supplied raw, un-trimmed and un-drilled for custom applications.



Ribbed Steel Fender



11600 SOLD EACH **Fits 19"** wheels on Narrow Glide front ends for that OLD SCHOOL look. Fender is 4.75" wide and 38.50" long.

11601 SOLD EACH **Fits 21"** wheels on Narrow Glide front ends for that OLD SCHOOL look. Fender is 4.75" wide and 38.50" long.

Extra Wide Heavy Duty Rear Fender



11383 SOLD EACH Fits custom applications.

This steel rear fender was designed not to split, its made from one piece in 0.060" (16 gauge) steel which has been phosphate etched to help prevent corrosion and to give a good base for primers to adhere. The fender is 9" wide, has a more rounded profile across the top to match with today's lower profile tires, a rolled edge along the sides to give a more stylish look and an ignition module mounting position already set in. Will accommodate big wheel conversions with tires up to 225mm wide.

Round Top Rigid Rear Fenders



11371 SOLD EACH
Custom 9.00" Rigid rear fender ready to be trimmed to your own individual taste. Fits Rigid style frames using up to 200mm wide rear tires. Fender is 9.00" wide and 39.33" long with a radius of 13-5/8".

11374 SOLD EACH

Custom 11.00" Rigid rear fender ready to be trimmed to your own individual taste. Fits Rigid style frames using up to 250mm wide rear tires. Fender is 11.00" wide and 39.33" long with a radius of 13-5/8"

11387 SOLD EACH

Custom 12.50" Rigid rear fender ready to be trimmed to your own individual taste. Fits Rigid style frames using up to 280mm wide rear tires. Fender is 12.50" wide and 39.33" long with a radius of 13-5/8".

11413 SOLD EACH

Custom 13.5" Rigid rear fender ready to be trimmed to your own individual taste. Fits Rigid-style frames using up to 300mm wide rear tires. Fender is 13.50" wide and 43.38" long with a radius of 13-5/8".

11436 SOLD EACH

Custom 14.25" Rigid rear fender ready to be trimmed to your own individual taste. Fits Rigid-style frames using up to 330mm wide rear tires. Fender is 13.25" wide and 43.38" long.

Heavy duty 9.00", 11.00", 12.50", 13.50" and 14.25" rear fenders for Rigid style frames. Fenders are made from 0.080" (14 gauge) steel and formed in one piece for added strength. Unlike the two piece welded fenders these won't split or crack down the middle. The fenders have been phosphate etched to help prevent corrosion and to give a good surface for primers to adhere. They are supplied raw and un-drilled for custom applications.



Rigid Rear Fender without Chain Cut



11414 SOLD EACH
Custom 13.50" Rigid rear fender
trimmed to length but without chain cut
so you can trim it to your own individual
taste. Fits Rigid-style frames using up
to 300mm wide rear tires. Fender is **13.50" wide and 40.25" long.**

11437 SOLD EACH Custom 14.25" Rigid rear fender trimmed to length but without chain cut so you can trim it to your own individual taste. Fits Rigid-style frames using up to 330mm wide rear tires. Fender is

14.25" wide and 40.25" long.

Heavy duty 13.50" and 14.25" rear fender for Rigid style frames. Fender is made from 0.080" (14 gauge) steel and formed in one piece for added strength. Unlike the two piece welded fenders these won't split or crack down the middle. The fenders have been phosphate etched to help prevent corrosion and to give a good surface for primers to adhere. They are supplied raw and un-drilled for custom applications.

Left Side Drive Rigid Rear Fenders



11372 SOLD EACH
Fits Rigid style **left side drive** frames using up to 200 wide rear tires, fender is **9.00" wide and 39.33" long.**

11373 SOLD EACH Fits Rigid style **left side drive** frames using up to 250 wide rear tires, fender is **11.00" wide and 39.33" long.**

11388 SOLD EACH

Fits Rigid style **left side drive** frames using up to 280mm wide rear tires, fender is **12.50**" wide and **39.33**" long.

11415 SOLD EACH Fits Rigid style **left side drive** frames using up to 300mm wide rear tires, fender is **13.50**" wide and **40.25**" long.

Heavy duty 9.00", 11.00", 12.50" and 13.50" rear fenders for Rigid style frames. Fenders are made from 0.080" (14 gauge) steel and formed in one piece for added strength. Unlike the two piece welded fenders these won't split or crack down the middle. The fenders have been phosphate etched to help prevent corrosion and to give a good surface for primers to adhere. They are supplied raw and un-drilled for custom applications.

Right Side Drive Rigid Rear Fenders



11396 SOLD EACH
Fits Rigid style **right side drive** frames using up to 250mm wide rear tires, fender is **11.00**" wide and **39.33**" long.

11397 SOLD EACH Fits Rigid style **right side drive** frames using up to 280mm wide rear tires, fender is **12.50**" wide and **39.33**" long.

11416 SOLD EACH

Fits Rigid style **right side drive** frames using up to 300mm wide rear tires, fender is **13.50**° wide and **40.25**° long.

11438 SOLD EACH Fits Rigid style **right side drive** frames using up to 330mm wide rear tires, fender is **14.25**" wide and **40.25**" long.

Heavy duty 11.00", 12.50", 13.50" and 14.25" right side drive rear fenders for Rigid style frames. Fenders are made from 0.080" (14 gauge) steel and formed in one piece for added strength. Unlike the two piece welded fenders these won't split or crack down the middle. The fenders have been phosphate etched to help prevent corrosion and to give a good surface for primers to adhere. They are supplied raw and un-drilled for custom applications.

Crusader Softail Style Rear Fender



11394 SOLD EACH Fits Softail-style frames. **Fender is 7.25**" wide and **24.99**" long.

Heavy duty 7.25" rear fender for Softail-style frames. Fenders are made from 0.080" (14 gauge) steel and formed in one piece for added strength. Unlike the two piece welded fenders these won't split or crack down the middle. The fenders have been phosphate etched to help prevent corrosion and to give a good surface for primers to adhere. They are supplied raw and un-drilled for custom applications.





Custom Round Top Softail Style Rear Fenders



11375 SOLD EACH

Custom 9.00" rear fender ready to be trimmed to your own individual taste. Fits up to 200mm wide rear tires. Fender is **9.00" wide and 46.75"** long.

11440 SOLD EACH

Custom 10.25" rear fender ready to be trimmed to your own individual taste. Fits up to 240mm wide rear tires. Fender is 10.25" wide and 45.88" long.

11377 SOLD EACH

Custom 11.00" rear fender ready to be trimmed to your own individual taste. Fits up to 250mm wide rear tires. Fender is 11.00" wide and 46.75" long.

11389 SOLD EACH

Custom 12.50" Softail style rear fender ready to be trimmed to your own individual taste. Fits Softail-style frames using up to 280mm wide rear tires. Fender is 12.50" wide and 45.88" long.

11404 SOLD EACH

Custom 13.50" Softail style rear fender ready to be trimmed to your own individual taste. Fits Softail-style frames using up to 330mm wide rear tires. Fender is 13.50" wide and 45.88" long.

Heavy duty 9.00", 10.25", 11.00", 12.50" and 13.50" rear fenders for Softail-style frames. Fenders are made from 0.080" (14 gauge) steel and formed in one piece for added strength. Unlike the two piece welded fenders these won't split or crack down the middle. The fenders have been phosphate etched to help prevent corrosion and to give a good surface for primers to adhere. They are supplied raw, un-trimmed and un-drilled for custom applications.

Round Top Softail Style Rear Fenders



11376 SOLD EACH

Fits Softail-style frames using up to 200 wide rear tires, fender is **9.00**" wide and **33.90**" long.

11441 SOLD EACH

Fits up to 240 wide rear tires, fender is **10.25" wide and 33.90" long**.

11378 SOLD EACH

Fits Softail-style frames using up to 250 wide rear tires, fender is **11.00**" wide and **33.90**" long.

11390 SOLD EACH

Fits Softail-style frames using up to 280mm wide rear tires, fender is **12.50**" wide and **31.57**" long.

11405 SOLD EACH

Fits Softail-style frames using up to 330 wide rear tires, fender is **13.50**" wide and **31.57**" long.

Heavy duty 9.00", 10.25", 11.00", 12.50" and 13.50" rear fenders for Softail-style frames. Fenders are made from 0.080" (14 gauge) steel and formed in one piece for added strength. Unlike the two piece welded fenders these won't split or crack down the middle. The fenders have been phosphate etched to help prevent corrosion and to give a good surface for primers to adhere. They are supplied raw and un-drilled for custom applications.



Round Top Softail Rear Fenders with License Plate Frame & Stop / Tail light



11442 SOLD EACH

Fits Softail-style frames using up to 240 wide rear tires, fender is 10.25" wide and 33.90" long. Includes chrome CNC machined license plate frame with DOT approved Half Moon LED stop and tail light.

11443 SOLD EACH

Fits Softail-style frames using up to 250 wide rear tires, fender is 11.00" wide and 33.90" long. Includes chrome CNC machined license plate frame with DOT approved Half Moon LED stop and tail light.

11444 SOLD EACH

Fits Softail-style frames using up to 280mm wide rear tires, fender is 12.50" wide and 31.57" long. Includes chrome CNC machined license plate frame with DOT approved Half Moon LED stop and tail light.

11445 SOLD EACH

Fits Softail-style frames using up to 330 wide rear tires, fender is 13.50" wide and 31.57" long. Includes chrome CNC machined license plate frame with DOT approved Half Moon LED stop and tail light.

Heavy duty 9.00", 10.25", 11.00", 12.50" and 13.50" rear fenders with **license plate box** for Softail-style frames. Fenders are made from 0.080" (14 gauge) steel and formed in one piece for added strength. Unlike the two piece welded fenders these won't split or crack down the middle. The fenders have been phosphate etched to help prevent corrosion and to give a good surface for primers to adhere. They are supplied raw and un-drilled for custom applications. Includes chrome CNC machined license plate frame with DOT approved Half Moon LED stop and tail light.



These heavy duty fenders are made from either 0.080" (14 gauge) steel or 0.12" aluminum. They are formed in one piece for added strength. Unlike the normal two piece welded fenders these won't split or crack down the middle. The steel fenders have been phosphate etched to help prevent corrosion and to give a good surface for primers to adhere. They are available in four widths and several different styles. All rear fenders are supplied raw and un-drilled for custom applications.

Note: Always check fender fit and installation before painting.

Ridge Line & Smooth Custom Rear Fenders





11067 SOLD EACH

Aluminum Smooth Custom 9.00" wide, 38.75" long rear fender.

11069 SOLD EACH

Aluminum Smooth Custom 11.00" wide, 38.75" long rear fender.

11145 SOLD EACH

Steel Smooth Custom 7.25" wide, 38.75" long rear fender.

11146 SOLD EACH

Steel Smooth Custom 8.50" wide, 38.75" long rear fender.

11147 SOLD EACH

Steel Smooth Custom 9.00" wide, 38.75" long rear fender.

11149 SOLD EACH

Steel Smooth Custom 11.00" wide, 38.75" long rear fender.

11185 SOLD EACH

Steel Ridge Line Custom 7.25" wide, 38.75" long rear fender.

11186 SOLD EACH

Steel Ridge Line Custom 8.50" wide, 38.75" long rear fender.

11187 SOLD EACH

Steel Ridge Line Custom 9.00" wide, 38.75" long rear fender.

11189 SOLD EACH

Steel Ridge Line Custom 11.00" wide, 38.75" long rear fender.



11082 SOLD EACH

Aluminum Smooth Sentry 9.00" wide, 33.7" long rear fender.

11084 SOLD EACH

Aluminum Smooth Sentry 11.00" wide, 33.7" long rear fender.

11160 SOLD EACH

Steel Smooth Sentry 7.25" wide, 33.7" long rear fender.

11161 SOLD EACH

Steel Smooth Sentry 8.50" wide, 33.7" long rear fender.

11162 SOLD EACH

Steel Smooth Sentry 9.00" wide, 33.7" long rear fender.

11164 SOLD EACH

Steel Smooth Sentry 11.00" wide, 33.7" long rear fender.

11200 SOLD EACH

Steel Ridge Line Sentry 7.25" wide, 33.7" long rear fender.

11201 SOLD EACH

Steel Ridge Line Sentry 8.50" wide, 33.7" long rear fender.

11202 SOLD EACH

Steel Ridge Line Sentry 9.00" wide, 33.7" long rear fender.

11204 SOLD EACH

Steel Ridge Line Sentry 11.00" wide, 33.7" long rear fender.



These heavy duty fenders are made from either 0.080" (14 gauge) steel or 0.12" aluminum. They are formed in one piece for added strength. Unlike the normal two piece welded fenders these won't split or crack down the middle. The steel fenders have been phosphate etched to help prevent corrosion and to give a good surface for primers to adhere. They are available in four widths and several different styles. All rear fenders are supplied raw and un-drilled for custom applications.

Note: Always check fender fit and installation before painting.

Ridge Line & Smooth Classic Rear Fenders

Ridge Line & Smooth Stretched Classic Rear Fenders





Aluminum Smooth Classic 9.00" wide, 33.7" long rear fender.

11074 SOLD EACH

Aluminum Smooth Classic 11.00" wide, 33.7" long rear fender.

11150 SOLD EACH

Steel Smooth Classic 7.25" wide, 33.7" long rear fender.

11151 SOLD EACH

Steel Smooth Classic 8.50" wide, 33.7" long rear fender.

11152 SOLD EACH

Steel Smooth Classic 9.00" wide, 33.7" long rear fender.

11154 SOLD EACH

Steel Smooth Classic 11.00" wide, 33.7" long rear fender.

11190 SOLD EACH

Steel Ridge Line Classic 7.25" wide, 33.7" long rear fender.

11191 SOLD EACH

Steel Ridge Line Classic 8.50" wide, 33.7" long rear fender.

11192 SOLD EACH

Steel Ridge Line Classic 9.00" wide, 33.7" long rear fender.

11194 SOLD EACH

Steel Ridge Line Classic 11.00" wide, 33.7" long rear fender.



11155 SOLD EACH

Steel Smooth Stretched Classic 7.25" wide, 36.7" long rear fender.

11156 SOLD EACH

Steel Smooth Stretched Classic 8.50" wide, 36.7" long rear fender.

11157 SOLD EACH

Steel Smooth Stretched Classic 9.00" wide, 36.7" long rear fender.

11159 SOLD EACH

Steel Smooth Stretched Classic 11.00" wide, 36.7" long rear fender.

11195 SOLD EACH

Steel Ridge Line Stretched Classic 7.25" wide, 36.7" long rear fender.

11196 SOLD EACH

Steel Ridge Line Stretched Classic 8.50" wide, 36.7" long rear fender.

11197 SOLD EACH

Steel Ridge Line Stretched Classic 9.00" wide, 36.7" long rear fender.

11199 SOLD EACH

Steel Ridge Line Stretched Classic 11.00" wide, 36.7" long rear fender.



These heavy duty fenders are made from 0.080" (14 gauge) steel. They are formed in one piece for added strength. Unlike the normal two piece welded fenders these won't split or crack down the middle. The fenders have been phosphate etched to help prevent corrosion and to give a good surface for primers to adhere. They are available in four widths and several different styles. All rear fenders are supplied raw and un-drilled for custom applications.

Note: Always check fender fit and installation before painting.

Ridge Line & Smooth Sabre Rear Fenders

Ridge Line & Smooth Sport Rear Fenders



11180 SOLD EACH

Steel Smooth Sabre 7.25" wide, 32.79" long rear fender.

11181 SOLD EACH

Steel Smooth Sabre 8.50" wide, 32.79" long rear fender.

11182 SOLD EACH

Steel Smooth Sabre 9.00" wide, 32.79" long rear fender.

11184 SOLD EACH

Steel Smooth Sabre 11.00" wide, 32.79" long rear fender.

11220 SOLD EACH

Steel Ridge Line Sabre 7.25" wide, 32.79" long rear fender.

11221 SOLD EACH

Steel Ridge Line Sabre 8.50" wide, 32.79" long rear fender.

11222 SOLD EACH

Steel Ridge Line Sabre 9.00" wide, 32.79" long rear fender.

11224 SOLD EACH

Steel Ridge Line Sabre 11.00" wide, 32.79" long rear fender.



11165 SOLD EACH

Steel Smooth Sport 7.25" wide, 33.7" long rear fender.

11166 SOLD EACH

Steel Smooth Sport 8.50" wide, 33.7" long rear fender.

11167 SOLD EACH

Steel Smooth Sport 9.00" wide, 33.7" long rear fender.

11169 SOLD EACH

Steel Smooth Sport 11.00" wide, 33.7" long rear fender.

11205 SOLD EACH

Steel Ridge Line Sport 7.25" wide, 33.7" long rear fender.

11206 SOLD EACH

Steel Ridge Line Sport 8.50" wide, 33.7" long rear fender.

11207 SOLD EACH

Steel Ridge Line Sport 9.00" wide, 33.7" long rear fender.

11209 SOLD EACH

Steel Ridge Line Sport 11.00" wide, 33.7" long rear fender.



These heavy duty fenders are made from 0.080" (14 gauge) steel. They are formed in one piece for added strength. Unlike the normal two piece welded fenders these won't split or crack down the middle. The fenders have been phosphate etched to help prevent corrosion and to give a good surface for primers to adhere. They are available in four widths and several different styles. All rear fenders are supplied raw and un-drilled for custom applications.

Note: Always check fender fit and installation before painting.

Ridge Line & Smooth Pro Rear Fenders



11170 SOLD EACH

Steel Smooth Pro 7.25" wide, 29.6" long rear fender.

11171 SOLD EACH

Steel Smooth Pro 8.50" wide, 29.6" long rear fender.

11172 SOLD EACH

Steel Smooth Pro 9.00" wide, 29.6" long rear fender.

11174 SOLD EACH

Steel Smooth Pro 11.00" wide, 29.6" long rear fender.

11210 SOLD EACH

Steel Ridge Line Pro 7.25" wide, 29.6" long rear fender.

11211 SOLD EACH

Steel Ridge Line Pro 8.50" wide, 29.6" long rear fender.

11212 SOLD EACH

Steel Ridge Line Pro 9.00" wide, 29.6" long rear fender.

11214 SOLD EACH

Steel Ridge Line Pro 11.00" wide, 29.6" long rear fender.

Ridge Line & Smooth Pro Stretched Rear Fenders



11175 SOLD EACH

Steel Smooth Pro Stretched 7.25" wide, 32.6" long rear fender.

11176 SOLD EACH

Steel Smooth Pro Stretched 8.50" wide, 32.6" long rear fender.

11177 SOLD EACH

Steel Smooth Pro Stretched 9.00" wide, 32.6" long rear fender.

11179 SOLD EACH

Steel Smooth Pro Stretched 11.00" wide, 32.6" long rear fender.

11215 SOLD EACH

Steel Ridge Line Pro Stretched 7.25" wide, 32.6" long rear fender.

11216 SOLD EACH

Steel Ridge Line Pro Stretched 8.50" wide, 32.6" long rear fender.

11217 SOLD EACH

Steel Ridge Line Pro Stretched 9.00" wide, 32.6" long rear fender.

11219 SOLD EACH

Steel Ridge Line Pro Stretched 11.00" wide, 32.6" long rear fender.



Heavy Duty Custom Flat Rear Fenders



11329 SOLD EACH

6" wide flat fender for custom applications.

11330 SOLD EACH

7.5" wide flat fender for custom applications.

11331 SOLD EACH

8.5" wide flat fender for custom applications.

11332 SOLD EACH

9" wide flat fender for custom applications.

These made in the USA heavy duty 0.080" (14 gauge) raw steel fenders are designed to fit Rigid style frames but can be used for other custom applications.


Tilt Back Sissy Bar



Straight Back Sissy Bar

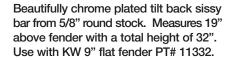


7.5" to 9" Flat Rear Fender Braces



11323 SOLD EACH Fits 7.5" wide flat rear fenders.

11327 SOLD EACH Fits Rigid style frames with 9" wide flat fenders.



11328 SOLD EACH Fits Rigid style frames with 9" wide flat fenders.

Beautifully chrome plated straight back sissy bar from 5/8" round stock. Measures 17-1/4" above fender with a total height of 32-1/2". Use with KW 9" flat fender PT# 11332.



11324 SOLD EACH Fits 8.5" wide flat rear fenders.

Fatbob Style Fender Support



11322 SOLD EACH Fits Fatbob style rear fenders.

5" & 6" Flat Fender Brace



11326 SOLD EACH Fits 5" & 6" wide flat fenders.



11325 SOLD EACH Fits 9" wide flat rear fenders.



Billet Fender Spacers



11500 SOLD IN PAIRS 1.00" billet fender spacers with window.

11501 SOLD IN PAIRS 1-1/8" billet fender spacers with window.

11502 SOLD IN PAIRS 1-1/4" billet fender spacers with window.

11503 SOLD IN PAIRS 1-3/8" billet fender spacers with window.

11504 SOLD IN PAIRS 1-1/2" billet fender spacers with window.

Fits custom applications. These beautifully chromed billet fender spacers are available in widths from 1" up to 1-1/2". Fender spacers are 2-3/4" between mounting holes and accept 5/16" mounting bolts.

Billet Fender Spacers



11505 SOLD IN PAIRS 1.00" billet fender spacers with slotted window.

11506 SOLD IN PAIRS 1-1/8" billet fender spacers with slotted window.

11507 SOLD IN PAIRS 1-1/4" billet fender spacers with slotted window.

11508 SOLD IN PAIRS 1-3/8" billet fender spacers with slotted window.

11509 SOLD IN PAIRS 1-1/2" billet fender spacers with slotted window.

Fits custom applications. These beautifully chromed billet fender spacers are available in widths from 1" up to 1-1/2". Fender spacers are 2-3/4" between mounting holes and accept 5/16" mounting bolts.

Billet Fender Spacers



11510 SOLD IN PAIRS 1" billet fender spacers with 3 line ball mill finish.

11511 SOLD IN PAIRS 1-1/8" billet fender spacers with 3 line ball mill finish.

11512 SOLD IN PAIRS 1-1/4" billet fender spacers with 3 line ball mill finish.

11513 SOLD IN PAIRS 1-3/8" billet fender spacers with 3 line ball mill finish.

11514 SOLD IN PAIRS 1-1/2" billet fender spacers with 3 line ball mill finish.

Fits custom applications. These beautifully chromed billet fender spacers are available in widths from 1" up to 1-1/2". Fender spacers are 2-3/4" between mounting holes and accept 5/16" mounting bolts.

Kawasaki VN 900 Fender Spacers



111707 SOLD IN PAIRS Fits Kawasaki VN 900 models and custom applications.

These machined finish billet aluminum fender spacers are 98mm long, 11.75mm deep, 12.75mm wide and 85mm between center to center mounting holes.

Kawasaki VN 2000 Fender Spacers



111708 SOLD IN PAIRS Fits Kawasaki VN 2000 models and custom applications.

These machined finish billet aluminum fender spacers are 98mm long, 27.30mm deep, 12.75mm wide and 85mm between center to center mounting holes.

Springer Fender Mountings



11515 SOLD AS SET
Fits 3/4" and 1" Front legs of Springer
Front Ends.

Nicely chrome plated Springer front fender mounting tabs.



ISO-Grips



Honda Models

164001 SOLD IN PAIRS

Fits all Valkyrie models.

164003 SOLD IN PAIRS

Fits:

Shadow Aero 1100 models from 1998 thru 2003. Shadow Sabre 1100 models from 2000 thru 2006. Shadow Spirit 1100 models from 1997 thru 2006. Shadow Ace Tourer 1100 models from 1998 thru 2003. Shadow Ace 750 Deluxe models from 1998 thru 2003. VLX Deluxe models from 1988 thru 2006. VLX models from 1988 thru 2006. Magna models from 1994 thru 2004.

164004 SOLD IN PAIRS

Fits:

Shadow Ace 750 models from 1998 thru 2003. Shadow 750 Aero models from 2004 thru 2006. Shadow Spirit 750 models from 2000 thru 2006. All VTX 1300 models from 2003 thru 2006. All VTX 1800 models from 2002 thru 2006. Bune models from 2004 thru 2005.

Yamaha Models

164002 SOLD IN PAIRS

Fits:

Road Star (excluding Warrior) models from 1999 thru 2006. Road Star Silverado models from 1999 thru 2006. Road Star MM LTD models from 1999 thru 2006. V Star 1100 Classic models from 1999 thru 2006. V Star 1100 Custom models from 1999 thru 2006. V Star 650 Classic models from 1998 thru 2006.

V Star 650 Custom models from 1998 thru 2006.

Combining great style and comfort, these grips measure 5-3/4" long and provide a soft, non-slip surface that dampens operating vibration. Recessed area between the ISO-pads permit air movement for added comfort in hot weather. The knurled Accent Ring adds a touch of class.

Kawasaki Models

164002 SOLD IN PAIRS

Fits:

Vulcan models from 2004 thru 2006.

Classic 1600 models from 2003 thru 2006.

All Drifter 1500 models.

All Nomad 1500 fi models.

All Nomad 1500 models.

All Classic 1500 fi models.

All Classic 1500 models.

All 1500 A models.

All Mean Streak models.

All Drifter 800 models.

Classic 800 models from 1996 thru 2005. Vulcan 800 models from 1995 thru 2005.

Suzuki Models

164002 SOLD IN PAIRS

Fits:

Intruder LC 1500 / Boulvard C90 models from 1998 thru 2006. Volusia 800 / Boulvard C50 models from 2001 thru 2006. Marauder 800 / Boulvard M50 models from 2001 thru 2006.

164004 SOLD IN PAIRS

Fits:

Intruder 800 / Boulvard S50 models from 1995 thru 2006. Intruder 1400 / Boulvard S83 models from 1995 thru 2006.

Note: These grips are not compatible with "bar-end" weights found on many bikes. The majority of the time, removing these weights is a simple affair and the vibration absorbing quality of our ISO-Grips more than compensates for the vibration damping lost by removal of the "bar-end" weight. Sometimes, the "bar-end" weight is incorporated into the design of the stock grips and actually supports the end of the grip. Please make sure removing "bar-end" weights or stock grips will not affect the installation of the ISO-Grips.



Universal ISO-Grips



164005 SOLD IN PAIRS

Fits 7/8" handlebars.

164004 SOLD IN PAIRS

Fits 1" handlebars.

Just about any popular cruiser can be fitted with the incredibly comfortable kuryakyn ISO-Grips. These grips fit 7/8" or 1" bars and re-use the stock throttle sleeve. An easily cut spacer is included to accommodate bars of differing lengths. Super hi-strength adhesive and easy step by step installation instructions are included.



ISO-Flame Grips





Our new ISO-Flame Grips have a unique flamed pattern in the soft and cushy rubber pads. Finished off with a Maltese Cross emblazoned end cap and trim ring for that additional bad attitude look. This grip accepts our wildly popular ISO-Throttle boss, which greatly aids your hand on those long rides to the next rally.

Honda Models

164007 SOLD IN PAIRS

Fits:

Shadow Aero 1100 models from 1998 thru 2003. Shadow Sabre 1100 models from 2000 thru 2006. Shadow Spirit 1100 models from 1997 thru 2006. Shadow Ace Tourer 1100 models from 1998 thru 2003. Shadow Ace 750 Deluxe models from 1998 thru 2003. Shadow Ace 750 models from 1998 thru 2003. Shadow 750 Aero models from 2004 thru 2006. Shadow Spirit 750 models from 2000 thru 2006. VLX Deluxe models from 1988 thru 2006. VLX models from 1988 thru 2006. Magna models from 1994 thru 2004. All VTX 1300 models from 2003 thru 2006. All VTX 1800 models from 2002 thru 2006.

Yamaha Models

164006 SOLD IN PAIRS

Rune models from 2004 thru 2005.

Road Star (excluding Warrior) models from 1999 thru 2006. Road Star Silverado models from 1999 thru 2006. Road Star MM LTD models from 1999 thru 2006. V Star 1100 Classic models from 1999 thru 2006. V Star 1100 Custom models from 1999 thru 2006. V Star 650 Classic models from 1998 thru 2006. V Star 650 Custom models from 1998 thru 2006.

Kawasaki Models

164006 SOLD IN PAIRS

Fits:

Vulcan 2000 models from 2004 thru 2006. Classic 1600 models from 2003 thru 2006.

All Drifter 1500 models. All Nomad 1500 fi models.

All Nomad 1500 models. All Classic 1500 fi models.

All Classic 1500 models.

All 1500 A models.

All Mean Streak models.

All Drifter 800 models.

Classic 800 models from 1996 thru 2005. Vulcan 800 models from 1995 thru 2005.

Suzuki Models

164006 SOLD IN PAIRS

Fits:

Intruder LC 1500 / Boulvard C90 models from 1998 thru 2006. Intruder 1400 / Boulvard S83 models from 1995 thru 2006. Intruder 800 / Boulvard S50 models from 1995 thru 2006. Volusia 800 / Boulvard C50 models from 2001 thru 2006. Marauder 800 / Boulvard M50 models from 2001 thru 2006.

Note: These grips are not compatible with "bar-end" weights found on many bikes. The majority of the time, removing these weights is a simple affair and the vibration absorbing quality of our ISO-Grips more than compensates for the vibration damping lost by removal of the "bar-end" weight. Sometimes, the "bar-end" weight is incorporated into the design of the stock grips and actually supports the end of the grip. Please make sure removing "bar-end" weights or stock grips will not affect the installation of the ISO-Grips.

Universal ISO-Flame Grips



164008 SOLD IN PAIRS

Fits 7/8" handlebars.

164007 SOLD IN PAIRS

Fits 1" handlebars.

Just about any popular motorcycle can be fitted with the new universal ISO-Flame Grips. These grips fit 7/8" or 1" bars and re-use the stock throttle sleeve. Super hi-strength adhesive and easy step by step installation instructions are included.





Streamliner Grips



64024 SOLD IN PAIRS Fits all models with 1" handlebar.

Fat chrome plated grips with rubber inserts to absorb vibration.



164017 SOLD IN PAIRS Nicely chrome plated Scorpion grip set with UV resistant rubber.

Fits Yamaha models:

Road Star (excluding Warrior) models from 1996 thru 2006.
Road Star Silverado models from 1996 thru 2006.
Road Star MM LTD models from 1996 thru 2006.
V Star 650 Classic models from 1998 thru 2006.
V Star 650 Custom models from 1998 thru 2006.
V Star 1100 Classic models from 1999 thru 2006.
V Star 1100 Custom models from 1999 thru 2006.
V Star 1100 Custom models from 1999 thru 2006.

Stiletto End-Caps



164009 SOLD IN PAIRS Fits Kuryakyn ISO-Grips.

Simply replaces existing end cap on Kuryakyn ISO-Grips. Installation is a breeze. Screws supplied for use with or without ISO-Throttle Boss.

"O" Ring Handlebar Grip Set Diamond Grips



64035 SOLD IN PAIRS Fits 1" handlebars / throttles.

Custom style "O" ring grip set, fits most makes and models with 1" handlebar. A real show item, with beautiful chrome finish.



64025 SOLD IN PAIRS Fits all models with 1" handlebars.

Nicely chromed dimond grip set with rubber inserts to absorb vibration.

ISO-Throttle Boss





164010 SOLD EACH Fits Kuryakyn ISO-Grips Throttle Boss.

164012 SOLD IN PAIRS Fits Kuryakyn ISO-Grips Left and Right matching Bosses.

Added to the popular Kuryakyn ISO-Grips, this little jewel can make all the difference in the world on a long ride. The Throttle Boss is a small adjustable paddle that is positioned under the palm of one's throttle hand. This allows the rider to slightly relax the grip on the gas and still maintain a constant speed. Muscle stiffness and fatigue are reduced after prolonged cruising at a steady pace. A new redesigned rubber pad permits use on both grips for a "matched set".

Universal Throttle Boss



164011 SOLD EACH Fits any application with twist grip throttle.

Regardless of what type of bike you ride, the Throttle Boss will make riding any distance more comfortable.

Designed to fit any type or size grip, the Throttle Boss can be installed in seconds to provide a cushioned platform for your palm. This allows the rider to vary or maintain a speed without keeping a tight grip on the throttle, reducing muscle fatigue and discomfort. Removes quickly without tools to stow in a jacket pocket, tool bag, etc.



Handlebar Control Covers



Cover up unsightly housings and create a smooth, full-custom look with these clamshell-design chrome covers. They install easily and encapsulate the stock housing without interfering with control functions. They're an awesome accent to ISO-Grips and our custom mirrors. Offered for many applications with more on the way.





Honda Models

165008 SOLD AS SET

Fits VTX 1800 models from 2002 thru 2006.

165009 SOLD AS SET

Fits VTX 1800 models from 2002 thru 2006.
All VTX 1300 models from 2002 thru 2006.
All VLX 600 models from 2002 thru 2006.
All Spirit 750 models from 2002 thru 2006.
Shadow Aero 750 models from 2004 thru 2006.
All other late model Hondas without choke on left handlebar control.

Kawasaki Models

165004 SOLD AS SET

Fits Vulcan 2000 and Mean Streak models.

165007 SOLD AS SET Fits Vulcan 1500 and 1600 models.

Yamaha Models

165004 SOLD AS SET

Fits:

All Road Star (excluding Warrior) models. All V Star 650 Custom models.

165005 SOLD AS SET Fits All V Star 1100 Custom models.

165006 SOLD AS SET

Fits All V Star 1100 Classic and Silverado models.

165007 SOLD AS SET

Fits All V Star 650 Classic and Silverado models.

Suzuki Models

165004 SOLD AS SET

Fits Marauder 1600 / Boulvard M95 models.

Master Cylinder Covers



кигуакуп

165001 SOLD EACH

Fits:

V Star 650 models from 1998 thru 2006 V Star 1100 models from 1999 thru 2006.

165002 SOLD EACH

Fits all Road Star models from 1999 thru 2006.

165010 SOLD EACH

Fits

all VTX 1300 models from 2003 thru 2006.

all VTX 1800 (right side only) models from 2002 thru 2006.

Shadow 1100 models from 1999 thru 2006.

Shadow 750 Ace models from 1999 thru 2006.

Shadow 750 Aero models from 1999 thru 2006.

Shadow 750 Spirit models from 1999 thru 2006.

VLX 600 Deluxe models from 1999 thru 2006.

VLX 600 models from 2000 thru 2006.

Valkyrie models from 2000 thru 2003.

As cool as the new crusiers are, the handlebar controls leave a lot to be desired in the looks department. Our new handlebar brake master cylinder cover cures the problem in short order. Installation is quick and neat right over the tock lid. It's easy and it's cool!



Dalton Designed Switch Covers



65062 SOLD AS KIT Fits all models & custom applications with 1" handlebars.

Beautifully chrome plated Dalton designed throttle side switch cover, comes complete with switches and covers.

65063 SOLD AS KIT Fits all models & custom applications with 1" handlebars.

Highly polished Dalton designed throttle side switch cover, comes complete with switches and covers.

65064 SOLD AS KIT Fits all models & custom applications with 1" handlebars.

Beautifully chrome plated Dalton designed clutch side switch cover, comes complete with switches and covers.

65065 SOLD AS KIT Fits all models & custom applications with 1" handlebars.

Highly polished Dalton designed clutch side switch cover, comes complete with switches and covers.





67166 SOLD EACH
Fits single down tube frames or other 2" frame tube applications.

Chrome plated aluminum clutch cable clamp.

Deluxe Master Cylinder Cover Set



165011 SOLD AS SET Fits all VTX 1800 models from 2002 thru 2006.

Designed specifically for the VTX 1800, this set includes covers for both the handlebar brake and clutch master cylinders. These covers fit over the stock lids making installation quick, easy, and neat.

Chrome Cable Clamps



67001 SOLD EACH Fits 1" handlebars & aftermarket frames. Chrome plated and **ball milled**

clutch cable clamp.

67002 SOLD EACH

Fits 1" handlebars & aftermarket frames. Chrome plated **plain** clutch cable clamp.

67003 SOLD EACH Fits 1-1/8" frames. Chrome plated and **ball milled** clutch cable clamp.

67004 SOLD EACH
Fits 1-1/8" frames. Chrome plated **plain** clutch cable clamp.

67005 SOLD EACH Fits 1-1/4" frames. Chrome plated and **ball milled** clutch cable clamp.

67006 SOLD EACH Fits 1-1/4" frames. Chrome plated **plain** clutch cable clamp.

Clutch Perch Cover



165003 SOLD EACH

Fits:

All Road Star models from 1999 thru 2006. All V Star 650 models from 1998 thru 2006. All V Star 1100 models from 1999 thru 2006.

165012 SOLD EACH

Fits:

All VTX 1300 models from 2002 thru 2006

All Shadow 750 models from 2004 thru 2006.

A great addition to the rest of our products to cover your hand controls. Detail is often the difference between good and great. Our new perch covers fit in that category! Installation is quick and easy.

67007 SOLDEACH

Fits single throttle cable on 1" handlebars & aftermarket frames. Chrome plated and **ball milled** throttle cable clamp.

67008 SOLD EACH

Fits single throttle cable on 1" handlebars & aftermarket frames. Chrome plated **plain** throttle cable clamp.

67009 SOLD EACH

Fits dual throttle cable on 1" handlebars & aftermarket frames. Chrome plated and **ball milled** throttle cable clamp.

67010 SOLD EACH

Fits dual throttle cable on 1" handlebars & aftermarket frames. Chrome plated **plain** throttle cable clamp.

67060 SOLD EACH

Plain clutch cable clamp for custom applications with 1-3/8" frames.



Short Stem Mirror



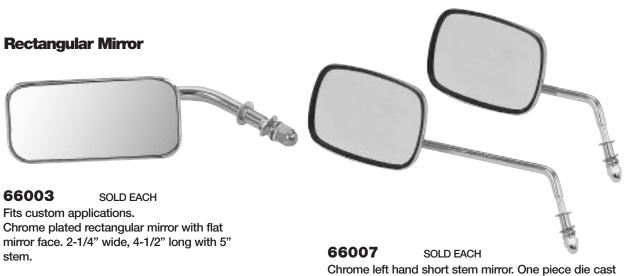
66001 SOLD EACH Chrome plated die cast short stem mirror. 3-3/4" wide, 5-1/4" long with 5-1/4" stem.

Long Stem Mirror



66002 SOLD EACH Chrome plated die cast mirror. 3-3/4" wide, 5-1/4" long with 9-1/2" stem.

One Piece Mirrors



Custom Rectangular Mirrors



66030 SOLD EACH Fits custom applications.

Beautifully chrome plated right hand rectangular mirror with solid stem.

66031 SOLD EACH Fits custom applications.

Beautifully chrome plated left hand rectangular mirror with solid stem.

with 4-1/2" stem.

66008

Chrome right hand short stem mirror. One piece die cast construction with flat tinted face. 3-3/4" wide, 5-1/4" long with 4-1/2" stem.

SOLD EACH

construction with flat tinted face. 3-3/4" wide, 5-1/4" long

66009 SOLD EACH

Chrome left hand long stem mirror. One piece die cast construction with flat tinted face. 3-3/4" wide, 5-1/4" long with 8-1/2" stem.

66010 SOLD EACH

Chrome right hand long stem mirror. One piece die cast construction with flat tinted face. 3-3/4" wide, 5-1/4" long with 8-1/2" stem.



Smooth Rectangular Mirrors Slotted Rectangular Mirrors

Short Stem Mirrors



66059 SOLD EACH Fits custom applications. Chrome plated smooth rectangular mirror. Left side only.

66060 SOLD EACH Fits custom applications. Chrome plated smooth rectangular mirror. Right side only.



66061 SOLD EACH Fits custom applications. Chrome plated slotted rectangular mirror. Left side only.

66062 SOLD EACH Fits custom applications. Chrome plated slotted rectangular mirror. Right side only.



66046 SOLD EACH Fits custom applications. Nicely chromed left hand short stem mirror.

66047 SOLD EACH Fits custom applications. Nicely chromed right hand short stem mirror.

Rectangular Mirrors with Slotted Stems



66050 SOLD EACH Fits custom applications. Chrome plated rectangular mirror with slotted stem. Left side only.

66051 SOLD EACH Fits custom applications. Chrome plated rectangular mirror with slotted stem. Right side only.

Die Cast Round Mirror



66028 SOLD EACH Fits custom applications. Chrome plated die cast mirror with steel stem. Mirror is fully adjustable and will fit either the left hand or right hand side. 2-3/4" round, with 5-1/4" stem.

Round Classic Style Mirror



66044 SOLD EACH Fits custom applications. Nicely chromed Classic round style mirror, 4-3/8" dia with 5-1/4" stem.



Custom 4.5" Round Mirrors with Adjustable Stem



66058 SOLD EACH
Fits custom applications.
Chrome plated die-cast 4.5" round mirrors with adjustable stem. **Fits left or right side.**

Short Stem 4" Round Mirror



66004 SOLD EACH
Fits custom applications.
Chrome left hand late style 4" round mirror with 4-1/2" stem. Comes with a threaded stem and all necessary mounting

66005 SOLD EACH

hardware.

Fits custom applications.

Chrome right hand late style 4" round mirror with 4-1/2" stem. Comes with a threaded stem and all necessary mounting hardware.

Custom 4.5" Round Mirrors



66054 SOLD EACH
Fits custom applications.
Chrome plated die-cast 4.5" round mirror with stock type stem. **Left side only.**

66055 SOLD EACH
Fits custom applications.
Chrome plated die-cast 4.5" round mirror with stock type stem. **Right side only.**

Custom Round Face Mirror



66025 SOLD EACH

Fits all models with 7/8" & 1" handlebars.

Chrome plated round mirror with 4-1/2" stem and universal mounting clamp.

3" Mini Mirror



66081 SOLD EACH
Fits custom applications.
Mini style 3" mirror with round clamp on stem.

Custom 4.5" Round Mirrors with **LED Stems**



66056 SOLD EACH
Fits custom applications.
Chrome plated die-cast 4.5" round
mirror with LED style stem. **Left side only.**

66057 SOLD EACH

Fits custom applications.

Chrome plated die-cast 4.5" round mirror with LED style stem. **Right side only.**

Custom Round Face Mirror



66026 SOLD EACH Fits custom applications. Chrome plated 3" round mirror with 5-1/4" stem, will fit either the left or right hand side.

66027 SOLD EACH Fits custom applications. Chrome plated 4" round mirror with 5-1/4" stem, will fit either the left or right hand side.



Custom Oval Mirrors



66052 SOLD EACH
Fits custom applications.
Chrome plated oval mirror with
adjustable long stem. Fits Left or
Right side.

66053 SOLD EACH
Fits custom applications.
Chrome plated oval mirror with adjustable **short stem. Fits Left or Right side.**

Sport Oval Mirror



66018 SOLD IN PAIRS
Fits custom applications.
Nicely chrome plated sport oval mirrors with slotted stems. 3-5/8" wide, 5-1/2" long with 7-1/4" stem.

Oval Style Mirror with Diamond Shape Stem



66086 SOLD EACH
Fits custom applications.
Nicely chromed oval shaped mirror with billet diamond shaped stand.

Merlin Abstract Style Oval Mirror



66039 SOLD EACH Fits custom applications. Nicely chromed Merlin Abstract style mirror, 2-1/2" wide, 4-1/2" long with 6-1/2" billet stem.

Classic Style Oval Mirror



66043 SOLD EACH
Fits custom applications.
Nicely chromed Classic style mirror, 3" wide, 5-1/8" long with 6-1/4" stem.

Classic Style Oval Mirror with Marker Light



66042 SOLD IN PAIRS
Fits custom applications.
Nicely chromed Classic style mirrors
with marker lights. 2-7/8" wide, 5-1/8"
long with 6-1/4" stem.

Oval Style Mirror



66035 SOLD IN PAIRS Fits custom applications.

Nicely chromed oval mirrors, 3-1/4" wide, 5-1/2" long with 6-1/2" stem.

Custom Oval Mirrors



66013 SOLD EACH
Fits custom applications.
Beautifully chrome plated right hand oval mirror with solid stem.

66014 SOLD EACH
Fits custom applications.
Beautifully chrome plated left hand oval mirror with solid stem.

Oval Mirrors with LED Indicators



66011 SOLD IN PAIRS
Fits custom applications.
Nicely chrome plated oval mirrors with built in white LED turn signals.



Mini Tear Drop Shaped Mirror



66022 SOLD IN PAIRS

Fits custom applications. Chrome die cast plain back tear drop mirrors, 1-5/8" wide, 4-1/2" long, 5-1/2" or 4-1/8" stem. Comes with all mounting hardware including 2 different length stems.

66021 SOLD IN PAIRS

Fits custom applications. Chrome die cast tear drop mirrors with milled rear face, 1-5/8" wide, 4-1/2" long, 5-1/2" or 4-1/8" stem. Comes with all mounting hardware including 2 different length stems.

Maltese Cross Mirrors



66072 SOLD EACH

Fits custom applications, can be use on the left or right side. Beautifully chrome plated Maltese Cross style mirror.

66073 SOLD EACH

Fits custom applications, can be use on the left or right side. Wrinkle black finish Maltese Cross style mirror.

A high quality mirror with a 1960's Chopper look. Available in either Die-Cast chrome or black wrinkle finish.

Tear Drop Style Mirror



66034 SOLD IN PAIRS

Fits custom applications. Nicely chrome plated tear drop mirrors, 3-1/8" wide, 6-1/4" long with 4" stems.

Maltese Cross Style Mirrors



66074 SOLD EACH

Fits custom applications. Beautifully chrome plated CNC machined aluminum Maltese Cross style mirrors with Maltese Cross stems.

Black Maltese Cross Style Mirror



66084 SOLD EACH

Fits custom applications. Maltese Cross style mirror with black wrinkle finish, chrome stem and clamp.

Tear Drop Style Mirrors



66085

SOLD IN PAIRS Fits custom applications. Chrome tear drop style mirrors with radiused style stems.

Fireman Mirrors with Flame Stems



66075

SOLD EACH Fits custom applications.

Beautifully chrome plated CNC machined aluminum Fireman mirrors with Flame stems.

Maltese Cross Style Mirror




66083

SOLD EACH

Fits custom applications. Nicely chromed Maltese Cross style billet mirror.



Maltese Cross Mirrors with Amber Light



66048 SOLD EACH
Fits custom applications.
Chrome plated Maltese Cross mirror with amber light. **Left side only.**

66049 SOLD EACH Fits custom applications. Chrome plated Maltese Cross mirror with amber light. **Right side only.**

Diamond Shaped Mirror



66020 SOLD IN PAIRS Fits custom applications. Chrome die cast diamond shaped mirrors, 2-3/4" wide, 5" long, 5-1/2"

mirrors, 2-3/4" wide, 5" long, 5-1/2" or 4-1/8" stem. Comes with all mounting hardware including 2 different length stems.

Cosmo Style Mirror with Billet Stem



66036 SOLD IN PAIRS
Fits custom applications.
Nicely chromed Cosmo style mirrors,

1-7/8" wide, 6" long with billet stem.

Eagle's Beak Style Mirrors



66076 SOLD EACH Fits custom applications. **Left hand mirror.**

66077 SOLD EACH Fits custom applications. **Right hand mirror.**

Beautifully chrome plated CNC machined aluminum Eagle's Beak style mirrors.

Slotted Stem Crescent Mirrors



66019 SOLD IN PAIRS

Fits custom applications.

These chrome plated die cast crescent mirrors have a ball milled finish on the back to make them stand out. Mirrors measure 7" long x 2" wide with a 6" stem and come with all mounting hardware.

Cosmo Style Mirror with Billet Stem



66038 SOLD IN PAIRS Fits custom applications.

Nicely chromed Cosmo style mirrors, 2-1/8" wide, 5-1/4" long with billet stem.

Eagle's Beak Style Mirrors with Diamond Shape Stem



66087 SOLD EACH Fits custom applications. **Left hand side.**

66088 SOLD EACH Fits custom applications. **Right hand side.**

Beautifully chrome plated CNC machined aluminum Eagle's Beak style mirrors with diamond shape stem.

Custom Slotted Stem Mirrors



66017 SOLD IN PAIRS
Fits custom applications.
These chrome plated die cast mirrors have been ball milled to give them a distinctive look. Mirrors measure 7" long x 2" wide with a 6" stem and come with all mounting hardware.

Cosmo Style Mirror with Billet Stem



66037 SOLD IN PAIRS
Fits custom applications.
Nicely chromed Cosmo style mirrors,
1-7/8" wide, 6" long with billet stem.



Ace Style Smooth & Ball Milled Mirrors



66064 SOLD EACH

Fits custom applications. **Left side** smooth finish Ace style mirror with cut out stem.

66065 SOLD EACH Fits custom applications. **Right side** smooth finish Ace style mirror

with cut out stem.

66066 SOLD EACH
Fits custom applications. **Left side** ball milled finish Ace style mirror with cut out stem.

66067 SOLD EACH
Fits custom applications. **Right side** ball milled finish Ace style mirror with cut out stem.

66068 SOLD EACH Fits custom applications.

Left side smooth finish Ace style mirror with contoured stem.

66069 SOLD EACH Fits custom applications.

Right side smooth finish Ace style mirror with contoured stem.

66070 SOLD EACH Fits custom applications.

Left side ball milled finish Ace style mirror with contoured stem.

66071 SOLD EACH

Fits custom applications. **Right side** ball milled finish Ace style mirror with contoured stem.

Nicely chrome plated mirrors with either smooth or ball milled finish & slotted or contoured stems depending on the look you are trying to create.

Contoured Style Mirrors



66063 SOLD IN PAIRS Fits custom applications. **Left & right** contoured style mirrors. Beautifully chrome plated contoured style mirrors.

Axe Style Mirrors



66082 SOLD IN PAIRS Fits custom applications. Chrome slim line Axe style mirrors.

Merlin Abstract Style Mirror



66040 SOLD IN PAIRS
Fits custom applications.
Nicely chromed Merlin Abstract style mirrors, 1-7/8" wide, 6-1/8" long with 6" billet stem.

Crescent Shaped Mirror



66012 SOLD EACH Fits custom applications. Chrome die cast **left hand** crescent shaped mirror with gold plated eagle motif. 2-1/4" wide, 4" long with 5-3/8" stem.

Specter Mirrors



66090 SOLD IN PAIRS Fits custom applications.

Nicely chrome plated Specter style mirrors.

66045 SOLD EACH

Fits custom applications.

Chrome die cast **right hand** crescent shaped mirror with gold plated eagle motif. 2-1/4" wide, 4" long with 5-3/8" stem.

Merlin Abstract Style Mirror



66041 SOLD IN PAIRS
Fits custom applications.
Nicely chromed Merlin Abstract style mirrors, 2-1/8" wide, 5-1/2" long with 6" billet stem.



8 Ball Mirrors



66078 SOLD EACH

Fits Custom applications, can be used on left or right side. Black finish with 8 ball on the mirror back.

Beautifully styled billet mirrors, body measures 2" with a mirror face of 1-7/8" and a stem length of 6". Includes mounting hardware.

Ball Mirrors



66079 SOLD EACH

Fits Custom applications, can be used on left or right side. Chromed ball shaped mirror.

Beautifully styled chrome plated billet mirrors, body measures 2" with a mirror face of 1-7/8" and a stem length of 6". Includes mounting hardware.

Custom Mirror Clamp



66006 SOLD EACH

Fits 1" handlebars and highway bars. Chrome plated die cast mirror clamp for mounting custom mirrors with 8mm diameter stems to 1" diameter bars.

Mirror Extensions



66029 SOLD IN PAIRS

Fits custom applications. Chrome plated mirror extensions, will extend your mirror stems by 2-1/2".

Mirror Hardware Adapters



66080 SOLD IN PAIRS

Metric Motorcycle mirror adapter
hardware. Required when installing
custom mirrors on metric motorcycles.



Turn Signal Mirrors



166006 SOLD IN PAIRS
Fits Metric custom applications.
Flat Glass Turn Signal mirrors 5" x 2-3/4" with 4-3/8" height stem.

This Kuryakyn original looks good coming and going. From the rider's seat, these custom mirrors are functional, and great looking, with a heavy duty locking mechanism and swivel ball to keep the mirrors adjusted where you want them. Looking at the mirrors from the front, you'll notice a bank of LED's that work as a running light and a super bright auxiliary turn signal. Unlike other lighted mirrors, these lights only face forward so glare is not a factor. The life of this light source will be several times that of incandescent bulbs.

Mirror adapters PT# 166001 or 166002 required for installation on Metric Cruisers.

Note: These Turn Signal Mirrors were designed to satisfy the flash requirements of Harley Davidson motorcycles. The draw produced by these lights, or load equalizers used with LED lights may or may not be what is needed for proper flash and frequency on your Metric Cruiser. You may have to experiment with different flashers, load equalizers, etc. to achieve the desired flash on your bike. It may be necessary to obtain these components from sources other than Kustomwerks.

Magnum Plus Mirrors



166003 SOLD EACH
Fits Metric custom applications. **Small head** Flat Glass Magnum Plus mirror 5" x 2-5/8" with Magnum Plus height stem 4-3/8".

166004 SOLD EACH Fits Metric custom applications. **Large head** Flat Glass Magnum Plus mirror 5-1/2" x 3" with Magnum Plus height stem 4-3/8".

Beautifully chrome plated Magnum Plus Mirrors feature the same beefed construction as our standard Magnum mirrors but have a different stem that moves the mirror head outward 2" farther than our Magnum Mirror.

Note: Mirror adapters PT# 166001 or 166002 required for installation on Metric Cruisers.

Mirror Adapters



166001 SOLD IN PAIRS Fits Honda, Suzuki and Kawasaki models.

166002 SOLD IN PAIRS Fits Yamaha models.

These adapters make it possible to use Kuryakyn custom mirrors, on Metric Cruisers. Locknuts allow the mirror to be positioned for maximum effectiveness. Order a pair of adapters along with a pair of the mirrors that suit your style.

Magnum Mirrors



166005 SOLD IN PAIRS Fits Metric custom applications. Small head Flat Glass Magnum mirrors 5" x 2-5/8" with standard height stem 3-15/16".

We call it the Magnum because of its rugged design. Every component has been beefed up. Unlike other flimsy mirrors, ours are made super tough. Magnum mirrors have a beautiful chrome plated finish and a style all their own.

Note: Mirror adapters PT# 166001 or 166002 required for installation on Metric Cruisers.

Ellipse Mirrors



166007 SOLD IN PAIRS
Fits Metric custom applications.
Flat Glass Ellipse mirrors 5" x 2-3/4" with 4-3/8" height stem.

These state-of-the-art custom mirrors are cut from the same mold as our turn signal mirrors, but they do not have the running light and turn signal functions. They feature an oversized swivel ball for superior locking ability.

Note: Mirror adapters PT# 166001 or 166002 required for installation on Metric Cruisers.





Brake Line Accent Covers



143011 SOLD IN PAIRS Fits all VTX 1800 models.

Cover those bare stamped brackets holding your front brake lines to the forks with some blood grooved chrome. These little beauties really make a difference and clean up the lower front fork area.

Brake Bleeder Screw Cover



143008 SOLD EACH
Fits most Metric Cruisers. **Single** Brake Bleeder Screw Cover.

143007 SOLD IN PAIRS Fits most Metric Cruisers. **Pair** of Brake Bleeder Screw Covers.

This little gem is the perfect complement to our Banjo Bolt Cover. Easily installed over the stock rubber cover, this piece provides a nice detail when dressing up brake calipers on metric Cruisers.

Caliper Covers



Front Caliper Cover





143002 SOLD EACH

Fits:

Yamaha V Star 1100 and Royal Star Venture models.

Kawasaki Vulcan 1500 models.

Suzuki Volusia / Boulevard C50 models.

This Wicked looking Caliper Cover installs in minutes, no tools required.

Brake Component Dress-up kit



143009 SOLD AS KIT Fits VTX 1800 C/F models from 2002 thru 2006.

143010 SOLD AS KIT Fits VTX 1800 Retro/S models from 2003 thru 2006.

These Dress-up Kits for the VTX and VTX Retro make artwork out of parts that are otherwise pretty dull. All components are simple to install and include all necessary hardware. All kits include a replacement fluid reservoir cap and a wrap around reservoir cover. The kit for the VTX 1800 C/F also places a streamlined cover on the master cylinder. All components feature a dazzling chrome finish.



143003 SOLD IN PAIRS Fits Valkyrie models (excluding Rune) from 1997 thru 2004.

In only minutes, you can make art out of an otherwise drab looking caliper. These covers install easily with no tools or fastener. Add our bleeder fitting cover and banjo bolt cover with these and you'll be looking smart!

Front Caliper Covers



143004 SOLD IN PAIRS
Fits all VTX 1800 models from 2003
thru 2006 (except early 2003 models
with caliper bleeder screw between
brake line fittings).

Perk up that front end by adding these super easy to install show chrome caliper covers. You'll get a lot of compliments on these.

Rear Caliper Covers



143005 SOLD EACH Fits VTX 1800 models from 2002 thru 2006.

Finish off that rear brake with our pure custom looking caliper cover. You won't believe the difference.

Rear Caliper Covers



143001 SOLD EACH Fits Suzuki M109R models thru 2006.

Very Cool, very easy, very affordable. Be the first to finish off that rear brake with our pure custom looking caliper cover. You'll be glad you did.



PRO System I Stainless Steel Braided Hose

PRO System I Fitting Assembly



43170 SOLD IN 10' ROLL Clear Coat Pro System I -3 stainless steel braided hose.

43171 SOLD IN 10' ROLL **Smoke Tint** Clear Coat Pro System I -3 stainless steel braided hose.

Engineered for the professional bike builder, Pro System 1 hose is a 308 stainless steel -3 braided hose specifically designed for high performance brake applications. It features a Telfon inner liner along with a clear coated exterior for abrasion resistance to painted surfaces.

Maximum operation pressure is 2500 PSI. Available with clear coat or smoke tinted clear coat.

Billet Brake Hose Clamp



67165 SOLD EACH Fits all models and custom applications

Roger Bergei from A/C Precision has done it again by coming up with a simple but effective answer to clamp down your front brake hose. By machining a close tolerance polished billet clamp that simply snaps onto your 41mm fork leg, you can keep your braided brake hose from scratching expensive paint work. Just like magic. Nothing to drill or tap. An inexpensive answer to keeping that hose from flapping around in the breeze.

- 1) Wrap tape tightly around hose where cut is to be made.
- 2) Using either a cut off wheel or fine tooth hack saw, cut hose to desired length.
- 3) With a sharp knife, trim back the clear coating approx. 1" from end of hose.
- 4) Disassemble the 3-piece adapter fitting.
- 5) Slide the tapered nut (taper first) over the hose.
- 6) Using a small screw driver, separate and open up the stainless braid from the Teflon inner liner.
- 7) Slip the brass ferrule (tapered end towards the hose) over the Teflon inner liner.
- 8) Lubricate barb with brake fluid and insert the barbed end of the fitting into the Teflon tube.
- 9) Draw up the tapered nut and tighten down.

Note: To re-use Compression fittings, you need a 5/16" Replacement Ferrule PT#43169

DOT 5 Brake Fluid



32002 SOLD EACH
Russell's long life DOT 5 Silicone Brake
Fluid is specifically developed for
severe service and competition
applications. Complies with Federal
Motor Vehicle Safety Standard #116. It
will not boil at temperatures up to 500°F.
Russell Silicone Brake Fluid will not
absorb moisture and is factory
recommended for use with all Russell
PowerFlex Hoses. Available in 12oz.
bottles.

Do not mix with Non-DOT 5 Brake

Note: Best quantity price for buying a case of 12 each, this part cannot be shipped by air.

Custom Brake Line Tees



43013 SOLD EACH Fits custom applications. 1/8"-27 NPT center, 3/8"-24 UNF sides.

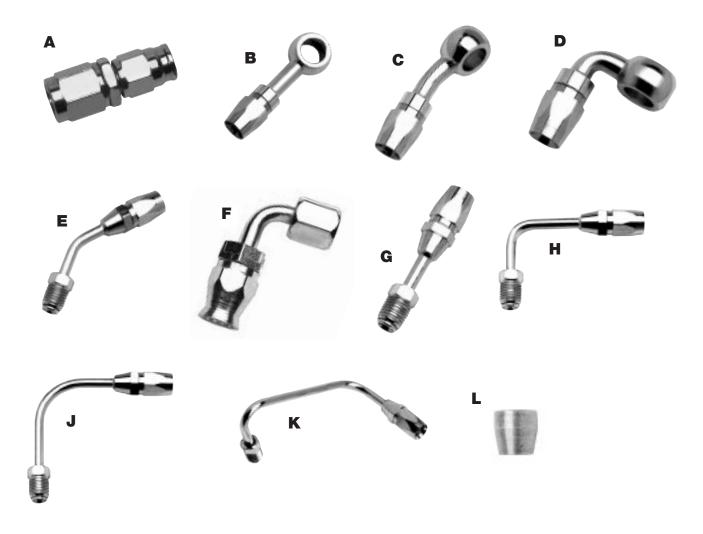
43014 SOLD EACH Fits custom applications. 3/8"-24 UNF center and sides.

43015 SOLD EACH Fits custom applications. 1/8"-27 NPT center and sides.

Chrome plated zinc alloy brake tees for use with braided stainless or sterling chromite brake lines.



PRO System I Chrome Compression Fittings & Hose



The Pro System I chrome plated compression hose end fittings are designed to ensure a positive seal. Use in conjunction with the Pro System I braided hose for brake line connections between the master cylinder, junction block and caliper.

SOLD EACH -3 straight hose end. **Type A**

SOLD EACH 3/8" (10mm) banjo straight. **Type B**

SOLD EACH 7/16" (12mm) banjo straight. **Type B**

SOLD EACH 3/8" (10mm) banjo. **Type C**

SOLD EACH 7/16" (12mm) banjo. **Type C**

SOLD EACH 3/8" (10mm) 90° banjo straight. **Type D**

SOLD EACH 3/8"- 24 inverted flare with 45° end for rear caliper. **Type E**

SOLD EACH -3 90° hose end. **Type F**

SOLD EACH 3/8"- 24 inverted flare straight end for rear caliper. **Type G**

SOLD EACH 3/8"- 24 inverted flare with 90° end **short** junction block for caliper. **Type H**

SOLD EACH 3/8"- 24 inverted flare with 90° end **long** junction block for caliper. **Type J**

SOLD EACH 3/8"- 24 inverted flare 90° with 120° junction block to master cylinder. **Type K**

SOLD PACK OF 10 -3 replacement ferrule. **Type L**







PRO System II Chrome Compression Fittings



The Pro System II chrome plated compression fittings are simple to assemble on the Pro System II nylon hose. Five choices are available for connections to the master cylinder and caliper.

43135 SOLD EACH 3/8"- 24 chrome male pro system II compression fitting. **Type A**

43136 SOLD EACH 7/16"- 24 chrome male pro system II compression fitting. **Type B**

43133 SOLD EACH 1/8" chrome male NPT pro system II compression fitting. **Type C**

43134 SOLD EACH 90 degree 1/8" chrome male NPT pro system II compression fitting. **Type D** **43137** SOLD EACH
Chrome female pro system II
compression fitting with AN #3 female
fitting on one end & pro system II
connecter on the other. **Type E**

43138 SOLD PACK OF 10 5/16" replacement ferrule **Type F**

PRO System II Nylon Hose

PRO System II Fitting Assembly



43132 SOLD IN 25' ROLL Black Pro System II 3/16" nylon hose.

This semi-rigid, black nylon tubing is ideal for the custom bike builder who wants to fabricate their own brake lines. Pro System II hose allows for maximum flexibility and the non-abrasive, small diameter lines won't scratch your custom paint job. Rated at 1200 PSI, sold in 25' roll. Does not meet D.O.T. specifications. Use with Pro System II chrome hose ends.









- 1) Cut hose to desired length using a knife.
- 2) Disassemble the 3-piece adapter fitting.
- 3) Slide the tapered end (taper first) onto the hose.
- 4) Slide the brass ferrule, with tapered end going towards the end of the hose.
- 5) Push the hose into the body until it bottoms out, then bring the tapered nut forward and tighten down.

Note: To re-use Compression fittings, you need a 5/16" Replacement Ferrule PT#43138







Scorpion Style Forward Controls for Yamaha Models





143014 SOLD AS SET

Fits Yamaha Roadstar models from 1999 to present.

143015 SOLD AS SET

Fits Yamaha V-Star models from 1998 to present.

143016 SOLD AS SET

Fits Yamaha Warrior models from 1999 to present.

These forward controls are precision CNC machined from aircraft quality billet aluminum and then beautifully chrome plated. They are manufactured and assembled in the USA and feature a side port master cylinder to accommodate a hidden brake line, 3/4" master cylinder bore and show quality mounting hardware.

Accessories available separately

Complete the design of bike with matching grips and rear peg sets.

164017 SOLD AS SET

Scorpion chrome and rubber grip set for Yamaha models.

144045 SOLD AS SET

Scorpion chrome and rubber rear peg set for Yamaha models.

Brake Hose Clamp



67167 SOLD EACH

Fits custom applications.

Chrome plated aluminum 49mm brake hose clamp.

Stainless 10 & 12mm Banjo Bolts



05504 SOLD AS SET Fits custom applications.

Polished stainless steel 3/8" - 24 (10mm) Banjo bolts.

05505 SOLD AS SET Fits custom applications.

Polished stainless steel **7/16" - 24** (**12mm**) Banjo bolts.

Give your brake lines a smooth new look with Diamond Engineering's polished stainless steel Banjo bolts. Both sizes have reduced wrenching and a lower profile head for a cleaner look. For performance the threads are rolled for greater strength and durability.

Banjo Bolt & Washers



43052 SOLD EACH

Fits brake master cylinders and calipers with 10mm banjo fittings.

43053 SOLD EACH

Fits brake master cylinders and calipers with 12mm banjo fittings.

Nicely chromed replacement banjo bolts with washers for master cylinders and calipers.



43054 PACK OF 10 Fits 3/8" and 10mm banjo bolts.

Soft metal washer with vulcanized "O" ring for banjo bolts.



ISO Floorboards



144016 SOLD IN PAIRS Fits custom applications. ISO-Boards with Brackets.

This system allows replacement of stock front footpegs with our ISO-Boards on popular metric cruisers. This kit includes our finely chromed ISO-Boards, with cushy, full length ISO rubber inserts for great looks and unbeatable comfort and a cast bracket to connect the ISO-Board to the slip resistant splined adapter. Freshly designed for front applications, this system requires the use of our make / model specific splined adapters found on page 89 (sold separately)

Note: Placing these footboards on mounts intended for footpegs may prohibit them from folding up in the same manner as the stock peg. While the board may be rotated on the mount for a comfortable foot position, some angles may cause the board to contact other components on the bike before the board is folded up completely. Also, if the board is positioned so it will fold up as stock, the trailing end of the board may be in a position that could limit cornering clearance. Before ordering, be aware of components on the bike that may interfere with the placement of the footboards.

Floorboard Covers for Honda



144007 SOLD IN PAIRS

Fits VTX 1300 models with factory floor boards (Retro, etc.) from 2003 thru 2006 VTX 1800 models with factory floorboards (Retro, etc.) from 2003 thru 2006

Simple to install with a huge impact. These Floorboard covers really make the difference to your foot rest area.

Passenger Floorboards



144015 SOLD IN PAIRS Fits custom applications. ISO-Boards and Mounting Kit.

This system allows the mounting of our ISO-Boards to passenger mounts on popular metric cruisers. This kit includes our finely chromed ISO-Boards, with cushy, full length ISO rubber inserts for great looks and unbeatable comfort and a cast bracket to connect the ISO-Board to the footpeg adapter. Requires the use of our make / model specific footpeg adapters found on page 89 (sold separately) not recommended for use in front (driver) applications.

Note: Placing these footboards on mounts intended for footpegs may prohibit them from folding up in the same manner as the stock peg. While the board may be rotated on the mount for a comfortable foot position, some angles may cause the board to contact other components on the bike before the board is folded up completely. Also, if the board is positioned so it will fold up as stock, the trailing end of the board may be in a position that could limit cornering clearance. Before ordering, be aware of components on the bike that may interfere with the placement of the footboards.

Floorboard Covers for Kawasaki



144008 SOLD IN PAIRS

Fits VN 1600 Classic models from 2003 thru 2006 and VN 2000 models from 2003 thru 2006.

Simple to install with a huge impact. These Floorboard covers really make the difference to your foot rest area.

Floorboard Covers for Kawasaki



144009 SOLD IN PAIRS

Fits all Floorboard model Vulcan 800 and 1500 models including Classic, Nomad and Drifter models.

Simple to install with a huge impact. These Floorboard covers really make the difference to your foot rest area.






Floorboard Covers for Yamaha



144006 SOLD IN PAIRS Fits V Star 1100 and Road Star 1600 / 1700 models from 1999 thru 2006.

Dress up those drab stock rider (driver) boards with these finely chromed covers. Rubber inserts add comfort and give your boots a better grip. To install, just peel off the stock rubber layer, pop the cover into place, and screw the cover onto the stock board from the bottom.

ISO Wing Male Mount Footpegs



144013 SOLD IN PAIRS ISO Wing male mount footpegs for custom applications.

These pegs are compatible with all Kuryakyn cruise peg mounts and can also be used to "build-your-own" highway pegs by combining mounting components.

Note: These pegs will NOT replace the stock peg on any metric cruiser.

Floorboard Covers for Yamaha



144010 SOLD IN PAIRS Fits Roadliner and Stratoliner models.

Dress up those drab stock rider (driver) boards with these finely chromed covers. Rubber inserts add comfort and give your boots a better grip. To install, just peel off the stock rubber layer, pop the cover into place, and screw the cover onto the stock board from the bottom.

Longhorn Offset Dually Highway Pegs



144014 SOLD IN PAIRS Fits custom applications.

These Longhorn offset dually ISO-pegs with 1-1/4" clamps are the all-in-one answer for long-haul comfort. We combined our most popular highway peg components into one product that's attractive, adjustable and easy to install

Dually ISO-Pegs with Clevis and **Magnum Clamps**



144017 SOLD IN PAIRS Fits custom applications.

This is our most popular style of highway pegs. Using our patented Magnum Quick Clamp, they are a snap to install and provide long-haul comfort. They can be installed on any 1-1/4" diameter round tubing (frames or engine guards), but it is important to keep in mind that the footpeg itself will end up perpendicular to the bar to which it is mounted.

Dually ISO Male Mount Footpegs



144026 SOLD IN PAIRS Dually ISO male mount footpegs for custom applications.

These pegs are compatible with all Kuryakyn cruise peg mounts and can also be used to "build-your-own" highway pegs by combining mounting components.

Note: These pegs will NOT replace the stock peg on any metric cruiser.





Round Shift Peg Covers



Honda Models

144030 SOLD EACH

Fits VTX 1300 C models from 2003 thru 2006 VTX 1800 models from 2002 thru 2006

Note: Will also fit most any application with round shift pegs approximately 2-5/8" long and 9/16" in diameter.

Yamaha Models

144029 SOLD EACH

Fits Road Star Venture models
Road Star (heel and toe) models
V Star 1100 Classic (toe only, heel PT#144002) models
V Star 650 Classic (toe only, heel PT#144002) models from
2001 thru 2006

Note: Will also fit most any application with round shift pegs approximately 2-9/16" long and 9/16" in diameter.

Kawasaki Models

144029 SOLD EACH

Fits Vulcan 1500 models Vulcan 1600 models Vulcan 2000 (toe only, heel PT#144001) models

Note: Will also fit most any application with round shift pegs approximately 2-9/16" long and 9/16" in diameter.

Suzuki Models

144029 SOLD EACH

Fits Intruder 1500 LC models 1998 thru 2004 Boulevard C90, C50 (toe only, heel PT#144001) models from 2005 thru 2006

Note: Will also fit most any application with round shift pegs approximately 2-9/16" long and 9/16" in diameter.

Victory Models

144031 SOLD EACH

Fits all Victory models excluding Kingpin.

These round rubber lined chrome shift pegs will accommodate almost any round shift pegs.

ISO Male Mount Footpegs



144019 SOLD IN PAIRS **Small** ISO male mount footpegs 5" long x 1-3/8" wide for custom applications.

144020 SOLD IN PAIRS **Large** ISO male mount footpegs 5" long x 1-3/4" wide for custom applications.

These pegs are compatible with all Kuryakyn cruise peg mounts and can also be used to "build-your-own" highway pegs by combining mounting components.

Note: These pegs will NOT replace the stock peg on any metric cruiser.

Replacement Rubber Pads for ISO Footpegs



144021 SOLD PACK OF 8 Fits small ISO pegs

144022 SOLD PACK OF 8 Fits large ISO pegs

144023 SOLD PACK OF 4 Fits ISO shift pegs

Even though our pegs are the finest available, after years of hard miles it might be necessary to replace worn out pads. Available in black only.





Retro Male Mount Footpegs



144011 SOLD IN PAIRS
Retro male mount footpegs for custom applications.

These pegs are compatible with all Kuryakyn cruise peg mounts and can also be used to "build-your-own" highway pegs by combining mounting components.

Note: These pegs will NOT replace the stock peg on any metric cruiser.

Brake Pedal Cover



144028 SOLD EACH Fits all Vulcan 1500 and Vulcan 1600 Classic models up to 2004

These hot looking chrome brake pedal covers add a custom touch to a Vulcan in minutes. Designed to encapsulate the existing pieces, so installation couldn't get much easier. Rich chrome and black rubber finish.

Longhorn ISO Male Mount Footpegs



144024 SOLD IN PAIRS Longhorn ISO male mount footpegs for custom applications.

These pegs are compatible with all Kuryakyn cruise peg mounts and can also be used to "build-your-own" highway pegs by combining mounting components.

Note: These pegs will NOT replace the stock peg on any metric cruiser.

Pilot Male Mount Footpegs



144012 SOLD IN PAIRS
Pilot male mount footpegs for custom applications.

These pegs are compatible with all Kuryakyn cruise peg mounts and can also be used to "build-your-own" highway pegs by combining mounting components.

Note: These pegs will NOT replace the stock peg on any metric cruiser.

Oval Shift Peg Covers



Honda Models

144003 SOLD EACH

Fits Shadow Aero 750 models from 2004 thru 2006

Yamaha Models

144002 SOLD EACH

Fits V Star 650 Classic (toe) models from 1998 thru 2000 V Star 650 Custom (toe) models from 1998 thru 2006 V Star 650 Classic (heel only, toe PT#144029) models from 2001 thru 2006

V Star 1100 Classic (heel only, toe PT#144029) models from 2001 thru 2006

V Star 1100 Custom (toe) models from 1999 thru 2006

Our Classy chrome and rubber "clam-shell" design shift peg cover replace the drab rubber OEM shift peg pads. Simple hassle free installation.

Note: Will also fit most any application with an oval shift peg with a width of 5/8" or less.





Shift and Brake Pedal Pad Covers



Honda Models

144001 SOLD EACH

Fits VLX 600 (brake pedal) models from 1996 thru 2006 750 Magna (brake pedal) models from 1996 thru 2004 750 Spirit (brake pedal) models from 2001 thru 2006 750 Shadow Aero (brake pedal) models from 2004 thru 2006 1100 Spirit (brake pedal) models from 1996 thru 2006 1100 Ace (brake pedal) models from 1997 thru 1999 1100 Sabre (brake pedal) models from 2002 thru 2006

Yamaha Models

144001 SOLD EACH

Fits V Star 650 Classic / Custom (brake pedal) models from 1998 thru 2006 V Star 1100 Classic (brake pedal) models from 1999 thru 2006

Kawasaki Models

144001 SOLD EACH

Fits Vulcan 750 (brake pedal) models from 1986 thru 2006 Vulcan 1500 (heel shift) models from 1996 thru 2006 Vulcan 1600 (heel shift) models from 2003 thru 2006 All Vulcan 2000 (heel shift) models

Suzuki Models

144001 SOLD EACH

Fits Volusia 800 (brake pedal) models from 2001 thru 2004 Marauder 800 (brake pedal) models from 2002 thru 2006 Boulevard M50 (brake pedal) models from 2002 thru 2006 Boulevard C50 (heel shift) models from 2005 thru 2006 Boulevard C90 (heel shift) models from 1998 thru 2006 Intruder 1500 LC (heel shift) models from 1998 thru 2006

A slick little chrome and rubber clam-shell cover replaces the stock rubber pad on brake or heel shift pedals.



Brake Pedal Pad



Yamaha Models

144025 SOLD EACH

Fits Road Star 1600 / 1700 (ex. Warrior) models from 1999 thru 2006

Kawasaki Models

144025 SOLD EACH

Fits Vulcan 1500 models from 1996 thru 2006 Vulcan 1600 models from 2003 thru 2004

Suzuki Models

144025 SOLD EACH

Fits Intruder 1500 LC models from 1998 thru 2004

This is one of our most popular parts, it can be easily adapted for use on several cruisers. Simply drill one hole in your existing rear brake pedal.

Cruise Peg Mounts




144004 SOLD IN PAIRS Fits VTX 1800 C/F models from 2002 thru 2006.

Here's the perfect solution for adding cruise pegs to the VTX 1800 C/F. This setup place the pegs in a comfortable "stretched out" location, without adding bulky engine guards to this sleek machine. These super clean mount plates simply bolt on to the existing forward controls for a sturdy, comfortable setup this is also pleasing to the eye. The Cruise Peg Mount will accept any male mount peg.



Cruise Peg Mounts



144005 SOLD IN PAIRS
Fits VTX 1300 Retro models from 2003 thru 2006 and VTX 1300 C models from 2004 thru 2006.

Add cruise pegs without sullying your VTX with bulky engine guards. These super clean mount plates simply bolt on to the existing footboard or footpeg mounting bosses for a sturdy, comfortable "stretched out" setup that is also pleasing to the eye. The Cruise Peg Mount will accept any male mount peg.

Folding Custom Pegs



44012 SOLD IN PAIRS Fits custom applications and most Harley models.

Beautifully chrome plated ribbed style folding custom pegs with clamp to mount on the frame or crash bar mounting.

Magnum Quick Clamps



128000 SOLD IN PAIRS Fits 1-1/4" diameter round tubing.

128001 SOLD IN PAIRS Fits 1-1/2" diameter round tubing.

We've made a lot of friends with these! Stainless steel construction for superior strength and hinged design for fast simple installation. No more stripped bolt heads!

Universal Clamps with "O" Ring Footpegs



44054 SOLD EACH Fits custom applications.

Nicely chromed universal footpeg mounting clamps with "O" Ring footpegs for 1" to 1-1/4" frame or crash bars.

Footpeg Mounts



144018 SOLD IN PAIRS Offset footpeg mounts for custom applications.

144027 SOLD IN PAIRS Short Magnum footpeg mount with 1/2" - 13 thread.

Footpeg mountings listed perform the same function, your decision will boil down to the style you prefer.

Scorpion Rear Footpeg Set



164017 SOLD IN PAIRS
Nicely chrome plated Scorpion rear
footpeg set with UV resistant rubber
and show quality mounting hardware.

Fits Yamaha models:

Road Star (excluding Warrior) models from 1996 thru 2006.
Road Star Silverado models from 1996 thru 2006.
Road Star MM LTD models from 1996 thru 2006.
V Star 650 Classic models from 1998 thru 2006.
V Star 650 Custom models from 1998 thru 2006.
V Star 1100 Classic models from 1999 thru 2006.
V Star 1100 Custom models from 1999 thru 2006.
V Star 1100 Custom models from 1999 thru 2006.



Floorboard Front Splined Adaptor Mounts



Honda Models

144032 SOLD IN PAIRS

Fits 600 VLX models from 1996 thru 2006 600 VLX Delux models from 1996 thru 2006 750 Magna models from 1996 thru 2004 750 Spirit models from 2000 thru 2006 750 Aero models from 2004 thru 2006

144036 SOLD IN PAIRS

Fits VTX 1800 C/F models from 2002 thru 2006

144033 SOLD IN PAIRS

Fits VTX 1300 C models from 2003 thru 2006

Splined adaptor mounts to allow replacement of stock front footpegs with our ISO-Boards.

Kawasaki Models

144034 SOLD IN PAIRS

Fits Vulcan 800 Classic models from 1996 thru 2005 Vulcan 800 Custom models from 1995 thru 2005 Vulcan 1500 A/B models from 1987 thru 1999 Vulcan 1500 / 1600 Mean Streak models from 2002 thru 2006

Splined adaptor mounts to allow replacement of stock front footpegs with our ISO-Boards.

Yamaha Models

144035 SOLD IN PAIRS

Fits V Star 650 models from 1998 thru 2006 V Star 1100 models from 1999 thru 2006 All Virago 750 and 1100 models

Splined adaptor mounts to allow replacement of stock front footpegs with our ISO-Boards.

Floorboard Rear Splined Adaptor Mounts



Honda Models

144033 SOLD IN PAIRS

Fits 600 VLX models from 1996 thru 2006 600 VLX Delux models from 1996 thru 2006 750 Magna models from 1996 thru 2004 750 Spirit models from 2000 thru 2006 750 Aero models from 2004 thru 2006

VTX 1300 C models from 2003 thru 2006

VTX 1300 R/S models from 2003 thru 2006

VTX 1800 C/F models from 2002 thru 2006

VTX 1800 R/S/N models from 2003 thru 2006

Splined adaptor mounts to allow replacement of stock **rear footpegs** with our ISO-Boards.

Kawasaki Models

144037 SOLD IN PAIRS

Fits Vulcan 800 Classic models from 1996 thru 2005 Vulcan 800 Custom models from 1995 thru 2005 Vulcan 1500 A/B models from 1987 thru 1999 Vulcan 1500 / 1600 Mean Streak models from 2002 thru 2006 Vulcan 2000 models from 2004 thru 2006

Splined adaptor mounts to allow replacement of stock **rear footpegs** with our ISO-Boards.

Yamaha Models

144033 SOLD IN PAIRS

Fits V Star 650 models from 1998 thru 2006 V Star 1100 models from 1999 thru 2006 All Virago 750 and 1100 models Road Star 1600 / 1700 (ex Warrior) models from 1999 thru 2006

Splined adaptor mounts to allow replacement of stock **rear footpegs** with our ISO-Boards.





5-3/4" Headlamp Assemblies with either Diamond Cut "ICE" or " Skull " Lamps

These Rodeo Drive design headlamp assemblies are a combination of the old school step down look and the new style pointed rear section look. The smooth flowing or flamed style bodies and the Frenched bezels really make them standout and look great. Each headlamp bucket comes with a 3/4" mounting block (mounting bolts are not included), a diamond cut ice or skull lamp and an H4 Xenon filled 55/60 watt bulb.

Note: Installing a higher wattage or Blue tint bulb will void the warranty as it will eventually cause damage either in your lamp or your wiring.



76150 SOLD EACH **5-3/4"** Rodeo Drive Design Smooth / Frenched Bucket with DOT approved Diamond Cut " ICE" Lamp.



76151 SOLD EACH5-3/4" Rodeo Drive Design Smooth / Frenched Bucket with DOT approved Diamond Cut " Skull" Lamp.



76152 SOLD EACH **5-3/4**" Rodeo Drive Design Flamed / Frenched Bucket with DOT approved Diamond Cut " ICE" Lamp.



76153 SOLD EACH **5-3/4"** Rodeo Drive Design Flamed / Frenched Bucket with DOT approved Diamond Cut "Skull" Lamp.

3/4" Headlamp Block Mount



76161 SOLD EACH
This Beauiful precisely crafted mounting block mounts to the bottom triple tree.
They fit all 7", 5-3/4" and 4-1/2" headlamp buckets. Mounting bolts are not included.

5-3/4" Headlamp Assembly



76178 SOLD EACH

Beautifully chromed **5-3/4**" DOT approved headlamp assembly offers high dollar looks at a budget price. Includes a chrome mounting block, 3 wire harness and a 60/55 watt halogan H4 bulb.

Don't let the price fool you, this light offers the looks of much higher priced units.



Sunset Boulevard Design Headlamp Buckets

These Sunset Boulevard design headlamp buckets give a sleek look that just fits the modern styles of today's custom bikes. Great looks whether it's the smooth flowing or flamed style buckets with exceptional quality and affordability these buckets have it all. Each headlamp bucket comes with a 3/4" polished aluminum block mount (mounting bolts are not included) and a bulb harness.



76154 SOLD EACH

5-3/4" Sunset Boulevard design smooth chrome / inset bezel headlamp bucket, fits modern style of today's custom bikes.



76155 SOLD EACH

5-3/4" Sunset Boulevard Design headlamp bucket, has a smooth chrome finish and a visor and inset bezel. The smooth sleek look fits the modern style of today's custom bikes.



76156 SOLD EACH

5-3/4" Sunset Boulevard design flamed chrome / inset bezel headlamp bucket, fits modern style of today's custom bikes.



76157 SOLD EACH

SOLD EACH

5-3/4" Sunset Boulevard Design headlamp bucket, has a flamed chrome finish and a visor and inset bezel. This bucket has the sleek look that fits the modern style of today's custom bikes

3/4" Headlamp Block Mount



76161 SOLD EACH

This Beauiful precisely crafted mounting block mounts to the bottom triple tree. They fit all 7", 5-3/4" and 4-1/2" headlamp buckets. Mounting bolts are not included.



Ventura Highway Design Headlamp Buckets

These Ventura Highway design headlamp buckets are just what you want if you are building an Old School or Low Fat custom. The smooth flowing or flamed style buckets and the Frenched bezels really make them standout and look great. Each headlamp bucket comes with a 3/4" polished aluminum block mount (mounting bolts are not included) and a bulb harness.



76159 SOLD EACH **4-1/2"** Ventura Highway design smooth chrome / Frenched bezel headlamp bucket. The smallest one in the market, looks great on Narrow Glides and Old

76148 SOLD EACH **5-3/4"** Ventura Highway design smooth chrome / Frenched bezel headlamp bucket, looks great on Old School

School Choppers.

Choppers.

76142 SOLD EACH

7" Ventura Highway design smooth chrome / Frenched bezel headlamp bucket. Just what you need if you building a Low Fat custom.



76160 SOLD EACH **4-1/2"** Ventura Highway design flamed chrome / Frenched bezel headlamp bucket. The smallest one in the market, looks great on Narrow Glides and Old School Choppers.

76149 SOLD EACH **5-3/4"** Ventura Highway design flamed chrome / Frenched bezel headlamp bucket, looks great on Old School Choppers.

76143 SOLD EACH

7" Ventura Highway design flamed chrome / Frenched bezel headlamp bucket. Just what you need if you building a Low Fat custom.

Light Visor for 5-1/2" Headlights



76053 SOLD EACH Fits 5-1/2" headlights. Show chromed 5-1/2" light visor.

Universal Headlight Mounting Bracket



76055 SOLD EACH

Fits all bottom mount headlights, comes with slotted holes to fit most lower pinch bolts.

Chrome plated bottom mount headlight bracket.

Ventura Highway Design Spotlamp Buckets

These Ventura Highway design spotlamp buckets are designed for that Old School look. These buckets work great with our 4-1/2" spotlamp and bolt onto all American V-Twin and Metric Cruisers.

Note: Check to make sure they clear your windshield.



76167 SOLD EACH **4-1/2"** Ventura Highway design smooth chrome / Frenched bezel spotlamp bucket.



76168 SOLD EACH **4-1/2"** Ventura Highway design flamed chrome / Frenched bezel spotlamp bucket.

Yamaha V-Star Headlight Mounting Bracket



176026 SOLD EACH
Fits Yamaha V-Star **650 Custom** and **650 Classic** models

beautifully chrome plated headlight mounting bracket.



5-3/4" Custom Headlights



76046 SOLD EACH Fits bottom mount custom applications.

Nicely chromed DOT approved 5-3/4" headlight, comes with all necssary hardware and a 12 volt 100/55 watt halogen bulb.

76047 SOLD EACH Fits side mount custom applications.

Nicely chromed DOT approved 5-3/4" headlight, comes with all necssary hardware and a 12 volt 100/55 watt halogen bulb.

5-3/4" Aluminum Headlight



76076 SOLD EACH
Beautifully chromed 5-3/4" aluminum bottom mount headlight with billet trim ring. Headlight is DOT approved and comes with H4 12 Volt 60/55W bulb.

76077 SOLD EACH
Beautifully chromed 5-3/4" aluminum bottom mount headlight shell and billet trim ring only.

76110 SOLD EACH Replacement DOT approved headlight lens unit only.

5-3/4" Headlights



76082 SOLD EACH

Nicely chromed 5-3/4" bottom mount headlight with diamond cut reflector. Headlight is DOT approved and comes with H4 12 volt 60/55w bulb.

76084 SOLD EACH
Nicely chromed 5-3/4" bottom mount
headlight with diamond cut reflector
and visor ring. Headlight is DOT
approved and comes with H4 12 volt
60/55w bulb.

6" Custom Headlight



76040 SOLD EACH
Fits bottom mount custom applications.
Show chromed DOT approved long body 6" headlight with swivel mount.
Comes with all necssary hardware and a 12 volt 60/55 watt halogen bulb.

76109 SOLD EACH Replacement 6" headlight shell only.

76110 SOLD EACH Replacement DOT approved headlight lens unit only.

5-3/4" Headlights with Visor



76080 SOLD EACH
Nicely chromed 5-3/4" headlight with
grooves, diamond cut reflector, clear
glass lens and visor ring. Headlight is
DOT approved and comes with H4 12
volt 60/55w bulb.

76081 SOLD EACH Nicely chromed 5-3/4" smooth headlight with diamond cut reflector and clear glass lens. Headlight is DOT approved and comes with H4 12 volt 60/55w bulb.

7" Aluminum Headlight



76078 SOLD EACH
Beautifully chromed 7" aluminum
bottom mount headlight with billet trim
ring. Headlight is DOT approved and
comes with H4 12 Volt 60/55W bulb.

76079 SOLD EACH
Beautifully chromed 7" aluminum bottom mount headlight shell and billet trim ring only.

5-3/4" Black Aluminum Headlight



76180 SOLD EACH 5-3/4" black aluminum bottom mount DOT approved headlight with diamond cut reflector, clear glass lens and H4 60/55W bulb.



Diamond Cut Headlamps



76144 SOLD EACH **5-3/4"** headlamp with diamond cut reflector and clear glass lens. Matches our 3" spotlamp PT# 76169.

76138 SOLD EACH 7" headlamp with diamond cut reflector and clear glass lens.

The reflectors on these great looking lamps are DOT approved and deliver unsurpassed illumination. Each lamp comes with a H4 55/60 watt Xenon filled bulb.

Note: Installing a higher wattage or Blue tint bulb will void the warranty as it will eventually cause damage either in your lamp or your wiring.

Diamond Cut, Blue Dot, Tri-Bar, Trillient Headlamps



76146 SOLD EACH **5-3/4"** Trillient headlamp with diamond cut reflector, clear glass lens and a Tri-Bar with a glass blue dot. Matches our 4-1/2" spotlamp PT# 76163 or our 3" spotlamp PT# 76169.

76140 SOLD EACH

7" Trillient headlamp with diamond cut reflector, clear glass lens and a Tri-Bar with a glass blue dot. Matches our 4-1/2" spotlamp PT# 76163.

The reflectors on these great looking lamps are DOT approved and deliver unsurpassed illumination. Each lamp comes with a H4 55/60 watt Xenon filled bulb.

Note: Installing a higher wattage or Blue tint bulb will void the warranty as it will eventually cause damage either in your lamp or your wiring.

Diamond Cut Headlamps with Skull Bulb Cover



76145 SOLD EACH **5-3/4"** headlamp with diamond cut reflector with skull on the bulb cover inside the lamp & a clear glass lens.

76139 SOLD EACH

7" headlamp with diamond cut reflector with skull on the bulb cover inside the lamp & a clear glass lens.

The reflectors on these great looking lamps are DOT approved and deliver unsurpassed illumination. Each lamp comes with a H4 55/60 watt Xenon filled bulb.

Note: Installing a higher wattage or Blue tint bulb will void the warranty as it will eventually cause damage either in your lamp or your wiring.

5-3/4" Headlight Lens with bulb



76056 SOLD EACH
Fits 5-3/4" head lamps.
5-3/4" DOT approved dual filament
halogen head light lens with 12 volt H4
60 / 55 watt bulb.

Wave Cut, Black Dot, Tri-Bar Headlamps



76158 SOLD EACH **4-1/2**" headlamp with wave cut reflector, clear glass lens and a Tri-Bar with glass black dot.

76147 SOLD EACH

5-3/4" headlamp with wave cut reflector, clear glass lens and a Tri-Bar with glass black dot. Matches our 4-1/2" spotlamp PT# 76164 or our 3" spotlamp PT# 76170.

76141 SOLD EACH

7" headlamp with wave cut reflector, clear glass lens and a Tri-Bar with glass black dot. Matches our 4-1/2" spotlamp PT# 76164.

The reflectors on these great looking lamps are DOT approved and put out a hell of a light beam. Each lamp comes with a H4 55/60 watt Xenon filled bulb.

Note: Installing a higher wattage or Blue tint bulb will void the warranty as it will eventually cause damage either in your lamp or your wiring.

7" Headlight Lens with bulb



76057 SOLD EACH
Fits 7" head lamps.
7" DOT approved dual filament halogen head light lens with 12 volt 60 / 55 watt bulb.



EU Approved 4-1/2" Short Body Spotlight



76045 SOLD EACH

Fits bottom mount custom applications.

Nicely chromed DOT approved early style 4-1/2" spotlight with swivel mounting. Comes with H3 12 volt 55 watt Halogen bulb.

76102 SOLD EACH Replacement 4-1/2" spotlight shell.

76103 SOLD AS ASSEMBLY

Replacement DOT approved lens for 4-1/2" spotlight with reflector and H3 12 volt 55 watt Halogen bulb.

76075 SOLD EACH Replacement Halogen bulb, H3 12 volt 55 watt.

5-3/4" Headlight Shell



76038 SOLD EACH
Fits custom applications.
Chrome plated 5-3/4" headlight shell.

76073 SOLD EACH Replacement rubber vibration ring.

76074 SOLD IN PAIRS Replacement chrome ring.

4-1/2" Spotlight Shell



76106 SOLD EACH Fits custom applications.

Chrome plated 4-1/2" spotlight shell.

Spotlamp Fork Tube 3" Mounting Brackets





76175 SOLD IN PAIRS 35mm spotlamp fork tube mounting brackets.

76176 SOLD IN PAIRS 41mm spotlamp fork tube mounting brackets.

These fork mounts are made from the finest aluminum, hand polished to a mirror finish then chrome plated. Spots look great with a small size 5-3/4" headlamp and will give you super lighting. If you want the spots close in you can mount them directly to the clamp and eliminate the mounting block. If you want them further out you use the mounting block.

4-1/2" Long Body Spotlight



76049 SOLD EACH Fits bottom mount custom applications.

Beautifully chromed DOT approved 4-1/2" bottom mount spotlight. Has a 4" body length and a swivel mount for easy installation. Comes with a 12 volt 55 watt H3 Halogen bulb.

76104 SOLD EACH Replacement early style 4-1/2" spotlight shell.

76103 SOLD AS ASSEMBLY

Replacement DOT approved lens for 4-1/2" spotlight with reflector and H3 12 volt 55 watt Halogen bulb.

7" Bottom Mount Headlight Shell



76037 SOLD EACH Fits custom applications. Chrome plated 7" headlight shell.

5-3/4" Custom Headlight Shell



76039 SOLD EACH
Fits custom applications where a 5-3/4" headlight is prefered.
Chrome plated 5-3/4" bottom mount headlight shell. Mounts the headlight 2-1/2" lower than a usual bottom headlight.



3" Diamond Cut Spotlamps

ADJURE TO THE PROPERTY OF THE

76169 SOLD IN PAIRS

These DOT approved spotlamps were designed to give scooters with 5-3/4" buckets extra lighting without having to use the 4-1/2" spots which look too big. Come with H3 35 watt bulbs.

Note: Installing a higher wattage or Blue tint bulb will void the warranty as it will eventually cause damage either in your lamp or your wiring.

4-1/2" Diamond Cut, Trillient, Blue Dot, Tri-Bar Spotlamps



76163 SOLD IN PAIRS
These DOT approved spotlamps are a

great match for our PT# 76140 headlamps and put out a fantastic beam of light. Come with H3 35 watt bulbs.

Note: Installing a higher wattage or Blue tint bulb will void the warranty as it will eventually cause damage either in your lamp or your wiring.

3" Wave Cut Spotlamps



76170 SOLD IN PAIRS

We designed these DOT approved spotlamps to give the scooters with 5-3/4" buckets extra lighting without having to use the 4-1/2" spots which look too big. Come with H3 35 watt bulbs.

Note: Installing a higher wattage or Blue tint bulb will void the warranty as it will eventually cause damage either in your lamp or your wiring.

4-1/2" Wave Cut, Black Dot, Tri-Bar Spotlamps



76164 SOLD IN PAIRS

These DOT approved spotlamps put out a fantastic beam of light and come with H3 35 watt bulbs.

Note: Installing a higher wattage or Blue tint bulb will void the warranty as it will eventually cause damage either in your lamp or your wiring.

4-1/2" Diamond Cut "Bullet" Spotlamps



76166 SOLD IN PAIRS

These DOT approved spotlamps are a great match for our PT# 76138 headlamps and put out a fantastic beam of light. Come with H3 35 watt bulbs.

Note: Installing a higher wattage or Blue tint bulb will void the warranty as it will eventually cause damage either in your lamp or your wiring.

4-1/2" Facet Cut "bullet" Spotlamps



76165 SOLD IN PAIRS

These DOT approved spotlamps are a great match for our PT# 76138 headlamps and put out a fantastic beam of light. Come with H3 35 watt bulbs.

Note: Installing a higher wattage or Blue tint bulb will void the warranty as it will eventually cause damage either in your lamp or your wiring.

4-1/2" Facet Cut, Trillient Spotlamps



76162 SOLD IN PAIRS

These DOT approved spotlamps are a great match for our PT# 76140 headlamps and put out a fantastic beam of light. Come with H3 35 watt bulbs.

Note: Installing a higher wattage or Blue tint bulb will void the warranty as it will eventually cause damage either in your lamp or your wiring.



Bullet Marker Lights



76002 SOLD EACH
Fits custom applications.
Bullet marker light with red lens and dual filament 12 volt 21/6 watt bulb.

76001 SOLD EACH
Fits custom applications.
Bullet marker light with amber lens & single filament 12 volt 10 watt bulb.

76003 SOLD EACH
Fits custom applications.
Bullet marker light with amber lens & dual filament 12 volt 21/6 watt bulb.

76006 SOLD PACK OF 10 Replacement dual filament 12 volt 21/6 watt bulbs.

Chrome plated pre-wired bullet marker lights with acrylic lenses. Lights come with either single or dual filament bulbs. Dual filament version can be used as a combination indicatior and running light.

Bullet Marker Light Lenses



76004 SOLD EACH Replacement red lens only.

76005 SOLD EACH Replacement amber lens only.

Acrylic replacement lenses for bullet marker lights.

Turn Signal Marker Lights



76017 SOLD EACH Fits custom applications. Chrome plated turn signal light.

Turn Signals



76016 SOLD EACH Fits custom applications. Chrome plated single filament turn signal with amber lens.

Mini Marker Light



76014 SOLD EACH Fits custom applications.

Chrome plated mini marker light with amber lens and a single filament 12 volt 10 watt bulb. Light measures 1-1/2" high x 1-3/4" wide x 1-3/4" deep.

76009 SOLD EACH Replacement amber lens only.

Wedge Shaped Marker Lights



Diamond Marker Lights



76013 SOLD EACH
Fits custom applications.
Chrome plated diamond marker light with amber lens and a single filament 12 volt 10 watt bulb.

Mini Diamond Marker Lights





76010 SOLD EACH Fits custom applications.

Chrome plated mini diamond marker light with red lens and a single filament 12 voltVolt 10 watt bulb. Light measures 1-1/4" high x 1-7/8" wide.

76101 SOLD EACH Replacement red lens only.

76011 SOLD EACH Fits custom applications.

Chrome plated mini diamond marker light with amber lens and a single filament 12 volt 10 watt bulb. Light measures 1-1/4" high x 1-7/8" wide.

76012 SOLD EACH Replacement amber lens only.

76007 SOLD EACH Fits custom applications.

Chrome plated wedge shaped marker light with red lens and a single filament 12 volt 10 watt bulb. Light measures 3-1/2" long x 1-3/4" wide.

76008 SOLD EACH Fits custom applications.

Chrome plated wedge shaped marker light with amber lens and a single filament 12 volt 10 watt bulb. Light measures 3-1/2" long x 1-3/4" wide.



Run - Turn - Brake Controllers



Honda Models

119004 SOLD EACH Fits VTX 1800 models from 2002 thru 2004.

119003 SOLD EACH
Fits VTX 1300 and VTX 1800 all models from 2005 thru 2006, Shadow and Aero 750 models from 2004 thru 2006.



Yamaha Models

119005 SOLD EACH
Fits all 1600 Road Star models from
1999 thru 2003, all Road Star 1700
models from 2004 thru 2006 and all
V-Star 650 and 1100 models.

These Plug and Play run - turn - brake controllers will change your turn signals into running, turn, brake lights and will light up the back of your motorcycle for increased visibility. These plug and play controllers connect directly into the stock OEM wiring harness under the seat with no need to splice any wires. Simply finish off the installation with the required red turn signal lenses, or bulbs if you have clear lenses, for the rear of your motorcycle.



Mini Halogen Silver Bullet Lights with 3/8" -16 Hollow Mounting Bolts



176007 SOLD IN PAIRS Fits Metric custom applications.

Mini Halogen Silver Bullet Lights measure 2-1/2" x 1-5/8" and can be installed just about anywhere. They include minimal mounting hardware, and are assembled with high shock, heavy duty single filament quartz halogen bulbs. Halogen Silver Bullet kits for the rear of the bike include red and amber lenses. There is no need to use a load Equalizer.

Note: Halogen Silver Bullets have a single power wire and ground through their mount. Do not wire Halogen Silver Bullets with Red Lenses to operate as running lights. Excessive Heat will result in cracked lenses.

Mini LED Silver Bullet Lights with 3/8" -16 Hollow Mounting Bolts





176005 SOLD AS KIT Fits Metric custom applications. Mini LED Silver Bullet Lights with **Amber lenses.**

176008 SOLD AS KIT
Fits Metric custom applications.
Mini LED Silver Bullet Lights with **Red lenses.**

Mini LED Silver Bullet Lights with either amber or red lenses, measure 2-1/2" x 1-5/8" and can be installed just about anywhere, and include minimal mounting hardware. LED Silver Bullets have CAD-designed lenses to enhance the already bright LED output to provide exceptional, jewel-like illumination. If you choose to run them on the rear of your bike, you simply wire the "bright" circuit from the light into your stock turn signal circuit and they will function just as your stock turn signals did. Red LED Silver Bullets are single circuit and are intended for rear applications as turn signals only.

Note: Amber LED Silver Bullets have three wires, low, bright and ground, so they can be wired to operate as running lights and turn signals. Check to see if amber running lights are legal in your State first.

Red LED Silver Bullets have two wires, power and ground, and are intended to be used only as turn signals.

Bullet Light Mounting Kit for Metric Cruisers



176006 SOLD AS KIT Fits Metric custom applications. Bullet light mounting kit.

Designed expressly for installing our Mini Silver Bullet Lights on Metric Cruiser fender struts. This kit makes it easy! Specialized hollow mounting studs are 3/8"-16 on one end to thread into the light body and M8-1.25 on the other end to install in place of a fender strut mounting bolt on most Metric Cruisers. M8-1.25 is very common on Honda, Kawasaki, Suzuki and Yamaha fender struts, but you should confirm the suitability of this kit before ordering.



Halogen Headlight Bulb



76130 SOLD EACH
Fits 5-3/4" and 7" OD headlights using a P43T base for the bulb contacts.
These H4 12V 60/55 Watt style Halogen double contact headlight bulbs are resistant to vibration and shock, they have been specially designed and developed for motorcycle use. Can be used as a replacement for OE bulbs or with headlights using a P43T base.

Turn Signal and Marker Light Bulbs



76128 SOLD PACK OF 10
12 Volt <u>Amber Single filament</u> bulbs #1156, can be used as a replacement for most turn signal or marker light bulbs.

76129 SOLD PACK OF 10
12 Volt <u>Amber Dual filament</u> bulbs
#1157, can be used as a replacement for most turn signal or marker light bulbs.

Super Tail Light Bulb



76183 SOLD EACH
H1157 12V 50/15W Super Tail Light
Bulb Super bright rear tail bulb replaces
standard #1157 bulbs. This bulb will
produce 25% greater brightness for the
brake light (40 Lumens vs. 32 lumens).
Great safety item make sure other
drivers can see you!

LED Bulbs





76126 SOLD PACK OF 10 12 Volt LED <u>single filament</u> turn signal bulbs.

Bright amber 12 Volt LED Bulbs, with BA15 socket. Can be used as a replacement for most turn signal or marker light bulbs.

76124 SOLD PACK OF 10 12 Volt LED <u>single filament</u> tail light bulbs.

Bright red 12 Volt LED Bulbs, with BA15 socket. Can be used as a replacement for most tail light or running light bulbs.

76127 SOLD PACK OF 10 12 Volt LED <u>dual filament</u> turn signal bulbs.

Bright amber 12 Volt LED Bulbs, with BA15 socket. Can be used as a replacement for most turn signal or marker light bulbs.

76125 SOLD PACK OF 10 12 Volt LED **dual filament** tail light bulbs.

Bright red 12 Volt LED Bulbs, with BA15 socket. can be used as a replacement for most tail light or running light bulbs.

Tail light Grill



76033 SOLD EACH Fits custom applications. Nicely chromed slotted steel tail light grill.

Marker Light Bulbs



76006 SOLD PACK OF 10
12 Volt 20/5 Watt Clear Dual filament bulbs, use with our bullet marker lights.

Dash Indicator & Marker Light Bulbs



76131 SOLD EACH
14 Volt, 2.66 Watt, 0.19 Amp <u>Clear</u>
<u>Single filament</u> bulbs #161, can be used as a replacement for most dash indicator & marker light bulbs.

76132 SOLD EACH
14 Volt, 4.90 Watt, 0.35 Amp <u>Clear</u>
<u>Single filament</u> bulbs #168, can be used as a replacement for most dash indicator & marker light bulbs.

Jeweled Blue Dot



76067 SOLD IN PAIRS Fits custom applications.

Nostalgic blue dot complete with chrome mounting ring for secure mounting on most indicator or tail light lenses.



Cat Eye Tail Light



76018 SOLD EACH Fits custom applications.

Chrome plated cat eye tail light with universal two bolt mounting for custom applications.

76026 SOLD EACH Replacement red cat eye light lens only.

LED Cat Eye Tail Light



76058 SOLD EACH Fits custom applications.

Chrome plated LED cat eye tail light with universal two bolt mounting for custom applications. Features bright LED's instead of ordinary bulbs.

LED Half Moon Stop and Tail Light



76191 SOLD EACH
Chrome plated LED Half Moon tail light with universal two bolt mounting for custom applications. DOT approved. 1.00" deep, 1.90" tall and 6.32" wide featuring bright shining LED's instead of ordinary bulbs.

Fat Bob Tail Light



76099 SOLD EACH Fits custom applications. Tail light with red acrylic lens.

76023 SOLD EACH Light lens only.

Super Thin LED Cateye Tail Light



76184 SOLD EACH
Custom style chrome plated super thin cateye tail light with DOT & TUV red acrylic lens. Only 5/16" thick featuring bright shining LED's instead of ordinary bulbs.

76185 SOLD EACH Replacement DOT & TUV red acrylic lens.

Lucas Style Tail Light



76025 SOLD EACH Fits custom applications.

Lucas style tail light with universal mounting for custom applications.

76100 SOLD EACH Replacement Lucas style tail light lens only.

Late Model Tail Light



76027 SOLD EACH Fits custom applications. Chrome plated tail light with red acrylic lens.

76030 SOLD EACH Replacement red acrylic lens only.

LED Late Model Tail Light



76061 SOLD EACH
Fits custom applications.
Chrome plated LED late style tail light, features LED's instead of ordinary bulbs.

Tail Light



76028 SOLD EACH
Fits custom applications.
Chrome plated tail light with red acrylic lens.

76029 SOLD EACH Replacement red acrylic lens only.

Note: Not Dot Approved unless mentioned



Sparto Tail Light New Style



76066 SOLD EACH Fits custom applications.

Chrome plated Sparto tail light with improved lens and lens fitment. Usable on almost all custom style rear fenders.

Note: Not Dot Approved.

Maltese Cross Tail Light



76024 SOLD EACH Fits custom applications.

Chrome plated Maltese Cross tail light, comes pre-wired and includes a dual filament 12 volt 21/5 watt bulb.

76065 SOLD EACH

Replacement Maltese Cross light lens only.

Curved License Plate Frame



176001 SOLD EACH Fits Metric custom applications.

This slick little curved license plate frame puts the finishing touches on our Tombstone Tail Lights. It accepts 4" x 7" plates and fastens neatly to the existing holes on the base plate. The two-piece design encapsulates the plate and looks awesome from any angle.

LED Tombstone Tail Light



76060 SOLD EACH
Fits custom applications.
Tombstone tail light featuring bright
LED's instead of ordinary bulbs.

Note: Not DOT or TUV approved.

License Plate Bracket with Half Moon Stop and Tail light



76192 SOLD AS KIT Fits custom applications.

Beautifully chrome plated CNC machined license plate frame with DOT approved Half Moon LED stop and tail light. Comes complete with weld in bucket for the rear fender.

Replacement Parts:

76189 SOLD EACH Half Moon LED stop and tail light.

76190 SOLD EACH Fits custom applications.

Raw finish weld in bucket only.

Universal LED Tombstone Tail Light



176009 SOLD EACH Fits Metric custom applications.

Traditional style melded with modern technology. Our all new Tombstone Tail Light features a finely chromed housing and rich, red lens. Hi-intensity LED's make sure you get noticed.

Note: Tail Light only, does not incorporate a turn signal mounting bar / base plate. Mounting and wiring holes must be drilled for installation.

Custom Tail light and License Plate Bracket



75037 SOLD EACH

Fits custom applications.
Chrome plated tail light and license plate bracket with slotted mounting holes to allow a wider range of custom tail lights to be used.

Chrome License Plate Frame



11269 SOLD EACH

Fits all 7" x 4" license plates with 5-3/4" x 2-3/4" mounting holes.

Chrome plated die cast license frame.



Turn Signals with Lighted Curved License Plate



176003 SOLD AS KIT Fits 1700 Road Star models (excluding warrior) from 2004 thru 2006.

Get ready for the compliments when you stream line the back fender and add that custom top class look to your Road Star. Designed to flow around your stock tail light this kit fully replaces that stock bulky turn signal and license plate bracket.

Note: Installation of this accessory may be in violation of Federal motor vehicle safety standard #108. Please check your local laws first.



License Plate Bracket



176004 SOLD EACH
Fits VTX 1800C models from 2002 thru 2006 and VTX 1300C models from 2004 thru 2006.

Two vast improvements in one! the sleek License Plate Bracket slides over the eye-sore version of a mount that comes standard on the fender, plus replaces stock turn signals with Kuryakyn's exclusive Silver Bullets. Our CAD-designed lenses on red LED. Silver Bullets provide exceptional, jewel-like illumination. Comes with a pair of slotted and visored bezels.

Note: Installation of this accessory may be in violation of Federal motor vehicle safety standard #108. Please check your local laws first.

Laydown License Plate Mount



176002 SOLD EACH Fits VTX 1300 Retro/S models from 2003 thru 2006 and VTX 1800 Retro/S models from 2002 thru 2006.

The rear fenders on today's cruisers are very impressive. The license plate bracket and reflectors are a different story. Our new streamlined license frame holds a 4" x 7" plate and is truly the final touch needed. Such a difference for so little money.

Chrome License Plate Mounts WEW

11267 SOLD AS SET Flat style, fits all rear fenders from 1955 to Present, except FXWG & FXST models.

11268

Pyramid style, fits all rear fenders from 1955 to Present, except FXWG & FXST models.

Beautifully chrome plated replacements for the up right multi piece license plate mount and bracket on rear fenders. Comes with mounting hardware and two rubbers to help isolate vibration and allow you to mount the license plate to match the fender profile.

License Plate Mounting Chrome hardware Kit



05063 SOLD AS KIT Fits all models and custom applications.

License plate mounting hardware kit.



Fender Mount Skull License Plate Holders

76097 SOLD EACH

Nicely chromed fender mount license plate holder featuring trick skull design. Three of the skulls have LED's for the eyes (one each side at the top and the center one in the bottom). Uses a billet plate to mount on the rear fender.

76098 SOLD EACH

Nicely chromed fender mount license plate holder featuring trick skull design. Three of the skulls have LED's for the eyes (one each side at the top and the center one in the bottom). Uses a triangular billet plate to mount on the rear fender.


Fender Mount License Plate Holder with Diamond LED Tail Light



76091 SOLD EACH

Machined from billet aluminum and then nicely chrome plated. These horizontal fender mount license plate holders have a smooth finish and feature a diamond shaped LED tail light. They mount to the fender using a rubber block.

Fender Mount Smooth Billet License Plate Holder



76095 SOLD EACH

Machined from billet aluminum and then nicely chrome plated. These fender mount license plate holders have a smooth finish and bolt to the rear fender using a billet mounting plate.

76096 SOLD EACH

Machined from billet aluminum and then nicely chrome plated. These fender mount license plate holders have a smooth finish and bolt to the rear fender using a triangular billet mounting plate.

Fender Mount License Plate Holder with Diamond LED Tail Light




76092 SOLD EACH

Machined from billet aluminum and then nicely chrome plated. These horizontal fender mount license plate holders have a smooth finish and feature a diamond shaped LED tail light. They mount to the fender using a billet plate.



Side Mount Skull License Plate Holder



76093 SOLD EACH

Nicely chromed side mount license plate holder featuring trick skull design. Three of the skulls have LED's for the eyes (one each side at the top and the center one in the bottom). Side mount bracket bolts to either 3/4" or 1" rear axles.

Side Mount Smooth Billet License Plate Holder



76094 SOLD EACH

Machined from billet aluminum and then nicely chrome plated. These side mount license plate holders have a smooth finish and bolt to either 3/4" or 1" rear axles.

Side Mount License Plate Holder with Diamond LED Tail Light



76088 SOLD EACH

Machined from billet aluminum and then nicely chrome plated. These horizontal side mount license plate holders have a smooth finish and feature a diamond shaped LED tail light. They will bolt to either 3/4" or 1" rear axles.

Side Mount License Plate Holder with Diamond LED Tail Light



76089 SOLD EACH

Machined from billet aluminum and then nicely chrome plated. These vertical side mount license plate holders have a smooth finish and feature a diamond shaped LED tail light. They will bolt to either 3/4" or 1" rear axles.



Side Mount License Plate Holder with Diamond LED Tail Light



76090 SOLD EACH

Machined from billet aluminum and then nicely chrome plated. These radius style side mount license plate holders have a smooth finish and feature a diamond shaped LED tail light. They will bolt to either 3/4" or 1" rear axles.

Side Mount License Plate Holder with Cateye LED Tail Light



76085 SOLD EACH

Machined from billet aluminum and then nicely chrome plated. These radius style side mount license plate holders have a smooth finish and feature a cateye LED tail light. They will bolt to either 3/4" or 1" rear axles.

Side Mount License Plate Holder with Cateye LED Tail Light



76086 SOLD EACH

Machined from billet aluminum and then nicely chrome plated. These vertical side mount license plate holders have a smooth finish and feature a cateye LED tail light. They will bolt to either 3/4" or 1" rear axles.

License Plate Cateye LED Tail Light



76087 SOLD EACH
Replacement CNC LED tail light for license plate holders with cateye style tail lights.



Side Mount License Plate Holder with Maltese Cross LED Tail Light



76133 SOLD EACH

Machined from billet aluminum and then nicely chrome plated. These horizontal side mount license plate holders have a smooth finish and feature a Maltese Cross LED tail light. They will bolt to either 3/4" or 1" rear axles.

Side Mount License Plate Holder with Maltese Cross LED Tail Light



76135 SOLD EACH

Machined from billet aluminum and then nicely chrome plated. These radius style side mount license plate holders have a smooth finish and feature a Maltese Cross LED tail light. They will bolt to either 3/4" or 1" rear axles.

Side Mount License Plate Holder with Maltese Cross LED Tail Light



76134 SOLD EACH

Machined from billet aluminum and then nicely chrome plated. These vertical side mount license plate holders have a smooth finish and feature a Maltese Cross LED tail light. They will bolt to either 3/4" or 1" rear axles.

Fender Mount License Plate Holder with Maltese Cross LED Tail Light



76136 SOLD EACH

Machined from billet aluminum and then nicely chrome plated. These horizontal fender mount license plate holders have a smooth finish and feature a Maltese Cross LED tail light. They mount to the fender using a supplied **rubber block**.

76137 SOLD EACH

Machined from billet aluminum and then nicely chrome plated. These horizontal fender mount license plate holders have a smooth finish and feature a Maltese Cross LED tail light. They mount to the fender using a supplied **block mount**.

Note: Fender mount license plate holders are supplied with either a rubber block mount or aluminum block mount depending on part number ordered.



Stainless Side Mount Tail Light & License Plate Brackets

Here's a fine selection of simple, yet sturdy, axle-mount tail light and license plate brackets. Designed for either left side or right side mounting, these durable stainless creations are offered as a complete assembly for both license plate & tail light or license plate only. **They' re made for 3/4" rear axles.**

Left Side Mount License Plate Holder



76122 SOLD EACH

Fits custom applications using 3/4" axles.

Mirror polished **left side** mount stainless steel license plate bracket.

Right Side Mount License Plate Holder



76123 SOLD EACH

Fits custom applications using 3/4" axles.

Mirror polished **right side** mount stainless steel license plate bracket.

Left Side Mount Tail Light & License Plate Holder



76120 SOLD EACH
Fits custom applications using 3/4" axles.
Mirror polished **left side** mount stainless steel tail light & license plate bracket. Takes Cat-eye style tail light PT# 76018 or 76058, not included.

Right Side Mount Tail Light & License Plate Holder



76121 SOLD EACH
Fits custom applications using 3/4" axles.
Mirror polished **right side** mount stainless steel tail light & license plate bracket. Takes Cat-eye style tail light PT# 76018 or 76058, not included.



Handlebar Switch



75009 SOLD EACH
Fits custom applications.
Chrome plated Hi / Low or turn signal handlebar switch for 1" handlebars.

Universal Button Switch



75063 SOLD EACH Fits custom applications.

Heavy duty universal Horn or Kill button switch.

Universal Switch



75062 SOLD EACH Fits custom applications.

Heavy duty universal Dimmer or Turn signal switch.

Universal Stop Light Switch



75008 SOLD EACH Fits custom applications.

Heavy duty universal stop light switch. Pull on position, swivel mounted and 5" long.

Button Switches



75015 SOLD EACH Fits custom applications. Button switch for starter, horn or turn signal.

75016 SOLD PACK OF 10 Replacement short button cap.

75065 SOLD PACK OF 10 Replacement long button cap.

Rocker Switches



75064 SOLD EACH Fits custom applications. Run / Off rocker switch.

75066 SOLD EACH Fits custom applications. Plain rocker switch.

75017 SOLD EACH Fits custom applications. Hi / Low rocker switch.

Push Button Switch



75007 SOLD EACH Fits custom applications. Chrome plated horn / starter button.

Round Key Ignition Switch



75004 SOLD EACH
Fits custom applications.
Two position (off, ignition with lights) ignition switch with round keys to provide tamper resistance. Switch is 1-3/4" long with 1-3/8" outside diameter.

75003 SOLD EACH
Fits custom applications.
Three position (off, ignition and ignition with lights) ignition switch with round keys to provide tamper resistance.
Switch is 1-3/4" long with 1-3/8" outside diameter.

Mini Push Button Switch



75214 SOLD EACH
This tiny little stainless steel push button switch comes with a special radius shaped spacer to allow mounting in handlebars. Switch works for turn signal, starter, horn, kill or hi-low, must be used with a switch relay. Requires a 9/32" hole and 5/16" UNF nut. Switch is less than 1/2" in diameter and sticks only 1/4" above the handlebar surface. Can also be used on flat surfaces without using the radius shaped spacer. Switch comes with 20" wires installed.



Handlebar Stop Light Switch



75014 SOLD EACH Fits custom applications. Handlebar stop light switch.

Starter Push button Swtich



75239 SOLD EACH
Fits custom applications.
Made in USA 15amp starter push button swtich with 15/32 - 32 UNS thread.

Custom Horn



75024 SOLD EACH Fits custom applications.

Nicely chromed 12 volt horn with 4" mounting bracket for custom applications.

Horn Cover



175001 SOLD EACH Fits V Star 650 models from 1998 thru 2006 and V Star 1100 models from 1999 thru 2006.

Making your presence known is a beautiful thing. But the horn itself sure isn't. This bolt-on chrome cover ensures your horn is heard but not seen.

Early Style Horn



75023 SOLD EACH
Fits custom applications.
Early style 12 volt electric horn with nicely chromed grill.

12 Volt Custom Horn



75025 SOLD EACH Fits custom applications.

12 volt universal horn with chrome face.

Regulator Cover



150001 SOLD EACH Fits all Road Star 1600 / 1700 models (excluding Warrior).

150003 SOLD EACH Fits all Road Star 1600 models.

Flow some chrome over your regulator and add sparkle to this bland part. These traditional finned style regulator covers contain slots to allow ample air flow to keep your regulator cool and functional.



75067 SOLD AS KIT Fits custom applications.

Chrome plated 12 voltroduction of the OEM trumpet horn.



High Performance Maintenance Free Batteries

Killer Watts High Performance Maintenance Free batteries are a must if high power is top priority in a replacement battery. Killer Watts means more power, less maintenance and longer life.


Killer Watts High Performance Maintenance Free batteries are your best choice for motorcycles.

No Spilling, No Leaks, No Water to check and topping off is a thing of the past.

Increased Power and up to 30% More Cranking Amps thanks to a radial grid design and additional plates.

Long Lasting which means Killer Watts High Performance Maintenance Free batteries will last up to three times longer than conventional batteries.

Exceptional Resistance to Vibration makes Killer Watts High Performance Maintenance Free batteries the most reliable battery on the market today.





High Performance Maintenance Free Batteries





82005 SOLD EACH **Battery type :** YTX20HL-BS

Voltage: 12V

Capacity: 18 Amp Hrs

Amps: 1.8

Cold cranking amps: 310

Dimensions: 6-7/8" x 3-7/16" x 6-1/8"

Weight w/o Acid: 12.4 lbs

Polarity:



Terminal Type:



Absorbed Glass Mat (AGM) Technology is an advanced battery design used in Killer Watts Maintenance free batteries that eliminates water loss. Once it's filled with acid the battery is permanently sealed - so you'll never need to fill it with water or check the acid level.

Long life

Because of its lead calcium design, the AGM battery will hold its specific gravity more than three times longer than conventional lead antimony types. This means much longer periods between charges when the battery is used in a standby mode, like winter storage.

Sealed, Non-Spillable

It's totally sealed and all of the acid is absorbed in the special plates and separators, so there is no need to worry about acid leaks on valuable vehicle parts and accessories.

These batteries are filled, charged and sealed at the factory. But due to various shelf storage periods, all batteries should be checked prior to putting into service to determine if they have a minimum of 12.8 Volts. If not they will require charging at 1amp or less until they reach the minmum of 12.8 Volts before putting into service.

82006 SOLD EACH **Battery type :** YTX24HL-BS

Voltage: 12V

Capacity: 21 Amp Hrs

Amps: 2.1

Cold cranking amps: 350

Dimensions: 8-1/8" x 3-7/16" x 6-3/8"

Weight w/o Acid: 12.4 lbs

Polarity:



Terminal Type:



Note: Battery Fitment Applications on Following Page



High Performance Maintenance Free Battery Applications

Kawasaki			
Model	c.c.	Year	PT#
KZ1000-E ST, Shaft	1000	1979 thru 1980	82005
KZ1000, LTD, CSR	1000	1981 thru 1983	82005
KZ1000-R Replica	1000	1982 thru 1983	82005
KZ1000-C Police	1000	1980 thru 1981	82005
KZ1000-P Police	1000	1982 thru 2001	82005
KZ1000-P Police	1000	2000 thru 2003 & 2005	82005
ZG1000-A Concours	1000	1986 thru 2005	82005
KZ1100-B GP	1100	1981	82005
KZ1100-A, LTD	1100	1981 thru 1983	82005
ZG1200 Voyager XII	1200	1986 thru 2003	82006
KZ1300 Touring	1300	1979 thru 1982	82006

c.c.	Year	PT#
750	1973 thru 1974	82005
920	1982	82006
920	1983	82006
920	1981 thru 1983	82006
1000	1984 thru 1985	82006
1100	1986 thru 1999	82006
1100	1978 thru 1981	82006
1100	1982	82006
1200	1983 thru 1985	82006
1300	1986 thru 1993	82006
1300	1996 thru 2006	82005
1600	1999 thru 2006	82005
	750 920 920 920 1000 1100 1100 1200 1300	750 1973 thru 1974 920 1982 920 1983 920 1981 thru 1983 1000 1984 thru 1985 1100 1986 thru 1999 1100 1978 thru 1981 1100 1982 1200 1983 thru 1985 1300 1986 thru 1993 1300 1996 thru 2006

Honda			
Model	c.c.	Year	PT#
GL1000 Gold Wing	1000	1975 thru 1979	82006
CBX1000 Super Sport	1000	1979 thru 1982	82005
CBX1000 Super Sport	1000	1982	82006
VF1100S V65 Sabre	1100	1984 thru 1985	82005
GL1100 Gold Wing	1100	1980 thru 1983	82006
GL1200 Gold Wing	1200	1984 thru 1987	82006
GL1800 Gold Wing	1800	2001 thru 2006	82005
NRX1800 Valkyrie Rune	1800	2004 thru 2005	82005
VTX1800C, F, N, R Retro, S	1800	2002 thru 2005	82005

Suzuki			
Model	c.c.	Year	PT#
QUV620F	620	2005	82005
GT1400GC, D, T Cavalcade	1400	1986 thru 1988	82006



Conventional Batteries



A workhorse battery engineered to protect against corrosion, withstand vibration and deliver high cranking power.

The industry standard for motorcycles, our Conventional Battery is anything but conventional. This workhorse is for applications requiring operation on uneven surfaces and vibrating environments - even when the weather's dealing its worst. It's the rugged, reliable and dependable battery that customers are looking for!

These features are built into our conventional manifold vented battery - and every battery in the Killer Watts line :

Patented separators provide high cranking power
Though- partition construction delivers maximum power.
Unique sealed posts resist corrosion for longer battery life.
Polypropylene cover and container thwart damage from gas, oil and impact. Heat-sealed, bonded unit fabrication protects against seepage and corrosion.



Note: All Conventional Batteries are shipped dry without acid, the acid for battery activation is not included. Instructions on how to fill the battery with acid are included.

82000 SOLD EACH **Battery type:** 12N7-4A

Voltage: 12V

Capacity: 7 Amp Hrs

Amps: 0.7

Cold cranking amps: 74
Dimensions: 5.32" x 3" x 5.25"
Weight w/o Acid: 4.9 lbs
Acid Volume: 16.9 oz

Polarity:



Terminal Type:









Front View

Side View

Top View

Suzuki C.C. Model Year GT380 Sebring 380 1972 thru 1977 GS400X 400 1977 thru 1978 T500 Titan 500 1968 thru 1975 GT500 Titan 500 1976 thru 1977

Battery Rubber Strap



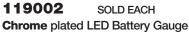
75031 SOLD EACH
Fits custom applications and FXST /
FLST models 1991 to Present, FL(H)T models 1980 to 1992, XLCR models 1977 to 1978 and 1979 XL models.

Rubber battery hold down strap.

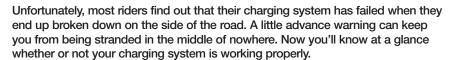


LED Battery Gauge









Our LED Battery Gauge is an array of LEDs indicating the operating voltage of the bikes electrical system. Green LEDs represent the normal operating range of your charging system, 12.5v to 14.5v. Amber LEDs warn the rider that the bike is not charging. If the reading drops below 10v or exceeds 15v, a flashing red LED will alert the rider of an impending stall or the possibility of damage to the battery and/or sensitive electronic components on the motorcycle.

Simple two wire connection and a compact size (about 2" x 3/4" x 3/16") make installation a breeze. A daylight sensor automatically adjusts the brightness of the LEDs. They are bright during the day for visibility and dim at night so as not to blind the rider.

Moroso Blue Max Ignition Wire Sets



The superiority of Blue Max 8mm, 800 ohm Spiral Core Wire comes from over 25 years of continual refinement. The combination of our engineers' expertise and a rigorous testing program gives you the finest ignition wire available for your bike

74027 SOLD AS SET Black lead wire set, Powersports, 90 degree terminal connector.

74028 SOLD AS SET Red lead wire set, Powersports, 90 degree terminal connector.

74029 SOLD AS SET **Yellow lead** wire set, Powersports, **90 degree terminal connector.**

74030 SOLD AS SET Black lead wire set, Powersports, Straight terminal connector.

Anti Vibration Mounts



28002 SOLD PACK OF 3 Fits custom applications. Anti Vibration Mounts with 5/16" UNF studs.

28001 SOLD PACK OF 3 Fits custom applications. Anti Vibration Mounts with 5/16" UNC studs.

Anti vibration mounts perfect for mounting gas tanks, oil tanks, battery boxes and all kinds of electronic parts to insulate them from vehicle vibrations.

Mount Stud Cover



28006 SOLD EACH
Chrome aluminum rubber mount stud cover. Fits over the black rubber mount, adds a nice touch especially where the mounts are visible on wide tire frames.

74031 SOLD AS SET Red lead wire set, Powersports, Straight terminal connector.

74032 SOLD AS SET **Yellow lead** wire set, Powersports, **Straight terminal connector**.

Wire Sleeve Kits

74024 SOLD AS KIT Black insulated wire sleeve kit.

74025 SOLD AS KIT **Red** insulated wire sleeve kit.

74026 SOLD AS KIT **Yellow** insulated wire sleeve kit.





No holes

75232 SOLD EACH Fits custom applications.

Beautifully **chrome plated** billet aluminum coil bracket with machined highlights, accepts single and dual tower Dyna brand coils. **(style A)**

75238 SOLD EACH Fits custom applications.

Gloss black powered coated billet aluminum coil bracket with machined highlights, accepts single and dual tower Dyna brand coils. (style D)

With ignition switch hole

75230 SOLD EACH
Fits custom applications uses
KW PT# 75004 or 75002 ignition key
switch (not included).

Beautifully **chrome plated** billet aluminum coil bracket with machined highlights, accepts single and dual tower Dyna brand coils. **(style C)**

75236 SOLD EACH
Fits custom applications uses
KW PT# 75004 or 75002 ignition key
switch (not included).

Gloss black powered coated billet aluminum coil bracket with machined highlights, accepts single and dual tower Dyna brand coils. (style F)

With ignition switch & starter button hole

75231 SOLD EACH
Fits custom applications uses KW PT#
75004 or 75002 ignition key switch and a heavy duty starter button

Beautifully **chrome plated** billet aluminum coil bracket with machined highlights, accepts single and dual tower Dyna brand coils. **(style B)**

(not included).

75237 SOLD EACH

Fits custom applications uses KW PT#
75004 or 75002 ignition key switch and a heavy duty starter button (not included).

Gloss black powered coated billet aluminum coil bracket with machined highlights, accepts single and dual tower Dyna brand coils. (style E)

Chrome Plated Thunderbolt Coils



74008 SOLD AS KIT Fits custom applications.

Chrome plated 12 voltVolt ignition coil with black spark plug leads. Coil mounting bracket not included and must be ordered separately.

Improved version to the classic round style coils. Internal windings are 100% immersed in a genuine oil filled jacket which cannot become brittle or crack like in cheaper versions.

74009 SOLD EACH

Nicely chromed ignition coil mounting bracket for round ignition coils.



Champion Copper Plus Spark Plugs

Features include a wider base insulator which provides an easier path to speed the transfer of heat, and a longer insulator nose containing a center electrode of pure copper inside of chrome nickel to transfer heat between firing and help resist fouling.

Honda models

74033 SOLD IN PACK OF 4

Champion# RA8HC

Fits:

VT700C Shadow models from 1986 thru 1987

VT800C Shadow models 1998

VT1100 Shadow models from 1985 thru 2006 GL1500 Goldwing models from 1986 thru 1987 GL1500CD Valkyrie models from 1997 thru 2002

Suzuki models

74033 SOLD IN PACK OF 4

Champion# RA8HC

Fits:

VL800 Intruder Volusia models from 2001 thru 2004 VL1500 Intruder LC models from 1998 thru 2004 C50 Boulevard models from 2005 thru 2006 C90 Boulevard models from 2005 thru 2006

Kawasaki models

74033 SOLD IN PACK OF 4

Champion# RA8HC

Fits:

VN 1500 Vulcan models from 1987 thru 2005 VN 1600 Vulcan models from 2003 thru 2006 VN 2000 Vulcan models from 2004 thru 2006 CHAMPON CONTROL OF THE PARTY OF



Yamaha models

74033 SOLD IN PACK OF 4

Champion# RA8HC

Fits:

XVS 650 V Star models from 1998 thru 2006

XVZ 1300 A Royal Star models from 1996 thru 2001

XVZ 1300 TF Royal Star Venture models from 1999 thru 2006

XV 1600 Road Star models from 1999 thru 2003

XV 1700 Road Star models from 2004 thru 2006

XV 1700 PC Road Star Warrior models from 2002 thru 2006

74034 SOLD IN PACK OF 4

Champion# RN12YC

Fits:

XV 535 S Virago Special models from 1996 thru 1997

XV 535 S Virago models 1997

XV 750 Virago models from 1996 thru 1998

XV 1100 S Virago Special models from 1996 thru 1998

XVS 1100 V Star models from 1999 thru 2006

CHAMPION

Champion Power Sport Spark Plugs

Honda models

74047 SOLD IN PACK OF 2

Champion# 8405

Fits:

VT700C Shadow models from 1986 thru 1987

VT800C Shadow models 1998

VT1100 Shadow models from 1985 thru 2006

GL1500 Goldwing models from 1986 thru 1987

GL1500CD Valkyrie models from 1997 thru 2002

Suzuki models

74047 SOLD IN PACK OF 2

Champion# 8405

Fits:

VL800 Intruder Volusia models from 2001 thru 2004 VL1500 Intruder LC models from 1998 thru 2004 C50 Boulevard models from 2005 thru 2006 C90 Boulevard models from 2005 thru 2006

Kawasaki models

74047 SOLD IN PACK OF 2

Champion# 8405

Fits:

VN 1500 Vulcan models from 1987 thru 2005 VN 1600 Vulcan models from 2003 thru 2006 VN 2000 Vulcan models from 2004 thru 2006 Champion Power Sport Spark Plugs are packaged for convenient over-the-counter consumer sales, features include a wider base insulator which provides an easier path to speed the transfer of heat, and a longer insulator nose containing a center electrode of pure copper inside of chrome nickel to transfer heat between firing and help resist fouling.

Yamaha models

74047 SOLD IN PACK OF 2

Champion# 8405

Fits:

XVS 650 V Star models from 1998 thru 2006

XVZ 1300 A Royal Star models from 1996 thru 2001

XVZ 1300 TF Royal Star Venture models from 1999 thru 2006

XV 1600 Road Star models from 1999 thru 2003

XV 1700 Road Star models from 2004 thru 2006

XV 1700 PC Road Star Warrior models from 2002 thru 2006

74044 SOLD IN PACK OF 2

Champion# 8812

Fits

XV 535 S Virago Special models from 1996 thru 1997

XV 535 S Virago models 1997


XV 750 Virago models from 1996 thru 1998

XV 1100 S Virago Special models from 1996 thru 1998

XVS 1100 V Star models from 1999 thru 2006



Solo Seats



These seats are constructed with a steel seat base and are covered with high quality naugahyde. Use our seat springs and the correct bracket to mount on most frames for the old school ride. Available in BLACK.

25011 SOLD EACH Style A: Plain Solo Seat. Measures 11.5" long x 9" wide.

25014 SOLD EACH **Style D**: Large Plain Solo Seat. Measures 13" long x 12" wide.

25013 SOLD EACH **Style B**: Hi-Back Solo Seat. Measures 11.5" long x 9" wide.

25016 SOLD EACH **Style E**: Large Hi-Back Solo Seat. Measures 13" long x 12" wide. **25012** SOLD EACH Style C: Regal Solo Seat. Measures 11.5" long x 9" wide.

25015 SOLD EACH **Style F**: Large Regal Solo Seat. Measures 13" long x 12" wide.

Antique Style Pillion Pad



25017 SOLD EACH

Antique style pillion pad a perfect match for our solo seats. Pad measures 11" x 4-3/4" wide. Pad features reinforced grommets for mounting the "Old School" way. Made from black naugahyde.

On / Off Style Pillion Pad



25018 SOLD EACH

This on / off style pillion pad is the answer for the rider with an occasional passenger. 6 suction cups make this an easy on easy off deal. Pad measures 10-1/2" long x 5-3/4" wide x 3-1/2" high. Carpeted bottom is also easy on the paint. Made from black naugahyde.



Yamaha V-Star Single Seat with Separate Pillion



125003 SOLD EACH Fits Yamaha V-Star **1100 Custom** models.

125004 SOLD EACH Fits Yamaha V-Star **1100 Classic** models.

125002 SOLD EACH
Pillion seat with suction cups for Softail single seat PT# 125003 and 125004.

These Yamaha V-Star black Single seats and separate pillion seats are constructed with cast urethane foam and then covered with high quality naugahyde.

Honda Shadow Universal Retro Style Solo Seat Mounting Kit



125011 SOLD AS KIT Fits Honda Shadow VLX 600 models from 1999 to present.

Mounting kit for Universal Retro style solo seats **PT# 25047.**

Honda Shadow Universal Retro Style Solo Seat Mounting Kit



Yamaha V-Star Cobra Seat



125005 SOLD EACH Fits Yamaha V-Star **1100 Custom** models.

125006 SOLD EACH Fits Yamaha V-Star **1100 Classic** models.

Yamaha V-Star black Cobra seat constructed with cast urethane foam and then covered with high quality naugahyde.

Universal Retro Style Solo Seat



25047 SOLD EACH Fits custom applications.

Universal Retro style solo seat constructed with a chrome plated seat pan then covered with black leather using chrome rivets. Seat has a flip in the back for support and to keep you from sliding off when riding. Seat measures 12.50" long and 11" wide.

Note: requires solo seat mounting bracket kit, order separately.

125012 SOLD AS KIT Fits Honda Shadow VLX 600 models from 1999 to present.

Mounting kit for Universal Retro style solo seats **PT# 25048.**

Honda Shadow Pillion Seat



125009 SOLD EACH Fits Honda Shadow VLX 600 models from 1999 to present.

Honda Shadow black Pillion seat constructed with cast urethane foam and then covered with high quality naugahyde.

Universal Retro Style Solo Seat



25048 SOLD EACH Fits custom applications.

Universal Retro style solo seat constructed with a chrome plated seat pan then covered with black leather using chrome rivets. Seat has a flip in the back for support and to keep you from sliding off when riding. Seat measures 11.50" long and 9" wide.

Note: requires solo seat mounting bracket kit, order separately.

Yamaha V-Star Universal Retro Style Solo Seat Mounting Kit



125007 SOLD AS KIT
Fits Yamaha V-Star **1100 Custom** and **1100 Classic** models.

Mounting kit for Universal Retro style solo seats PT# 25047 and 25048.



Seat Springs



25006 SOLD EACH Fits custom applications. 3" seat spring

25007 SOLD EACH Fits custom applications. 5" seat spring

Beautifully chrome plated universal seat springs, will fit most custom seat and saddles.

Universal Solo Seat Bracket



25019 SOLD EACH

This universal black powder coated solo seat nose bracket is perfect for our line of solo seats. Bolts right up for a clean uncluttered look.

Universal Tilt-Up Seat Bracket Square End



25020 SOLD EACH Fits Custom applications.

Adapts to most seats and frames. Fits all top frame tubes up to 1-3/4" (45mm) and comes with slotted holes for flexibility in mounting. Quality steel construction with chrome plating.

Custom Tapered Seat Spring



25008 SOLD EACH Fits custom applications. 3" tapered seat spring

Nicely chromed tapered seat spring, for almost all custom solo seat applications.

Universal Seat Bracket



25005 SOLD EACH Fits custom applications.

Nicely chromed universal rear seat bracket.

Quick Release Seat Pin



25003 SOLD EACH

Fits custom applications.

Precision machined stainless steel quick release seat pin. The pin is held in place by a spring loaded ball detent and is easily pushed out so you can remove the seat.

Universal Seat Bracket



25002 SOLD EACH Fits all frame backbones up to 1-3/4" and comes with slotted holes for mounting.

Quality steel universal seat bracket with a chrome finish.



Phantom II Goggles



34001

SOLD EACH

These stylish goggles come with one piece polycarbonate lenses and include a cushioned headband and air vents to help prevent misting. Will fit over many spectacles.

Black Bungee Cords



81002 SOLD IN PACK OF 10 Black 24" Bungee cords.

81004 SOLD IN PACK OF 10 Black 16" Bungee cords.

These cords are all you need to handle your tie down needs without disturbing the appearance of your motorcycle.

Heavy Duty Flat Nylon Tie Down Straps



81001 SOLD IN PAIRS Heavy duty black straps woven from weather resistant nylon web.


Heavy Duty Tie Downs



81003 SOLD IN PAIRS Extra heavy duty tie downs.

The locking cam is 'toothed' and two sided, not just clamping the strap, but gripping it between two facing toothed jaws that will not vibrate loose or pull free. The strap is woven from weather resistant nylon web, is 5 feet long and 1" wide and fitted with 3/8" vinyl coated steel hooks.

Laser Alignment Tool



81006 SOLD AS KIT Laser wheel alignment tool by Tiger Manufacturing.

For a motorcycle to turn, brake, accelerate and maintain stability at high speeds the front and rear wheels must be inline. That's why a motorcycle is called a single track vehicle. Most bikes are set-up by lining up the rear wheel belt or rear chain to the transmission pulley or sprocket, believe it or not, this is not correct. Actually, this should be handled AFTER the wheels are aligned.

By using this kit and the tools provided, you can quickly align the rear wheel to the front wheel and thus achieve dynamic stability. It's a simple tool that handles a very complex job. It takes an engineer to understand single-track vehicle dynamics. This tool keeps you out of school and on the road much safer. Used as instructed, it will make your bike stop straight and do burnouts without going sideways. Your belt will last much longer, so will chains and tires. Plus, when you get a little wild in the corners the bike will go around right and left corners equally. Also, at high speed it will feel solid, instead of like you are on ice.











Chrome Rotor Covers



142004 SOLD IN PAIRS Fits GL 1800 models from 2001 thru

These high quality Rotor Covers feature a flawless, smooth show chrome finish. Their durable composite construction is lightweight and can never rust. Exclusively Kuryakyn, our covers feature rounded edges on all openings, gussets where needed for strength and a new streamlined look that make our covers a cut above the rest. By themselves, or with our famous LED Ring of Fire, these will give your Wing a glimmering, classy appearance.

Rear Wheel Ring of Fire



176018 SOLD PAIRS
Fits GL 1800 models from 2001 thru
2006. Chrome Rotor Cover with **Amber Ring of Fire.**

We see your love for the Flow from the front wheel Ring of Fire; now light the rest of your Gold Wing with the new Rear Wheel Ring of Fire. With all the mounting hardware you will need, these beauties cast that same glow out front under your saddlebags.

Chrome Rotor Covers with LED Ring of Fire



142000 SOLD EACH Fits GL 1800 models from 2001 thru 2006. Chrome Rotor Cover with **Amber Ring of Fire.**

142001 SOLD EACH
Fits GL 1800 models from 2001 thru
2006. Chrome Rotor Cover with **Amber**and **Blue Ring of Fire.**

142002 SOLD EACH
Fits GL 1800 models from 2001 thru
2006. Chrome Rotor Cover with
Amber, Blue and Green Ring of Fire.

142003 SOLD EACH
Fits GL 1800 models from 2001 thru
2006. Chrome Rotor Cover with
Amber, Red and Blue Ring of Fire.

Here's an accessory no GL1800 should be without. Chrome Rotor Covers with our LED Ring of Fire. These high quality Rotor Covers feature a flawless. smooth show chrome finish. Their durable composite construction is lightweight and can never rust. Exclusively Kuryakyn, our covers feature rounded edges on all openings, gussets where needed for strength and a new streamlined look. With our Ring of Fire, there are two separate rows of LED lights. On all versions, a row of amber LEDs shine out, away from the bike through each window in the chrome ring. A second row of LEDs shine in, toward the wheel, illuminating it with a brilliantly vibrant glow. This secondary row is offered in several color options to complement most paint schemes. Improved design features encapsulated circuit boards that withstand exposure to the elements.

Chrome Wheel Spoke Cover



160004 SOLD AS SET Fits GL 1800 models from 2001 thru 2006.

No need to spend a ton on chroming your wheel. These easy to install chrome accents make a huge statement. Lots of flash especially if you have our "Ring of Fire". Very light weight and even distribution so re-balance is not necessary.





Front Fender Tip



122000 SOLD EACH Fits GL 1800 models from 2001 thru 2006

Combine this beauty and protection with our PT#176015 LED side strips or just add it by itself. With a few seconds for simple installation, it really perks up that front fender.

Chrome Eyebrows



176013 SOLD IN PAIRS Fits GL 1800 models from 2001 thru 2006.

"Chrome Eyebrows" close that unsightly gap between your headlamps and fairing. This beautifully radiused chrome strip melds the fairing components together perfectly. With simple installation, add that classy touch to the front fairing of your Gold Wing.

LED Front Fender Accent



176015 SOLD IN PAIRS Fits GL 1800 models from 2001 thru 2006.

Designed to blend with the smooth lines of the GL1800 front fender, this sleek chrome molding encases a slim lens, housing a bright series of LEDs. Stunning good looks and additional visibility will make this a popular addition to any GL1800.

Fairing Scoop Trim



124001 SOLD EACH Fits GL 1800 models from 2001 thru 2006.

Wow! Does this easily installed chrome fairing scoop trim add class or what?

Fairing Intake Vent Inserts



124000 SOLD IN PAIRS Fits GL 1800 models from 2001 thru 2006.

Transform the plain-Jane "black hole" fairing air intake vents with stylish chrome inserts. It couldn't be easier just clean the inlet surface, peel and stick!

Shark Tooth Fender Accents



150025 SOLD IN PAIRS Fits GL 1800 models from 2001 thru 2006.

Fill in the gaping holes on your front fender with the stylish Shark Tooth Fender Accents. These little beauties add that finishing touch to the empty holes on the front fender.

Shark Gills



150024 SOLD IN PAIRS Fits GL 1800 models from 2001 thru 2006.

Make your mile munching Gold Wing look like the asphalt eating predator it is with our Shark Gill Fairing Accents. Shark Gills are racy, one-piece, chrome plated accents incorporating a streamlined main beam with six stylish vanes. Instantly gives the fairing exit vent an aggressive, high speed appearance. They are held in place with a high-tech adhesive and installation requires no drilling or disassembly of the motorcycle; it only takes a few minutes.





Lightning Valve Covers



176023 SOLD SET OF 4 Fits GL 1800 models from 2001 thru 2006.

With this set of Chrome Valve Covers, you can create a sleek, uniform look without compromising the integrity of the stock valve covers and risking leakage or less than perfect fitment. Our chrome covers are held on by a two sided adhesive pad designed specifically for high temperatures they fit snugly right on top of the stock valve covers, so they look exactly like replacement chrome covers, but without the expense or the potential headaches.

Chrome Timing Chain Cover Set



150026 SOLD AS SET Fits GL 1800 models from 2001 thru 2006.

If your eyes hurt from looking at the ugly aluminum cam chain cover, but you don't want the expense and hassle of having the cover chromed, you're in luck. Our new chrome Timing Chain Cover Set for GL1800 covers the entire timing chain cover in minutes. Just peel and stick! The strong adhesive is specially designed for high temperatures. A chrome version of the stock screw-in cap is included.

Boomerang Frame Covers



150027 SOLD IN PAIRS Fits GL 1800 models from 2001 thru 2006.

We've made our enormously popular frame covers even better. We've added carefully designed and perfectly placed rubber scuff protectors in the crucial areas. Very stylish as well.





Pivot Cover



150028 SOLD IN PAIRS Fits GL 1800 models from 2001 thru 2006.

This attractive flash of chrome nicely contrasts the matte aluminum finish of the GL1800 perimeter frame. Easy-on, easy-off for service.

Dually ISO Pegs



144040 SOLD IN PAIRS Fits all GL 1800 models.

The first of the GL1800's had barely hit the streeet when riders began asking us for footpegs for them. Now available as a direct replacement, these classy looking, comfortable pegs can be installed in minutes.

ISO Brake Pedal Pad



143012 SOLD EACH Fits all GL 1500 and Valkyrie (ex. Rune) models.

The ISO brake pedal pad covers the raw, unfinished end of your brake pedal. Beautiful chrome with rubber inserts provide a non slip surface.

Driver Floorboard Kit



144042 SOLD AS KIT Fits GL 1800 models from 2001 thru 2006.

Put your feet in a more comfortable position, update foot controls, and improve the look of your bike, all at one time. Our new Driver Floorboard kit includes a built-in heel-toe shifter and a brake lever for the ultimate in comfort and convenience. The latest addition to Kuryakyn's exclusive ISO family, our finely chromed driver boards have cushy, full length ISO rubber inserts to absorb vibration. The boards fold up for easy maneuvering in tight spaces and to allow access to the stock kickstand. The kit installs in minutes.

Dually ISO Pegs



144041 SOLD IN PAIRS Fits all GL 1500 and Valkyrie (ex. Rune) models.

Direct replacement for the stock rider pegs.

Transformer Floorboard



144044 SOLD IN PAIRS Fits GL 1500 SE models from 1990 thru 2000.

176012 SOLD IN PAIRS Fits GL 1800 models from 2001 thru 2006

Kuryakyn Transformer Floorboards blend style, function and comfort. A direct replacement for the stock passenger floorboards, the Transformer Boards bolt up in minutes. Even when not in use, these finely chromed boards are a great improvement over the dull aluminum stock units. When folded down, they offer a secure, comfortable perch for passengers. The stock height adjustability is still fully functional on GL 1500 SE models.

The most important and unique feature of this system is the hidden retractable passenger cruise pegs. A folding arm and footrest deploys to provide an alternate foot position 4-1/2" higher and 5-1/2" farther forward than the stock foot position.





Ergo II Cruise Mounts



144043 SOLD AS SET Fits GL 1800 models from 2001 thru 2006.

Ergo II Cruise Mounts are undeniably the best highway peg available for the GL1800. The sturdy two piece clamp assembly is easily installed and locates the swingarm mounting point high and tight for excellent cornering clearance. Providing a wide range of adjustability, the Ergo II is sure to please.

Note: Kuryakyn Highway Pegs offer a wide range of adjustment. It is the reponsibility of the installer or the end user to ensure they do not interfere with the operation or cornering clearance of the motorcycle.

Chrome Widestyle Lever Sets



165013 SOLD IN PAIRS Fits GL 1500 models from 1990 thru 2000.

165014 SOLD IN PAIRS Fits GL 1800 models from 2001 thru 2006.

Our own exclusive design features reamed brass bushings. These are wider and more comfortable chrome levers, very popular among riders with small hands.

Replacement Ergo II Cruise Mount Arms



144039 SOLD IN PAIRS Replacement short Ergo II arm 4-1/2" long.

143013 SOLD IN PAIRS Replacement long Ergo II arm 6" long.

Replacement arms are offered both to replace crash or tip over damage and to help tailor the footpeg placement for taller or shorter riders. All Ergo and Ergo II Cruise Pegs come standard with 6" arms.

ISO Grips



164013 SOLD IN PAIRS Fits Gold Wing models from 1975 thru 2006.

Combining style and comfort, Kuryakyn ISO Grips are a quantum leap forward in handgrip design. Like the popular ISO pegs, these grips provide a soft, non slip surface that dampens operating vibration. Recessed areas between the ISO pads permit air flow for added comfort in hot weather. The knurled accent ring adds a classy detail.

Note: These grips do not support the heated grip option on many late model bikes. They also are not compatible with "bar-end" weights found on many bikes. The majority of the time, removing these weights is a simple affair and the vibration absorbing quality of our ISO grips more than compensates for the vibration damping lost by removal of the bar-end weight.

Ergo Cruise Pegs



144038 SOLD IN PAIRS Fits GL 1500 models from 1998 thru 2000 and all Valkyrie (ex. Interstate) models.

The Ergo arms with Dually ISO pegs are Ergonomically designed for maximum driver comfort, these mounts make possible an unbelievable range of adjustment for the tall, short or in between rider. The articulated mounting bracket is made of highly polished stainless steel for extreme strength, great looks and simple installation.

The 6" long chrome swing arm has an ingenious locking mechanism and is canted at a 6 degree angle which angles the pegs just the right amount for ideal comfort.

Handlebar Risers



164015 SOLD AS SET Fits GL 1800 models from 2001 thru 2006.

With 5 different position options, adjust your handlebars to make your Gold Wing the most comfortable rider. With all the parts you need we don't know anyone who offers this many options and convenience in one set.





LED Lighted Trunk Molding



176021 SOLD IN SET OF 3 Fits GL 1800 models from 2001 thru 2006.

Pure class best describes this beautiful lighted chrome trunk molding. Styled to be a perfect match for our lighted saddlebag molding, they look incredible in a complete set. Two circuit LEDs function as both running and brake lights for a highly visible, long lasting light source that places a minimal draw on the electrical system. These great looking moldings install in a fraction of the time as old fashioned light bars.

Saddlebag Top Accents



151002 SOLD IN PAIRS Fits GL 1800 models from 2001 thru 2006.

Add some "eye candy" to your plain Jane saddlebags and added protection to the top corner from those annoying surface scratches. Just stick'em on and get ready for the compliments.

LED Lighted Saddlebag Molding



176022 SOLD IN SET OF 4 Fits GL 1800 models from 2001 thru 2006.

These chromed replacement lighted moldings add the sparkle and elegance of the old style chromed tubular light bars without the added weight, mounting holes, potential for rust, and maintenance. These replace existing parts on the bike so there is no added bulk. All stock mounting points and hardware are retained. State of the art LED lights have an eye catching, brilliant quality that draws minimal power and generates very little heat. These lighted moldings look great by themselves, or with the other LED accessories that we offer for the GL 1800. Any other type of light bar is now ancient history.

Saddlebag Bottom Trim Molding



151001 SOLD IN SET OF 3 Fits GL 1800 models from 2001 thru 2006. **Trim molding without LEDs.**

176019 SOLD IN SET OF 3 Fits GL 1800 models from 2001 thru 2006. **Trim molding with Red LEDs.**

Highlight this otherwise dull drab panel with our all new chrome or chrome & LED mini strips. These Bottom Trim Moldings replace your stock components and add the finishing touch to the bottom of your Saddlebags. The LED options adds that finishing touch to completely light up the rear molding of your bike. Works well with Lighted Trunk Molding part PT#176021 and Lighted Saddlebag molding PT#176022.

Pulsating Brake Light Controler



176025 SOLD EACH Fits all GL 1500 and 1800 models.

Warn drivers you're stopping with pulsating brake lights for the back of your Gold Wing. With this controller you can activate up to 6 brake lights to flash automatically and then stay on with a single squeeze of your brakes. The soft switching technology does not harm the life of your brake lights, so ride in confidence and be seen.





Saddlebag Tail Light Accents



176024 SOLD EACH Fits GL 1800 models from 2006 onwards.

These simple peel and stick chrome accents divide the clear and red section of your GL 1800 saddlebag tail light. Looks great alone but complete the style with Kuryakyn trunk tail light accents PT#176020. These little beauties also coordinate well with Kuryakyn Trunk and Saddlebag moldings or any of the Kuryakyn chrome accents.

Trunk Tail Light Accents



176020 SOLD IN PAIRS Fits GL 1800 models from 2001 thru 2006.

Simply peel and stick these stylish chrome accents to the bottom edge of your tour trunk brake lights for that perfect sparkle. Looks great alone but complete the style with Kuryakyn Saddlebag tail light accents PT#176018. These accessories also coordinate well with Kuryakyn Trunk and Saddlebag moldings or any of the Kuryakyn chrome accents.

License Area Trim with Lights



176014 SOLD EACH Fits GL 1800 models from 2001 thru 2006.

It just seemed to us that the factory forgot something between your saddlebags - it looks so empty. Our new trim changes all that. It gives the back of your Wing a whole new personality along with added visibility. Brilliant Red LEDs light up while running and go "super bright" when you hit the brake. No cut and splice necessary, just a simple plug-in for wiring.

Rear Fender Trim



122001 SOLD EACH Fits GL 1800 models from 2001 thru 2006.

This handsome trim strip is a natural complement to the Debris Modulator Mud Flap and our trick Lighted Molding. It installs easily on the bottom edge of the rear fender and provides a classy finishing touch.





Turndown Exhaust Extensions



147001 SOLD IN PAIRS Fits GL 1800 models from 2001 thru 2006.

Our sleek Turndown Exhaust Extensions give your GL1800's exhaust a smooth, finished appearance. Beautiful chrome and sturdy steel construction will provide years of trouble free service. They quickly and easily replace the stock exhaust tips, no modification required!

Triple Straight Exhaust Extensions



147000 SOLD IN PAIRS Fits GL 1800 models from 2001 thru 2006

These burly Exhaust Extensions really make a statement. Their size and six outlets elude to the power of the 1800 cc giant. Although the six "outlets" are massive for the appearance of a high performance exhaust system, they are actually sealed off and the exhaust gases are directed downward, out the bottom of the extension. This will keep the visible end of the extension clean and it will aid in keeping soot off saddlebags and trailers. These extensions easily replace the stock muffler tips and include necessary mounting hardware.

Trailer Hitch



128003 SOLD EACH Fits GL 1800 models from 2001 thru 2006.

Our receiver hitch for the GL 1800 is good looking, strong, and very easy to install. This hitch features a 6 point mounting system for superior strength and rigidity. Installation can be performed easily with the bike on its center stand, and requires only a few common hand tools.

Mounts simply clamp around the OEM rear saddlebag guard, providing an easily accessible, sturdy anchor point for the hitch. Loosening the pipes and / or saddlebags is not necessary for hitch installation. When installed, the mounting framework is completely out of sight. Only the hitch and ball assembly and front mounting points are visible. The rear support plate is easily removed for quick and effortless tire changes. We feel there is no stronger, easier to install hitch available from any source, at any price.

Luggage Rack



151000 SOLD EACH Fits GL 1800 models from 2001 thru 2006.

The styling of our luggage rack for the Gold Wing is as fresh as the look of the GL 1800! The billet aluminum construction has a burly look and is extremely strong. Finished in dazzling chrome of course!





KW#	Page#	KW#	Page#	KW#	Page#	KW#	Page#
05063	109	11050	54	11179	68	11330	69
05201	52	11050	59	11180	67	11331	69
05202	52	11051	59	11181	67	11332	69
05203	53	11052	59	11182	67	11368	61
05204	52	11053	58	11184	67	11370	61
05205	52	11054	58	11185	65	11371	62
05206	53	11055	58	11186	65	11372	63
05207	53	11057	59	11187	65	11373	63
05208	52	11058	59	11189	65	11374	62
05209	52	11059	58	11190	66	11375	64
05210	52	11060	58	11191	66	11376	64
05211	52	11061	60	11192	66	11377	64
05212	52	11062	60	11194	66	11378	64
05213	52	11063	60	11195	66	11383	62
05214	52	11064	60	11196	66	11387	62
05215	53	11067	65	11197	66	11388	63
05216	53	11069	65	11199	66	11389	64
05217	52	11072	66	11200	65	11390	64
05504	89	11074	66	11201	65	11391	62
05505	89	11082	65	11202	65	11392	61
10010	25	11084	65	11204	65	11393	61
10019	25	11145	65	11205	67	11394	63
10020	25	11146	65	11206	67	11396	63
10036	25	11147	65	11207	67	11397	63
10040	25	11149	65	11209	67	11398	61
11001	59	11150	66	11210	68	11399	61
11003	59	11151	66	11211	68	11400	62
11005	59	11152	66	11212	68	11401	62
11029	59	11154	66	11214	68	11402	61
11030	59	11155	66	11215	68	11403	61
11031	59	11156	66	11216	68	11404	64
11032	54	11157	66	11217	68	11405	64
11032	59	11159	66	11219	68	11413	62
11033	59	11160	65	11220	67	11414	63
11034	59	11161	65	11221	67	11415	63
11035	58	11162	65	11222	67	11416	63
11036	58	11164	65	11224	67	11436	62
11037	58	11165	67	11267	109	11437	63
11039	59	11166	67	11268	109	11438	63
11040	59	11167	67	11269	108	11440	64
11041	58	11169	67	11322	69	11441	64
11042	58	11170	68	11323	69	11442	64
11043	60	11171	68	11324	69	11443	64
11044	60	11172	68	11325	69	11444	64
11046	60	11174	68	11326	69	11445	64
11047	59	11175	68	11327	69	11500	70
11048	59	11176	68	11328	69	11501	70
11049	59	11177	68	11329	69	11502	70
	- =	1		1			



KW#	Page#	KW#	Page#	KW#	Page#	KW#	Page#
11503	70	12032	32	19033	47	20168	37
11504	70	12033	32	19034	47	20169	37
11505	70	12034	32	19039	47	20172	43
11506	70	12035	32	19040	47	20173	43
11507	70	13084	33	19043	47	20174	43
11508	70	13085	33	19044	47	20175	39
11509	70	13086	33	19047	47	20176	40
11510	70	13088	33	19048	47	20177	39
11511	70	13089	33	19051	47	20178	38
11512	70	13090	33	19053	47	20179	38
11513	70	13091	33	19062	50	20180	34
11514	70	13093	33	19063	50	20181	41
11515	29	13094	33	19065	50	20182	42
11515	70	13096	33	19066	50	20183	42
11600	62	13097	33	19067	50	20184	36
11601	62	13099	33	19074	47	20185	36
12000	32	13171	33	19075	47	20187	42
12001	32	13172	33	19076	47	20188	42
12002	32	13174	33	19077	47	20192	34
12003	32	13175	33	19078	47	21033	51
12004	32	13176	33	19079	47	21034	51
12005	32	13177	33	19080	47	21052	51
12006	32	13179	33	19081	47	25002	126
12007	32	13180	33	19082	47	25003	126
12008	32	13181	33	19083	47	25005	126
12009	32	13182	33	19084	47	25006	126
12010	32	13183	33	19085	47	25007	126
12011	32	13185	33	20008	41	25008	126
12012	32	13186	33	20009	41	25011	124
12013	32	13188	33	20080	41	25012	124
12014	32	13189	33	20081	41	25013	124
12015	32	13190	33	20086	41	25014	124
12016	32	13191	33	20087	41	25015	124
12017	32	13192	33	20120	42	25016	124
12018	32	17008	14	20121	42	25017	124
12019	32	17008	44	20122	42	25018	124
12020	32	17009	14	20123	42	25019	126
12021	32	17009	44	20124	42	25020	126
12022	32	17021	14	20125	42	25047	125
12023	32	17021	44	20126	42	25048	125
12024	32	17022	14	20156	44	28001	121
12025	32	17022	44	20157	44	28001	51
12026	32	19011	48	20158	44	28002	121
12027	32	19018	47	20159	43	28002	51
12028	32	19021	46	20160	43	28003	51
12029	32	19023	46	20161	43	28004	51
12030	32	19029	47	20162	35	28006	121
12031	32	19030	47	20163	35	28006	51
		I		1		1	





KW#	Page#	KW#	Page#	KW#	Page#	KW#	Page#
28008	31	44054	95	62086	29	66027	78
32000	45	47003	17	62145	27	66028	77
32001	45	47004	17	62146	27	66029	83
32002	86	47005	15	62168	31	66030	76
32003	8	47006	15	62169	31	66031	76
32006	8	47008	17	62170	31	66034	80
32010	11	47009	17	62171	30	66035	79
32012	11	48001	15	62172	30	66036	81
32013	10	48002	15	62173	31	66037	81
32014	10	48003	15	62174	31	66038	81
32015	10	48005	15	62175	31	66039	79
32016	10	48065	16	62176	29	66040	82
32017	11	48066	16	62177	29	66041	82
32022	9	48067	16	62178	29	66042	79
32023	8	48069	17	62179	29	66043	79
32024	9	48070	17	62180	29	66044	77
32025	10	48071	17	62181	29	66045	82
32026	9	48072	17	63031	29	66046	77
34001	127	60021	27	63038	27	66047	77
43013	86	60021	28	64024	73	66048	81
43014	86	62041	27	64025	73	66049	81
43015	86	62042	27	64035	73	66050	77
43052	89	62043	27	65062	75	66051	77
43053	89	62044	27	65063	75	66052	79
43054	89	62045	27	65064	75	66053	79
43132	88	62046	27	65065	75	66054	78
43133	88	62047	27	66001	76	66055	78
43134	88	62049	27	66002	76	66056	78
43135	88	62050	27	66003	76	66057	78
43136	88	62051	27	66004	78	66058	78
43137	88	62052	28	66005	78	66059	77
43138	88	62053	28	66006	83	66060	77
43159	87	62054	28	66007	76	66061	77
43160	87	62055	28	66008	76	66062	77
43161	87	62056	28	66009	76	66063	82
43162	87	62057	28	66010	76	66064	82
43163	87	62058	28	66011	79	66065	82
43164	87	62059	28	66012	82	66066	82
43165	87	62060	28	66013	79	66067	82
43166	87	62061	28	66014	79	66068	82
43167	87	62062	28	66017	81	66069	82
43168	87	62063	28	66018	79	66070	82
43169	87	62070	30	66019	81	66071	82
43170	86	62071	30	66020	81	66072	80
43171	86	62072	30	66021	80	66073	80
43176	87	62083	29	66022	80	66074	80
43177	87	62084	29	66025	78	66075	80
44012	95	62085	29	66026	78	66076	81



KW#	Page#	KW#	Page#	KW#	Page#	KW#	Page#
66077	81	75014	116	76029	107	76101	104
66078	83	75015	115	76030	107	76102	102
66079	83	75016	115	76033	106	76103	102
66080	83	75017	115	76037	102	76104	102
66081	78	75023	116	76038	102	76106	102
66082	82	75024	116	76039	102	76109	100
66083	80	75025	116	76040	100	76110	100
66084	80	75031	120	76045	102	76119	48
66085	80	75037	108	76046	100	76120	114
66086	79	75062	115	76047	100	76121	114
66087	81	75063	115	76049	102	76122	114
66088	81	75064	115	76053	99	76123	114
66090	82	75065	115	76055	99	76124	106
67001	75	75066	115	76056	101	76125	106
67002	75	75067	116	76057	101	76126	106
67003	75	75073	46	76058	107	76127	106
67004	75	75214	115	76060	108	76128	106
67005	75	75230	122	76061	107	76129	106
67006	75	75231	122	76065	108	76130	106
67007	75	75232	122	76066	108	76131	106
67008	75	75236	122	76067	106	76132	106
67009	75	75237	122	76073	102	76133	113
67010	75	75238	122	76074	102	76134	113
67056	50	75239	116	76075	102	76135	113
67060	75	76001	104	76076	100	76136	113
67165	86	76002	104	76077	100	76137	113
67166	75	76003	104	76078	100	76138	101
67167	89	76004	104	76079	100	76139	101
74008	122	76005	104	76080	100	76140	101
74009	122	76006	104	76081	100	76141	101
74024	121	76006	106	76082	100	76142	99
74025	121	76007	104	76084	100	76143	99
74026	121	76008	104	76085	112	76144	101
74027	121	76009	104	76086	112	76145	101
74028	121	76010	104	76087	112	76146	101
74029	121	76011	104	76088	111	76147	101
74030	121	76012	104	76089	111	76148	99
74031	121	76013	104	76090	112	76149	99
74032	121	76014	104	76091	110	76150	97
74033	123	76016	104	76092	110	76151	97
74034	123	76017	104	76093	111	76152	97
74044	123	76018	107	76094	111	76153	97
74047	123	76023	107	76095	110	76154	98
75003	115	76024	108	76096	110	76155	98
75004	115	76025	107	76097	110	76156	98
75007	115	76026	107	76098	110	76157	98
75008	115	76027	107	76099	107	76158	101
75009	115	76028	107	76100	107	76159	99





KW#	Page#	KW#	Page#	KW#	Page#	KW#	Page#
76160	99	111708	54	131010	18	143015	89
76161	97	111708	70	131011	18	143016	89
76161	98	111709	55	131012	19	144001	94
76162	103	111710	57	131013	19	144002	93
76163	103	111712	56	131014	19	144003	93
76164	103	111715	56	131015	18	144004	94
76165	103	111717	57	131016	19	144005	95
76166	103	111720	57	131017	18	144006	91
76167	99	111721	56	131018	19	144007	90
76168	99	119001	121	131019	19	144008	90
76169	103	119002	121	131020	18	144009	90
76170	103	119003	105	131021	19	144010	91
76175	102	119004	105	131022	18	144011	93
76176	102	119005	105	131023	19	144012	93
76178	97	119006	49	131024	18	144013	91
76180	100	119007	49	131025	18	144014	91
76183	106	119008	48	131026	18	144015	90
76184	107	119009	48	131105	13	144016	90
76185	107	119010	48	131106	13	144017	91
76189	108	119011	48	131107	12	144018	95
76190	108	120001	24	131109	12	144019	92
76191	107	122000	130	131110	12	144020	92
76192	108	122001	135	131111	12	144021	92
81001	127	123001	24	131112	13	144022	92
81002	127	123002	24	131113	14	144023	92
81003	127	124000	130	131114	14	144024	93
81004	127	124001	130	131115	12	144025	94
81006	127	125002	125	131115	13	144026	91
82000	120	125003	125	131115	14	144027	95
82005	118	125004	125	142000	129	144028	93
82005	119	125005	125	142001	129	144029	92
82006	118	125006	125	142002	129	144030	92
82006	119	125007	125	142003	129	144031	92
83000	44	125009	125	142004	129	144032	96
83000	53	125011	125	143001	85	144033	96
83001	44	125012	125	143002	85	144034	96
83001	53	128000	95	143003	85	144035	96
83002	44	128001	95	143004	85	144036	96
83002	53	128003	136	143005	85	144037	96
83003	44	131001	19	143006	25	144038	133
83003	53	131002	19	143007	85	144039	133
83004	44	131003	18	143008	85	144040	132
83004	53	131004	18	143009	85	144041	132
111704	55	131005	18	143010	85	144042	132
111705	55	131006	18	143011	85	144043	133
111706	54	131007	18	143012	132	144044	132
111707	54	131008	18	143013	133	144045	89
111707	70	131009	18	143014	89	147000	136
		i .		1		1	



KW#	Page#	KW#	Page#	KW#	Page#	KW#	Page#
147001	136	163004	25	176008	105		
150001	116	164001	71	176009	108		
150002	21	164002	71	176010	22		
150003	116	164003	71	176011	22		
150004	22	164004	71	176012	132		
150005	22	164005	71	176013	130		
150006	23	164006	72	176014	135		
150007	21	164007	72	176015	130		
150008	20	164008	72	176018	129		
150009	20	164009	73	176019	134		
150010	20	164010	73	176020	135		
150011	20	164011	73	176021	134		
150012	21	164012	73	176022	134		
150013	22	164013	133	176023	131		
150014	20	164015	133	176024	135		
150015	20	164017	73	176025	134		
150016	20	164017	89	176026	99		
150017	20	164017	95				
150018	21	165001	74				
150019	20	165002	74				
150020	20	165003	75				
150021	20	165004	74				
150022	23	165005	74				
150023	20	165006	74				
150024	130	165007	74				
150025	130	165008	74				
150026	131	165009	74				
150027	131	165010	74				
150028	132	165011	75				
151000	136	165012	75				
151001	134	165013	133				
151002	134	165014	133				
160001	24	166001	84				
160002	24	166002	84				
160003	24	166003	84				
160004	129	166004	84				
161001	25	166005	84				
161002	44	166006	84				
161003	23	166007	84				
161004	23	167000	21				
161005	22	175001	116				
161006	22	176001	108				
161007	22	176002	109				
161008	23	176003	109				
161009	23	176004	109				
163001	31	176005	105				
163002	31	176006	105				
163003	23	176007	105				



ММ	Decimal	Inches	Drill Size	ММ	Decimal	Inches	Drill Size	ММ	Decimal	Inches	Drill Size	MM	Decimal	Inches	Drill Size
0.10	0.0039	*	*	2.20	0.0866	*	*	5.25	0.2067	*	*	9.53	0.3750	3/8	*
0.15	0.0059	*	*	2.25	0.0885	*	*	5.30	0.2086	*	*	*	0.3770	*	V
0.20	0.0079	*	*	*	0.0890	*	43 *	*	0.2090	*	4 *	9.60	0.3780	*	*
0.25	0.0098	*	*	2.30	0.0905	*	*	5.40	0.2126	*	3	9.70	0.3819	*	*
0.30 *	0.0118 0.0135	*	80	2.35	0.0925 0.0935	*	42	5.50	0.2130 0.2165	*	*	9.75 9.80	0.3838 0.3858	*	*
0.35	0.0138	*	*	2.38	0.0937	3/32	*	5.56	0.2187	7/32	*	*	0.3860	*	W
*	0.0145	*	79	2.40	0.0945	*	*	5.60	0.2205	*	*	9.90	0.3898	*	*
0.39	0.0156	1/64	*	*	0.0960	*	41 *	*	0.2210	*	2	9.92	0.3906	25/64	. *
0.40 *	0.0157 0.0160	*	* 78	2.45	0.0964 0.0980	*	* 40	5.70 5.75	0.2244 0.2263	*	*	10.00	0.3937 0.3970	*	X
0.45	0.0100	*	*	2.50	0.0984	*	*	*	0.2280	*	1	*	0.4040	*	Ŷ
*	0.0180	*	77	*	0.0995	*	39	5.80	0.2283	*	*	10.32	0.4062	13/32	
0.50	0.0197	*	*	*	0.1015	*	38	5.90	0.2323	*	*	*	0.4130	*	Z
*	0.0200	*	76	2.60	0.1024	*	*	*	0.2340	*	Α	10.50	0.4134	*	*
* 0.55	0.0210 0.0217	*	75 *	* 2.70	0.1040 0.1063	*	37 *	5.95 6.00	0.2344 0.2362	15/64 *	. * *	10.72 11.00	0.4219 0.4330	27/64 *	! *
*	0.0217	*	74	* *	0.1065	*	36	*	0.2380	*	В	11.11	0.4375	7/16	*
0.60	0.0236	*	*	2.75	0.1082	*	*	6.10	0.2401	*	*	11.50	0.4528	*	*
*	0.0240	*	73	2.78	0.1094	7/64	*	*	0.2420	*	С	11.51	0.4531	29/64	
*	0.0250	*	72 *	*	0.1100	*	35 *	6.20	0.2441	*	*	11.91	0.4687	15/32	2 *
0.65 *	0.0256 0.0260	*	71	2.80 *	0.1102 0.1110	*	34	6.25 6.30	0.2460 0.2480	*	D *	12.00 12.30	0.4724 0.4843	31/64	^ l *
*	0.0280	*	70	*	0.1110	*	33	6.35	0.2500	1/4	Е	12.50	0.4921	*	*
0.70	0.0276	*	*	2.90	0.1141	*	*	6.40	0.2520	*	*	12.70	0.5000	1/2	*
*	0.0292	*	69	*	0.1160	*	32	6.50	0.2559	*	*	13.00	0.5118	*	*
0.75 *	0.0295	*	*	3.00	0.1181	*	*	*	0.2570	*	F *	13.10	0.5156	33/64	
0.79	0.0310 0.0312	1/32	68 *	3.10	0.1200 0.1220	*	31 *	6.60	0.2598 0.2610	*	G	13.49 13.50	0.5312 0.5315	17/32	<u>'</u>
0.80	0.0312	*	*	3.18	0.1250	1/8	*	6.70	0.2638	*	*	13.89	0.5469	35/64	٠ *
*	0.0320	*	67	3.20	0.1260	*	*	6.75	0.2657	17/64	. *	14.00	0.5512	*	*
*	0.0330	*	66	3.25	0.1279	*	*	*	0.2660	*	Н	14.29	0.5625	9/16	*
0.85	0.0335	*	*	*	0.1285	*	30 *	6.80	0.2677	*	*	14.50	0.5709	*	*
0.90	0.0350 0.0354	*	65 *	3.30 3.40	0.1299 0.1338	*	*	6.90 *	0.2716 0.2720	*	î	14.68 15.00	0.5781 0.5906	37/64 *	+ ^ *
*	0.0360	*	64	*	0.1360	*	29	7.00	0.2756	*	*	15.08	0.5937	19/32) *
*	0.0370	*	63	3.50	0.1378	*	*	*	0.2770	*	J	15.48	0.6094	38/64	
0.95	0.0374	*	*	*	0.1405	*	28	7.10	0.2795	*	*	15.50	0.6102	*	*
*	0.0380	*	62	3.57	0.1406	9/64 *	*	* 744	0.2811	*	K *	15.88	0.6250	5/8 *	*
1.00	0.0390 0.0394	*	61 *	3.60 *	0.1417 0.1440	*	27	7.14 7.20	0.2812 0.2835	9/32	*	16.00 16.27	0.6299 0.6406	41/64	 L *
*	0.0400	*	60	3.70	0.1457	*	*	7.25	0.2854	*	*	16.50	0.6496	*	*
*	0.0410	*	59	*	0.1470	*	26	7.30	0.2874	*	*	16.67	0.6562	21/32	<u>*</u>
1.05	0.0413	*	*	3.75	0.1476	*	*	*	0.2900	*	L	17.00	0.6693	*	*
*	0.0420	*	58	*	0.1495	*	25 *	7.40	0.2913	*	*	17.06	0.6719	43/64	
1.10	0.0430 0.0433	*	57 *	3.80	0.1496 0.1520	*	24	7.50	0.2950 0.2953	*	M *	17.46 17.50	0.6875 0.6890	11/16) ^ *
1.15	0.0452	*	*	3.90	0.1535	*	*	7.54	0.2968	19/64	. *	17.86	0.7031	45/64	. *
*	0.0465	*	56	*	0.1540	*	23	7.60	0.2992	*	*	18.00	0.7087	*	*
1.19	0.0469	3/64	*	3.97	0.1562	5/32	*	*	0.3020	*	*	18.26	0.7187	23/32	2 *
1.20	0.0472	*	*	*	0.1570	*	22 *	7.70	0.3031	*	*	18.50	0.7283	*	* 1 *
1.25 1.30	0.0492 0.0512	*	*	4.00 *	0.1575 0.1590	*	21	7.75 7.80	0.3051 0.3071	*	*	18.65 19.00	0.7344 0.7480	47/64 *	+ " *
*	0.0520	*	55	*	0.1610	*	20	7.90	0.3110	*	*	19.05	0.7500	3/4	*
1.35	0.0531	*	*	4.10	0.1614	*	*	7.94	0.3125	5/16	*	19.45	0.7656	49/64	! *
*	0.0550	*	54	4.20	0.1654	*	*	8.00	0.3150	*	*	19.50	0.7677	*	*
1.40	0.0551 0.0570	*	*	* 4.05	0.1660	*	19 *	* 8.10	0.3160	*	0 *	19.84	0.7812	25/32	<u> </u>
1.45 1.50	0.0570	*	*	4.25 4.30	0.1673 0.1693	*	*	8.20	0.3189 0.3228	*	*	20.00 20.24	0.7874 0.7969	51/64	٠ *
*	0.0595	*	53	*	0.1695	*	18	*	0.3230	*	Р	20.50	0.8071	*	*
1.55	0.0610	*	*	4.37	0.1719	11/64		8.25	0.3248	*	*	20.64	0.8125	13/16	3 *
1.59	0.0625	1/16	*	*	0.1730	*	17 *	8.30	0.3268	*	* L *	21.00	0.8268	*	*
1.60 *	0.0629 0.0635	*	52	4.40 *	0.1732 0.1770	*	16	8.33 8.40	0.3281 0.3307	21/64	*	21.03 21.43	0.8281 0.8437	53/64 27/32	
1.65	0.0649	*	*	4.50	0.1770	*	*	*	0.3320	*	Q	21.50	0.8465	*	*
1.70	0.0669	*	*	*	0.1800	*	15	8.50	0.3346	*	*	21.83	0.8594	55/64	. *
*	0.0670	*	51	4.60	0.1811	*	*	8.60	0.3386	*	*	22.00	0.8661	*	*
1.75	0.0689	*	*	*	0.1820	*	14	*	0.3390	*	R *	22.23	0.8750	7/8	*
* 1.80	0.7000 0.0709	*	50 *	4.70 4.75	0.1850 0.1870	*	13 *	8.70 8.73	0.3425 0.3437	11/32		22.50 22.62	0.8858 0.8906	57/64	^ 1 *
1.85	0.0703	*	*	4.76	0.1875	3/16	*	8.75	0.3445	*	*	23.00	0.9055	*	*
*	0.0730	*	49	4.80	0.1890	*	12	8.80	0.3465	*	*	23.20	0.9062	29/32	<u>*</u>
1.90	0.0748	*	*	*	0.1910	*	11	*	0.3480	*	S	23.42	0.9219	59/64	*
*	0.0760	*	48 *	4.90 *	0.1929	*	*	8.90	0.3504	*	*	23.50	0.9252	* 45/40	*
1.95 1.98	0.0767 0.0781	5/64	*	*	0.1935 0.1960	*	10 9	9.00	0.3543 0.3580	*	T	23.81 24.00	0.9375 0.9449	15/16 *) ^ *
*	0.0785	*	47	5.00	0.1960	*	*	9.10	0.3583	*	*	24.00	0.9449	61/64	. *
2.00	0.0787	*	*	*	0.1990	*	8	9.13	0.3594	23/64	. *	24.50	0.9646	*	*
2.05	0.0807	*	*	5.10	0.2008	*	*	9.20	0.3622	*	*	24.61	0.9687	31/32	2 *
*	0.0810	*	46 45	*	0.2010	* 10/6/	7 ı *	9.25	0.3641	*	*	25.00	0.9843	*	* 1 *
2.10	0.0820 0.0827	*	45 *	5.16 *	0.2031 0.2040	13/6 ⁴ *	1 ^ 6	9.30	0.3661 0.3680	Û	*	25.03 25.40	0.9844 1.0000	63/64 1	*
2.15	0.0846	*	*	5.20	0.2047	*	*	9.40	0.3701	*	*	_0.40		•	
*	0.0860	*	44	*	0.2055	*	5	9.50	0.3740	*	*				







Metric Customs are no longer a future market, it's right now!



The "Daytona"

1st place Daytona Road Bike Show / Pro Street Class, February 2006



The story began with a dream...

Scott Britt began building custom bikes in 1981....his first custom paint job was for a customer, Mark Roberts, who later became a part of the custom team....Garry Lane was already onboard and is still doing the engine work and assembly. In 1985, Scott began building V-Max's and stepped up that program in 1987 with a purple, wheel-standing, smoke-burning stretched V-Max, in 1987 built his first FZR1000, the V-Max's evolved even further until Scott and the team starting building Royal Stars in 1996. One of those Royal Stars became the first metric bike in the radical custom class at Daytona....another one the "Speedstar" became the first metric bike in the Top 100....it also became the first metric bike on the cover of any Easy Rider Mag., Dec. '99 VQ, and it also won Peoples' Choice at the Honda Hoot in '99 as well as first in class and many other show wins since then.

Scott Britt is known as the pioneer of metric custom motorcycles, creating the most radical custom metric motorcycles in the U.S. Countless awards have been won at shows, including Daytona's Rats Hole and Boardwalk Bike Show. Scott has had numerous bikes featured in magazines.

"I certainly realize and appreciate that American motorcycles have grown the marketplace to the point that it is now a lifestyle and new generation of enthusiast. The creativity and diversification of today's builders continue to amaze me. I get the creativity for so many versions of custom metrics as I watch so many different builders display their artistry in motorcycles. It has been a long journey listening to negative remarks about building a custom foreign motorcycle to now watching some of the major builders looking at metric powerplants to fuel new ideas."





The "Sturgis"

AMD World Championship Biker Build Off
Sturgis August 2006, 2nd place Metric Class



Contact

24HR Order Desk Toll Free Phone: 800 498 4711 24HR Order Desk Toll Free Fax: 800 498 4712

Email: sales@kustomwerks.com www.kustomwerks.com

General Inquiries Phone: 336 996 8690

General Fax: 336 996 8691



Kustomwerks

Custom Parts for Metric Motorcycles